### **BOBBY COYLE**





DANIEL SIMMONS





**KYLE BARBATO** 

### 2006 Schedule

Sat.	Feb. 25	Alumni	12:00
Fri.	Mar. 3	Lancaster #	3:00
Sat.	Mar. 4	at Dos Pueblos #	11:00
Tue.	Mar. 7	TBA #	3:00
Thu.	Mar. 9	TBA #	3:00
Sat.	Mar. 11	TBA #	TBA
Wed.	Mar. 15	vs. Alemany at UCLA	4:00
Thu.	Mar. 16	Kennedy	3:00
Sat.	Mar. 18	Narbonne ~	11:00
Tue.	Mar. 21	Cleveland *	3:00
Thu.	Mar. 23	at Cleveland *	3:00
Sat.	Mar. 25	Santa Barbara ~	11:00
Mon.	Mar. 27	at Granada Hills *	3:00
Thu.	Mar. 30	Granada Hills *	3:00
Sat.	Apr. 1	San Fernando ~	11:00
Mon.	Apr. 3	Taft *	3:00
Thu.	Apr. 6	at Taft *	3:00
Mon.	Apr. 10	vs. Foothill ^	5:00
Mon.	Apr. 10	vs. Durango ^	8:00

Tue. Wed. Tue. Thu. Sat. Mon. Thu. Tue. Thu. Fri. Tue. Thu.	Apr. 11 Apr. 12 Apr. 18 Apr. 20 Apr. 22 Apr. 24 Apr. 27 May 2 May 4 May 5 May 9 May 11	vs. Bakersfield Centennial ^ TBA ^ at El Camino Real * El Camino Real * (TV KLCS) University ~ Birmingham * at Birmingham * Cleveland * at Granada Hills * Taft * at El Camino Real * Birmingham *	5:00 TBA 3:00 3:00 11:00 3:00 3:00 3:00 3:00 3:0
---	---	--	---

- # Easton Showdown tournament
   Chatsworth tournament
   West Valley League
   Las Vegas Durango tournament. All games at Durango High School

Game times subject to change JV plays at opposite site during league play

### **MIKE MOUSTAKAS**





**MATT DOMINGUEZ** 

### **OLIVER PADRE**




media guide



**OSCAR GUTIERREZ** 


BASEBALL

# **Chatsworth Champions**



### From Left to Right


Front: Kevin Lee, Willie Cabrera, Art Cisneros, Michael Encinas, Brian Kaplun, Shawn Meusborn, Mike Fernandez, Oliver Padre, Oscar Gutierrez. Middle: Mitul Patel, Thomas Cassidy, Jordan Sisson, Chris Fredericks, Bryan Petersen, Ross Liddell, Zach Oasheim, Nimish Patel, Evan Jachno, Assistant Coach Ron Martinez. Back: Trainer Mike Nash, Assistant Coach P.C. Shaw, Assistant Coach Fred Pudrith, Assistant Coach Mike Encinas, Justin Cassel, Brett Munster, Keith Renno, Jared Kops, Jason Dominguez, Assistant Coach Stuart Sellz, Assistant Coach Charlie Hatfield, Head Coach Tom Meusborn.



### From Left to Right

Front: Carlos Najar, Tim Nowak, Willie Cabrera, Adrian Pereyra, Shawn Meusborn, Mike Fernandez, Andrew Baslow, Oscar Gutierrez, Jonathan O'Leary. Middle: Mike Moustakas, Mitul Patel, Zach Oasheim, Jake Norton, Oliver Padre, Bryan Petersen, Matt Dominguez, Thomas Cassidy, Josh Ravin. Back: Assistant Coach P.C. Shaw, Assistant Coach Fred Pudrith, Trainer Mike Nash, Chris Imel, Jason Dominguez, J.C. Barker, Assistant Coach Stuart Sellz, Assistant Coach Charlie Hatfield, Head Coach Tom Meusborn

# Go Chatsworth!



To a Winning Season from

The Lads of Lakeside

# Quick Facts chatsworth

### Chatsworth Baseball 2006 Quick Facts

### **General Information**

**Location:** 10027 Lurline Ave., Chatsworth, CA 91311

Nickname: Chancellors

**Colors:** Navy, Orange and White

**Affiliation:** CIF Los Angeles City Section

**League:** West Valley

**Home Field:** Chatsworth Ballpark (on campus)

Founded: 1963

Principal: Jeff Davis

Athletic Director: Mike Immken

### **Baseball Coaches and Staff**

**Head Coach:** Tom Meusborn (Long Beach State)

**Assistant Coach:** Fred Pudrith (Cal State Northridge)

**Assistant Coach:** John Toven (Cal State Hayward)

**Assistant Coach:** Charlie Hatfield (Oklahoma)

**Head JV Coach:** Stuart Sellz (Cal State Northridge)

Baseball Assistants: Mary Garcia, Liz Ramos, Debbie Rizzotti

Public Address Announcer: Gary Rennpferd

Nurse: Faith Ichida

Plant Manager: Chris Gunn

**Baseball Office Phone:** (818) 341-6211, Ext. 216

You can find more Chancellor baseball on our website at: www.chatsworthhs.org

(click on athletics then click on baseball)

Table of Contents
Coaches & StaffTom Meusborn2Varsity Assistant Coaches3JV Coaches4
Varsity           Team         .5           Outlook         6-7           Player Profiles         8-14
<b>Junior Varsity</b> Team
Players
Stat Tracker Info
Review
1980-2005 Overall Record
<b>City Titles</b> 1983, 1990, 1999, 2001
2006 Sponsors
Friends of the Chancellors
Year Review     2005, 2004, 2003     27       2002, 2001, 2000     28       1999, 1998, 1997     29       1996, 1995, 1994     30       1993, 1992, 1991     31       1990     32
Winning Streak
State-Record 54 in a Row
State-Record 54 in a Row         33           2005 Stats
State-Record 54 in a Row         33           2005 Stats
State-Record 54 in a Row         33           2005 Stats

### **Head Coach**



### **#15 TOM MEUSBORN**

n his 17th season with the Chancellors... Has a career record of 402-84-3... Chancellors have won two national titles, five City Section and 13 WVL titles under his guidance... Has coached Chatsworth to nine City title games... Besides being selected national champions by three publications each in 2003 and 2004, his teams have been nationally ranked by different publications in 1990, 1998-05. Honors include national coach of the year by USA Today in 2003 and by National High School Coaches Assn. in 2004, California Coaches Assn. coach of the year in 2002, Cal-Hi Sports coach of the year in 2001, National High School Baseball Coaches Assn. Region 8 coach of the year in 2000, Los Angeles Times coach of the year in 2000, 2001, and 2004, Los Angeles City coach of the year in 1990 and "Pinnacle of Success" coach of the year in 1990...

Was a physical education instructor and baseball coach at Grant High in Van Nuys before coming to Chatsworth... Graduated from Long Beach State... Resides in Granada Hills with his wife Mary, son Shawn and daughter Kellie... Shawn is 15 years old and attends Chatsworth High School, where he plays baseball. Kellie is 11 years old and plays basketball and dances.

Tom Meusborn's Year-by-Year Record						
Year	Overall	League	Place			
1990	24-5-1	12-4-1	2nd			
1991	18-7-1	13-3-1	1st			
1992	17-11	11-6	1st			
1993	22-8	12-5	2nd			
1994	28-5	16-1	1st			
1995	17-10	11-6	1st			
1996	22-7	11-6	1st			
1997	20-9	13-4	1st			
1998	29-4	15-2	1st			
1999	27-3	16-1	1st			
2000	25-2-1	15-0	1st			
2001	31-2	13-2	1st			
2002	25-6	8-5	3rd			
2003	33-1	15-0	1st			
2004	35-0	15-0	1st			
2005	29-4	13-2	1st			
Totals	402-84-3	209-47-2				





# Varsity Assistant Coaches

### **#21 FRED PUDRITH**



In his fifth season with the Chancellors... Was head coach at Monroe High in North Hills from 1997 to 2001... Also coached at Valley College and Crespi High... Works with Chancellor infielders, is primarily responsible for setting up defensive alignments during games and coaches first base... Is the head coach of the Chatsworth American Legion "A" baseball team in the summer... Played baseball at Van Nuys High... Has a B.S. from Cal State Northridge... Resides in Studio City.





### **#8 JOHN TOVEN**




In his first season with the Chancellors... Was an assistant at Kennedy High in 2004-05... Played baseball at Kennedy High... Played at Los Angeles Mission College... Played at Cal State Hayward, where he set school season records with 21 doubles and 59 runs that still stand... Played professionally in the independent Northern League and was the 1999 All-Star game starting second baseman while with the Sioux City Explorers... Played in the minor league system of the Houston Astros from 2001 to 2003... Resides in Canoga Park.






### **#12 CHARLIE HATFIELD**




In his 13th season with the Chancellors... Was head coach of the frosh-soph team for 12 years... Has been an integral part of the American Legion baseball program for many seasons, serving as Area 6 commissioner... Coached a Sylmar legion team to a World Series title... Graduated from Oklahoma... Resides in Northridge.





# Jr. Varsity Coaches



### **#24 STUART SELLZ**

n his third season as head JV coach and sixth season with the Chancellors, the first three as an assistant on the frosh/soph and JV teams... Played at Chatsworth High and at Moorpark College... Has coached the Chatsworth American Legion "B" team the last four summers... Is an instructor at Lawrence Middle School... Has B.S. in kinesiology from Cal State Northridge... Has a Master's degree in Cross Cultural Education... Resides in Chatsworth with his wife Jennifer.



### **#29 CHRIS FREDERICKS**



In his second season as an assistant coach... Was an outfielder on the Chatsworth 2003 national championship team... Resides in Reseda.

### **#14 BRETT MUNSON**



In his first season as an assistant coach... Was an outfielder on the Chatsworth 1999 City championship team... Attended Cal State Stanislaus... Resides in Chatsworth.


### **#1 TIM NOWAK**



In his first season as an assistant coach... Was an outfielder on the Chatsworth 2003 national championship team... Resides in Chatsworth.







### From Left to Right

Front: Kasey Toven, Nick Dillon, Oliver Padre, Nick Devian, Matt Moreno, Oscar Gutierrez. Middle: Matt Dominguez, Jonathan O'Leary, Jeff Redmond, Mike Moustakas, Bobby Coyle, James Wharton, Phil McManama, Carlos Escobar. **Back:** Assistant Coach Charlie Hatfield, Assistant Coach Fred Pudrith, Trent Jones, Kyle Barbato, Andy Weissberg, Josh Ravin, Daniel Simmons, Assistant Coach John Toven, Head Coach Tom Meusborn.

NO	NAME	DOCITION	TII/DTC	LIT	\A/T	CDADE
NO.	NAME	POSITION	TH/BTS	HT	WT	GRADE
1	Kasey Toven	SS-2B	R/B	5-7	130	FR.
2	Nick Devian	OF	R/R	5-8	160	JR.
3 5	Matt Dominguez	3B-SS	R/R	6-2	185	JR.
5	Carlos Escobar	С	R/R	6-2	185	FR.
6 7	Andy Weissberg	UTIL	R/R	6-2	180	FR.
7	Bobby Coyle	OF-P	L/L	6-1	170	JR.
9	Jeff Redmond	OF	R/R	5-11	150	SR.
10	Kyle Barbato	С	R/L	6-2	160	SR.
11	Mike Moustakas	SS-P	R/L	6-0	175	JR.
13	Oliver Padre	OF	R/R	5-11	200	SR.
14	Oscar Gutierrez	2B	R/R	5-7	150	SR.
17	Jonathan O'Leary	Р	R/R	5-10	160	SR.
18	James Wharton	1B	R/R	6-0	195	SO.
19	Matt Moreno	3B	R/R	5-9	180	SO.
22	Daniel Simmons	Р	R/R	6-5	220	SR.
23	Nick Dillon	OF	R/R	5-9	160	SR.
25	Trent Jones	Р	R/R	6-3	180	JR.
27	Phil McManama	OF	R/R	5-11	165	JR.
29	Josh Ravin	Р	R/R	6-4	195	SR.
Coache	es					
15	Tom Meusborn	Head Coach	Long	Beach St	ate	
8	John Toven	Asst. Coach		State Hayw		
12	Charlie Hatfield	Asst. Coach		Oklahoma		
21	Fred Pudrith	Asst. Coach		tate Northr	ridge	



# Chancellors

Three appearances in the CIF Los Angeles City Section title game at Dodger Stadium would be a great accomplishment for any baseball program, but to do it three consecutive years, as Chatsworth did from 2003 to 2005, is an unmatched achievement. Now the Chancellors aim to make it four in a row and six in eight years.

The 2003 and 2004 national champions open another season with high expectations, buoyed by a fine 29-4 record in 2005 — which was supposed to be a rebuilding year — and the school's 24th West Valley League championship. But as they say about top programs, at Chatsworth they don't rebuild, they reload.

Here's how the Chancellors shape up in their guest for another trip to Chavez Ravine.


### **PITCHERS**

Senior right-hander Josh Ravin, who had an impressive summer in the showcase circuit, heads a staff that again must find a replacement for its top winner from the previous season.

In eight starts in 2005, Ravin had a 4-2 record and a 2.50 earned-run average and opponents batted only .218 against him, best on the staff among pitchers with 30 innings or more of work.

Senior right-hander Daniel Simmons, who had a 6-3 record and a 2.09 ERA on the junior varsity in 2005,

should be in the mix for the No. 2 starting spot. Simmons (6 feet 5) and Ravin (6 feet 4) could be the two tallest starters on



Josh Ravin

the same team in the Southland.

Also expected to contribute on the mound are junior right-hander Mike Moustakas (2-1, 2.77, team-high 17 appearances), the starting shortstop; junior right-hander Trent Jones (8-0, 1.19 on JV); senior right-hander Jonathan O'Leary (1-0, 0.44); junior left-hander Bobby Coyle (3-0, 4.57), a starting outfielder; and junior righthander Matt Dominguez, the starting third baseman.

### **CATCHERS**

For the third consecutive season, the Chancellors have a new catcher, with senior Kyle Barbato and freshman Carlos Escobar vying for the starting job.

**Kyle Barbato** 



Barbato, a left-handed hitter, had limited playing time last season at first base. Escobar, a righthanded hitter, displayed a strong arm during the fallwinter season.

### **INFIELDERS**

Experience and continuity always are key ingredients on a baseball team, and the Chancellors have both


of those ingredients with three of their infielders: senior second baseman Oscar Gutierrez, shortstop Moustakas and third baseman Dominguez.

The left-handed-hitting Moustakas, the state sophomore player of the year in 2005 after batting .482 with a team-

record 12 home runs, returns for his third season at shortstop. He made only one error last year.

For the third year in a row, the hot corner is in the care of Dominguez, who is coming off a 10-homer season to give him 18 all-time and a tie for second place on the school list.


Mike Moustakas





Oscar Gutierrez





At second base, the Chancellors have the sure-handed Gutierrez, who contributed last season on a part-time basis but who developed into a serious offensive threat over the fall-winter season, batting over .400.

Hard-hitting sophomore first baseman James Wharton is making the jump from the frosh-soph team after a solid fall-winter season. Freshman Andy Weissberg, who also plays outfield, shared playing time with Wharton during the fall-winter season.

Sophomore Matt Moreno, who led the JV in batting last season as a shortstop, moves to third base and freshman Kasey Toven brings switch-hitting skills and a slick glove to the middle of the infield.

### **OUTFIELDERS**

Senior left fielder Oliver Padre is looking to put up big numbers in the middle of the lineup, junior center fielder

Nick Devian provides speed and a consistent bat and junior right fielder Coyle gives the Chancellors a dependable hitter from the left side of the plate.

Adding depth to the outfield are junior Phil McManama, who can play the corner spots, and seniors Jeff Redmond and Nick Dillon. All have been promoted from the JV, where they were among the top hitters. Weissberg joins the group.

**Bobby Coyle** 



### **OUTLOOK**

With few seniors on the squad, Coach Tom Meusborn is looking to the excellent core Oliver Padre


of underclassmen to carry a good portion of the load

"A big key for us is our ability to throw strikes," Meusborn said. "We have four returning pitchers and two pitchers moving up from junior varsity. Our pitchers need to put us in a position to win games. We have the quality pitchers to get the job done."



The infield is as solid as any ever put on the field by the Chancellors, and Meusborn was pleased with the way the unit played during the fallwinter season.

**Nick Devian** 



"Our strength over the years is our defense," he said. "The guys have worked hard in the fall to improve their skills. I like our defense make-up."

On offense, the Chancellors have bulked up through an intensive weight training and conditioning program and it has shown on the field.

"I am excited about our offense," Meusborn said. "The players have worked extremely hard in the weight

room. We have gotten bigger, faster, and stronger. We have power from both sides of the plate. I feel our offense will be ready for the challenges of a strong schedule. We understand what our offense needs to do to be successful."





### **#10 KYLE BARBATO**

Catcher / 6-2, 160 / Bats: Left / Throws: Right / Senior



Coach's comments: Kyle committed himself in the summer to becoming faster, stronger and more athletic. His dedication has put him in a position to be an impact player. Kyle's catching skills have improved as well as his ability to drive the ball. 2005: Had limited playing time... Was a scholar-athlete. 2004: Played JV... Batted .250. 2003: Played JV... Was a scholar-athlete. **Personal:** Born Jan. 20, 1988... son of Christina and Christopher Barbato. Hobbies: Surfing, playing guitar. Favorite band or singer: Rise Against. Favorite quote: "Heroes are remembered, but legends never die." Favorite player: Eric Gagne. Greatest athletic achievement: Making the Chatsworth baseball team. Youth baseball: West Valley Little League, Mid-Valley Pony, Encino Little League, VCAA.





### **#7 BOBBY COYLE**

Outfielder / 6-1, 170 / Bats: Left / Throws: Left / Junior



Coach's comments: Bobby has a strong arm and good speed. He will be a key part in the middle of our lineup. Bobby works extremely hard every day to become a better player. He has the ability to make big plays. 2005: Batted .325 with 20 RBIs... Had a 3-0 record... Second-team All-WVL. 2004: Played JV... Led team with .508 batting average, 33 hits, 43 total bases and .662 slugging percentage... Had 18 RBIs... Was 5-2 with 1.56 ERA... All-WVL. Personal: Born March 6, 1989... son of Cheree and Bob Coyle. Hobbies: Surfing, weightlifting. Favorite band or singer: Beach Boys. Favorite quote: "Chicks dig the long ball." Favorite player: Jim Edmonds. Greatest athletic achievement: Hitting two home runs in a game. Youth baseball: Sunrise Little League, Westhills Baseball.





### **#2 NICK DEVIAN**

Outfielder / 5-8, 160 / Bats: Right / Throws: Right / Junior



Coach's comments: Nick is a very intense competitor. We will rely on his skills to make big plays in the outfield. He has power from alley to alley. Nick will provide leadership in the outfield. 2005: Had limited playing time. 2004: Played JV. Personal: Born July 28, 1989... son of Jackie and Vahe Devian. Hobbies: Going to the beach, playing laser tag. Favorite band or singer: The Game. Favorite quote: "You can't tiptoe in the lion's den." Favorite player: Andruw Jones. Greatest athletic achievement: Driving in the go-ahead run in an All-Star game. Youth baseball: Northridge Little League.







### **#23 NICK DILLON**

### Outfielder / 5-9, 160 / Bats: Right / Throws: Right / Senior



Coach's comments: Nick will compete for innings in the outfield and at DH. We like his work ethic and passion for the game. Nick has the ability to make solid contact on a consistent basis. He continues to improve every day. 2005: Played JV... Batted .299 and had 29 hits. 2004: Played JV. Personal: Born Sept. 29, 1988... son of Denise and Chandre Dillon. Hobbies: Video games, working out. Favorite band or singer: Story of the Year. Favorite quote: "Say hello to my little friend." Favorite player: Derek Jeter. Greatest athletic achievement: Making the Chatsworth baseball team. Youth baseball: Chatsworth Junior Baseball League.





### **#3 MATT DOMINGUEZ**

### Third Baseman / 6-2, 185 / Bats: Right / Throws: Right / Junior



Coach's comments: Matt has worked hard on his strength and conditioning. He has tremendous power and bat speed. Matt is one of the top players in the country. We look for him to provide experience and leadership. 2005: Second on the team in batting at .416, home runs with 10 and RBIs with 49... All-American... First-team All-State, All-City and All-WVL... Selected to play on the USA youth national team. 2004: Had a team-record 65 RBIs, a state record for a freshman... Was second on the team in home runs with eight and in hits with 53, and third in batting at .461... Rookie of the year in the U.S. by National High School Baseball Coaches Assn.... Freshman of the year in California by Cal-Hi

Sports... Second-team All-State... First-team All-City and All-WVL. Personal: Born August 28, 1989... son of Cindy and Fernando Dominguez. Hobbies: Playing cards, working out. Favorite band or singer: Sublime. Favorite quote: "Shake it up." Favorite player: Jose Reyes. Greatest athletic achievement: Being selected for the USA youth national team. Youth baseball: Mid-Valley Pony and North Valley Youth Baseball.



### **#5 CARLOS ESCOBAR**

### Catcher / 6-2, 185 / Bats: Right / Throws: Right / Freshman



Coach's comments: Carlos gives us two quality catchers. He has a strong arm and does a nice job receiving and blocking. Carlos will be an outstanding player as he continues to develop. Personal: Born Dec. 31, 1990... son of Lily and Carlos Escobar. **Hobbies:** Hanging out with friends. **Favorite band or singer:** The Game. Favorite quote: "Leave it on the field." Favorite player: Alex Rodriguez. Greatest athletic achievement: Being selected most valuable player in a youth tournament. Youth baseball: Northridge Little League, North Valley Youth Baseball.







### **#14 OSCAR GUTIERREZ**

### Second Baseman / 5-7, 150 / Bats: Right / Throws: Right / Senior



Coach's comments: Oscar is one of the hardest-working players on the team. He had an outstanding fall. Oscar has gotten a lot stronger and it shows with his ability to hit with power from alley to alley. He is a player coaches love to have on their team. 2005: Had 44 assists, second most on the team, and a .949 fielding percentage. 2004: Had limited playing time on varsity... Batted .396 with 16 RBIs on JV... Was JV All-WVL. 2003: Batted .330 on JV team... Fourth on team with 30 hits... First-team JV All-WVL... Personal: Born Oct. 29, 1988... Son of Maria and Jose Gutierrez. Hobbies: Cars, baseball cards. Favorite band or singer: System of a Down. Favorite quote: "Always give your best effort." Favorite player: Carlos Beltran. Greatest athletic achievement: Making the Chatsworth varsity team. Youth baseball: Westhills Baseball.





### **#25 TRENT JONES**

### Pitcher / 6-3, 180 / Bats: Right / Throws: Right / Junior




Coach's comments: Trent had a solid fall. He can start games or come out of the bullpen. He has a good fastball and a tight curveball. We look for him to pitch a lot of innings. 2005: Played JV... Had a team-best 8-0 record and a 1.19 earned-run average... All-WVL. 2004: Played JV. Personal: Born Jan. 18, 1989... son of Randi Johnson and Charles Jones. Hobbies: Snowboarding, biking. Favorite band or singer: System of a Down. Favorite quote: "Get it done." Favorite player: Randy Johnson. Greatest athletic achievement: Had 20-0 record on youth team. Youth baseball: Chatsworth Junior Baseball League.





### **#27 PHIL McMANAMA**

### Outfielder / 5-11, 165 / Bats: Right / Throws: Right / Junior



Coach's comments: Philip will add depth to a solid outfield. He has good power and a strong arm. He can play all three outfield positions. Philip plays hard every day. 2005: Played JV... Batted .360... All-WVL. 2004: Played JV. Personal: Born March 29, 1988... son of Ana and Phil McManama. Hobbies: Skateboarding. Favorite quote: "I am a golden god." Favorite player: Ken Griffey Jr. Greatest athletic achievement: Making the Chatsworth baseball team. Youth baseball: Chatsworth Junior Baseball League.








### **#19 MATT MORENO**

### Third Baseman / 5-9, 180 / Bats: Right / Throws: Right / Sophomore



Coach's comments: Matt is doing a fine job making the transition from shortstop to third base. He will add depth to a talented infield. Matt has the ability to hit with power to all fields. 2005: Led JV with .403 batting average and 25 hits... All-WVL. Personal: Aug. 30, 1990... son of Mary Ellen and Gilbert Moreno. Hobbies: Playing baseball, being with friends. Favorite band or singer: Eminem. Favorite quote: "In order to achieve excellence, you have to chase perfection." Favorite player: Albert Pujols. Greatest athletic achievement: Hitting a home run in an All-Star game. Youth baseball: Northridge Little League, Chatsworth Junior Baseball League.





### **#11 MIKE MOUSTAKAS**

### Shortstop / 6-0, 175 / Bats: Left / Throws: Right / Junior



Coach's comments: Mike is a very talented player. His ability to drive the ball to all fields makes him one of the top players in the country. Mike is a very intense and aggressive player. We will rely on his leadership and passion to win. 2005: Led the team in batting at .482, home runs with a school-record 12, RBIs with 51 and total bases with a school-record 112... Set a school season record with 1.000 slugging percentage... Had a 2-1 record and 2.77 ERA...

Sophomore of the year in California by Cal-Hi Sports... All-American... First-team All-State and All-City... Co-player of the year in WVL. 2004: Had a .321 batting average with nine doubles... Was 2-0 with a 0.00 ERA in two appearances... Second-team All-WVL... Was a scholar-athlete. Personal: Born Sept. 11, 1988... son of Connie and Mike Moustakas. Hobbies: Playing football, playing guitar. Favorite band or singer: Senses Fail. Favorite quote: "It's not worth winning if you can't win big." Favorite player: Chipper Jones. Greatest athletic achievement: Winning a national championship at Chatsworth in 2004. Youth baseball: Club teams.





### **#17 JONATHAN O'LEARY**

### Pitcher / 5-10, 160 / Bats: Right / Throws: Right / Senior



Coach's comments: Jonathan brings experience and knowledge. He knows how to get hitters out. He can throw three pitches for strikes. Jonathan fields his position extremely well. 2005: Had a 0.44 earned-run average and a 1-0 record... Struck out 16 and gave up only three walks in 16 innings... Was a scholar-athlete. 2004: Led JV with 8-2 record in 10 appearances... Had 2.29 ERA... All-WVL... Was a scholar-athlete. 2003: Played JV... Was 2-0 with a 3.03 ERA... Was a scholar-athlete. **Personal:** Born April 27, 1988... son of Janice and Frank O'Leary. Hobbies: Skateboarding, wakeboarding. Favorite band or singer: Fall Out Boy. Favorite quote: "Go hard or go home." Favorite player: Josh Beckett. Greatest athletic achievement: Chatsworth's national championship in 2004. Youth baseball: Sunrise Little League, Westhills Baseball.





### **#13 OLIVER PADRE**

### Outfielder / 5-11, 200 / Bats: Right / Throws: Right / Senior



Coach's comments: Oliver had an impressive fall. We look for him to hit in the middle of the lineup. Oliver plays hard every day. We will rely on his energy and leadership. 2005: Batted .294 with five home runs and 28 RBIs... Was a scholarathlete. 2004: Was fourth on the team in batting at .420... Had four home runs and 17 RBIs... Second-team All-WVL. 2003: Led JV with .511 batting average, 46 hits and 32 RBIs... WVL JV player of the year ... Was a scholar-athlete. Personal: Born April 4, 1988... son of Susana and Ronuelo Padre. Hobbies: Movies, music. Favorite band or singer: Jack Johnson. Favorite quote: "Dude, seriously... believe, dream and make it happen." Favorite player: Johnny Damon. Greatest athletic achievement: Chatsworth's 2004 national championship team. Youth baseball: North Valley Youth Baseball, Northridge Little League.




### **#29 JOSH RAVIN**

### Pitcher / 6-4, 195 / Bats: Right / Throws: Right / Senior



**Coach's comments:** Josh is coming off an outstanding summer and fall season. We look for him to be one of our top pitchers. Josh is a very talented athlete and has the potential to control a game by himself. 2005: Had a 4-2 record and 2.50 ERA... Started eight games, second most on the team. 2004: Did not see action on varsity... Was 1-0 on JV. 2003: Had 2-0 record on JV with 3.00 ERA. Personal: Born Jan. 21, 1988... son of Lana and Virgil Ravin. Hobbies: Bodyboarding and longboarding Favorite band or singer: Strung Out. Favorite quote: "Life rolls on." Favorite player: Roger Clemens. Greatest athletic achievement: Played on youth championship team at Cooperstown, N.Y. Youth baseball: Mid-Valley Pony, North Valley Youth Baseball.



### **#9 JEFF REDMOND**

### Outfielder / 5-11, 150 / Bats: Right / Throws: Right / Senior



Coach's comments: Jeff will compete for innings in the outfield. His good speed gives flexibility to our lineup. We look for Jeff to play a key role in our team's success. 2005: Played JV... Batted .327 with 18 hits. Personal: Born July 17, 1987... son of Dawn and Wayne Redmond. Hobbies: Snowboarding, mountain biking. Favorite band or singer: The Strokes. Favorite quote: "Pain is only weakness leaving the body." Favorite player: Darin Erstad. Greatest athletic achievement: Had a game-winning bunt. Youth baseball: Sunrise Little League, Westhills Baseball.







### **#22 DANIEL SIMMONS**

Pitcher / 6-5, 220 / Bats: Right / Throws: Right / Senior



Coach's comments: Daniel worked last fall to develop in every aspect of pitching. He has a live fastball with a good curveball and changeup. We look for him to compete for a starting spot in the rotation. 2005: Played JV... Had a 6-3 record with a 2.09 earned-run average and 55 strikeouts in 50-2/3 innings... All-WVL selection... Was a scholar-athlete. 2004: Played JV. Personal: Born Sept. 15, 1987... son of Joyce and Dale Simmons. Hobbies: Playing saxophone, surfing. Favorite band or singer: Phil Collins. Favorite quote: "Pleasure in the job puts perfection in the work." Favorite player: Roger Clemens. Greatest athletic achievement: Throwing a perfect game. Youth baseball: Encino Little League, Westhills Baseball.






### **#1 KASEY TOVEN**

Shortstop / 5-7, 130 / Bats: Both / Throws: Right / Freshman



Coach's comments: Kasey can play many different roles. He is a switch-hitter with speed. Kasey is a slick-fielding shortstop who can also play second base. We look for him to contribute right away. Personal: Born May 4, 1991... son of Sonia and Greg Toven. Hobbies: Music. Favorite band or singer: Dr. Dre and Tupac. Favorite quote: "If you believe, you can achieve." Favorite player: Maury Wills. Greatest athletic achievement: Playing in an All-Star team. Youth baseball: Granada Hills Little League, North Valley Youth Baseball.





### **#6 ANDY WEISSBERG**

Utility / 6-2, 180 / Bats: Right / Throws: Right / Freshman



**Coach's comments:** Andy is a very athletic player. He has good power and speed. We look for him to play first base and outfield. **Personal:** Born Sept. 25, 1990... son of Jodi and David Weissberg. **Hobbies:** Baseball, guitar, and music. **Favorite band or singer:** Guns N Roses. **Favorite quote:** "Get it done." **Favorite player:** Derek Jeter. **Greatest athletic achievement:** Hitting 28 home runs in a Little League season. **Youth baseball:** Tujunga Little League.





### **#18 JAMES WHARTON**

First Baseman / 6-0, 195 / Bats: Right / Throws: Right / Sophomore



Coach's comments: James had an outstanding fall. He will continue to grow and develop as he plays. James has a compact, powerful swing. We look for him to make an impact right away. 2005: Played frosh-soph... Batted .400... Was a scholar-athlete. Personal: Born Sept. 22, 1989... son of Fiona and Patrick Wharton. Hobbies: Playing baseball. Favorite band or singer: Tupac. Favorite quote: "You play ball like a girl." Favorite player: Albert Pujols. Greatest athletic achievement: Playing on back-to-back AAU national champions. Youth baseball: Club teams.






### A Tradition of Excellence

- (2) National Titles 2003, 2004
- (6) L.A. City Titles 1983, 1990, 1999, 2001, 2003, 2004
- (24) West Valley League Titles 1969, 1972, 1981, 1982, 1983, 1984, 1985, 1986, 1987, 1988, 1989, 1991, 1992, 1994, 1995, 1996, 1997, 1998, 1999, 2000, 2001, 2003, 2004. 2005
- 234-22 Record Since 1998
- (3) 30-Victory Seasons
- (4) Undefeated League Seasons
- (12) Appearances in L.A. City Title Game
- State-Record 54-Game Winning Streak
- (9) L.A. City Players of the Year

# Jr. Varsity roster



### From Left to Right

Front: Michael Renner, Ryan Merrill, Noah Hershewe, Jorge Chairez, Andrew Klausmeier, Steven Neale. Middle: Jerry Lobert, Freddie Ramirez, Luis Ramirez, Ryan Cooperstone, David Whetstone, Shawn Meusborn, Mike Hasenfus, Trevor Takeyama, Thomas Cottrell. Back: Head Coach Stuart Sellz, Assistant Coach Tim Nowak, Patrick O'Connell, Richard Palacios, Cameron Milstein, Jon Shields, Troy Cassidy, Assistant Coach Chris Fredericks, Assistant Coach Brett Munson.


NO. 2 3 4 10 11 16 21 23 31 32 33 36 37 38 39	NAME Mike Hasenfus Ryan Cooperstone Luis Ramirez Patrick O'Connell Richard Palacios David Whetstone Jon Shields Ryan Merrill Shawn Meusborn Noah Hershewe Thomas Cottrell Cameron Milstein Jorge Chairez Trevor Takeyama Freddie Ramirez	POSITION  OF  UTIL  OF  C  3B-SS  OF  C-2B  2B  P  OF  P  OF  P  OF	TH/BTS L/L R/R R/R R/R R/R R/R L/L R/R R/R L/L R/R R/R	HT 5-7 5-8 5-8 6-0 5-11 5-9 5-10 5-7 5-8 5-6 5-6 5-8 5-9 5-7 5-9	WT 145 135 150 150 160 165 165 160 115 110 130 125 150 125	GRADE SO. FR. SO. SO. JR. JR. JR. FR. FR. SO. SO. FR.
42 44 46	Jerry Lobert Troy Cassidy Andrew Klausmeier	P P 3B-OF	L/L L/R R/R	5-10 6-2 5-6	165 170 125	FR. JR. FR.
48 Coac	Steven Neale	Р	L/L	5-8	120	FR.
24 1 14 29	Stuart Sellz Tim Nowak Brett Munson Chris Fredericks	Head Coach Assistant Coach Assistant Coach Assistant Coach	Cal State Northridge Cal State Stanislaus			

# Jr. Varsity players



44 Troy Cassidy

Born: May 21, 1989 Parents: Kathy & Tom Cassidy Favorite player: Francisco Rodriguez Hobbies: Writing lyrics, football



Born: May 26, 1990 Parents: Sandra Ortega & Jorge Chairez Favorite player: Alex Rodriguez Hobbies: Baseball



3 Ryan Cooperstone

Born: Oct. 5, 1990 Parents: Ann & Glenn Cooperstone Favorite player: Derek Jeter Hobbies: Being with friends



33 Thomas Cottrell

Born: March 27, 1990 Parents: Kathy & Joe Cottrell Favorite player: Eric Gagne Hobbies: Football



2 Mike Hasenfus

Born: Feb. 27, 1989 Parents: Laurie & John Hasenfus Favorite player: Luis Gonzalez Hobbies: Surfing



32 Noah Hershewe

Born: Dec. 12, 1990 Parents: Marilyn & Dennis Hershewe Favorite player: Derek Jeter Hobbies: Swimming, video games



46 Andrew Klausmeier

Born: May 29, 1991 Parents: Yvonne & Dave Klausmeier Favorite player: Joe DiMaggio Hobbies: Going to the beach



42 Jerry Lobert

Born: Dec. 2, 1990 Parents: Carey & Keith Lobert Favorite player: Dontrelle Willis Hobbies: Football, hockey



23 Ryan Merrill

Born: Oct. 11, 1989 Parents: Bridget & Mickey Merrill Favorite player: Jason Kendall **Hobbies:** Collecting baseball cards



31 Shawn Meusborn

**Born:** April 2, 1991 Parents: Mary & Tom Meusborn Favorite player: Derek Jeter Hobbies: Skimboarding, sports.


Stuart Sellz returns for his third season as coach of the JV team after guiding the Chancellors to a 21-4 overall record and 13-2 in West Valley League play. Sellz will be assisted by Chris Fredericks, Brett Munson and Tim Nowak. All coaches are former Chancellor players.

# Jr. Varsity players



36 Cameron Milstein

Born: Dec. 29, 1989 Parents: Ruby Gonzalez & Harvey Milstein Favorite player: Barry Bonds



39 Freddie Ramirez

Born: Dec. 15, 1990 Parents: Martha & Freddie Ramirez Favorite player: Albert Pujols Hobbies: Baseball



32 Trevor Takeyama

Born: May 16, 1990 Parents: Shelley & Steve Takeyama Favorite player: Francisco Rodriguez Hobbies: Baseball



48 Steven Neale

Born: Feb. 12, 1991 Parents: Lynda & Mike Neale Hobbies: Writing



4 Luis Ramirez

Born: Sept. 16, 1989 Parents: Martha & Freddie Ramirez Favorite player: Ken Griffey Jr. Hobbies: Baseball



16 David Whetstone

Born: Sept. 21, 1989 Parents: Margie & Dave Whetstone Favorite player: Alex Rodriguez Hobbies: Being with friends



10 Patrick O'Connell

Born: Sept. 10, 1989 Parents: Patti & Thomas O'Connell Favorite player: Chipper Jones Hobbies: Biking, paintball




40 Michael Renner

Born: June 13, 1991 Parents: Lisa & Mike Renner Favorite player: Alex Rodriguez Hobbies: Music, sports



11 Richard Palacios

Born: Jan. 29, 1987 Parent: Kenny Urban Favorite player: Ivan Rodriguez Hobbies: Being with friends



21 Jon Shields

Born: Oct. 17, 1989 Parents: Jennifer & Keith Shields Favorite player: Gary Sheffield Hobbies: Video games



### Stat Tracker

### By the Numbers

The recently released 2005-06 edition of Cal-Hi Sports Record Book, which keeps track of state marks in various sports, shows that the Chancellors rank at the top or among the leaders in a few individual and team categories. Here's a rundown:

### Team:

Ranks No. 1 — Longest winning streak: 54 games (2003-05) Ranks No. 1 — Most wins in an undefeated season: 35 (2004) Ranks No. 1 — Most consecutive wins within a season: 35 (2004) Ranks No. 1 — Best one-season record: 35-0 (2004) Ranks No. 1 — Best five-season record: 149-10-1 (2000-04) Ranks No. 1 — Best record in 2000s: 178-15-1 (.920) Ranks No. 1 — Most RBIs in a season: 345 (2004) Ranks No. 2 — Best two-season record: 68-1 (2003-04)\* Ranks No. 2 — Best three-season record: 97-5 (2003-05) Ranks No. 2 — Best four-season record: 124-8 (2001-04) Ranks No. 2 — Most doubles in a season: 96 (2004) Ranks No. 2 — Most RBIs in a season: 302 (1998) Ranks No. 3 — Most hits in a season: 395 (2004) Ranks No. 3 — Most doubles in a season: 92 (1998) Ranks No. 3 — Most runs in a season: 372 (2004)

Ranks No. 6 — Highest batting average in a season: .418 (2004) Ranks No. 9 — Most home runs in a season: 49 (2004) Ranks No. 9 — Most doubles in a season: 78 (1999)



### Individual:

Ranks No. 1 — Most hits in a season: Willie Cabrera, 72 (2004) Ranks No. 1 — Best coaching record: Tom Meusborn, 402-84-3, .827 (1990-2005) Ranks No. 3 — Most consecutive wins: Joe Guntz, 31 (1999-2002) Ranks No. 4 — Best two-year record: Jason Dominguez, 24-0 (2003-04) Ranks No. 4 — Most RBIs in a season: Matt Dominguez, 65 (2004)\* Ranks No. 6 — Most shutouts in a season: Justin Cassel, 8 (2003) Ranks No. 6 — Most doubles, career: Jason Dominguez, 46 (2001-04) Ranks No. 9 — Most hits, career: Jason Dominguez, 173 (2001-04) Ranks No. 11 — Most doubles, career: Matt Fisher, 41 (1997-2000) Ranks No. 13 — Most hits, career: Jason Dominguez, 135 (2001-04) Ranks No. 17 — Most hits, career: Matt Fisher, 129 (1997-2000)

### Miscellany:

Chatsworth was selected team of the year in the state in 2004 Matt Dominguez was selected state freshman player of the year in 2004 Mike Moustakas was selected state sophomore player of the year in 2005 Tom Meusborn was state coach of the year in 2001

### Chancellors at Dodger Stadium

Since the City Section title game and third-place game were first played at Dodger Stadium in 1969, Chatsworth has played at the venue 12 times. The third-place games were discontinued in the 1980s. Here's a rundown:

Year	Opponent	W/L	Score	Place	Coach
1981	Sylmar	L	1-0	4th	Bob Lofrano
1982	Banning	W	5-3	3rd	Bob Lofrano
1983	Sylmar	W	8-7	1st	Bob Lofrano
1990	El Camino Real	W	3-2	1st	Tom Meusborn
1993	El Camino Real	L	7-6	2nd	Tom Meusborn
1994	El Camino Real	L	7-6 (9)	2nd	Tom Meusborn
1998	El Camino Real	L	5-2	2nd	Tom Meusborn
1999	Poly	W	17-7	1st	Tom Meusborn
2001	Roosevelt	W	2-1	1st	Tom Meusborn
2003	Carson	W	3-0	1st	Tom Meusborn
2004	San Pedro	W	7-1	1st	Tom Meusborn
2005	El Camino Real	L	5-1	2nd	Tom Meusborn

nly 16 players have hit a home run during a City Section final at Dodger Stadium Chatsworth has two of them — Bryan Petersen to right-center field in 2003 and Matt Dominguez to left field in 2005.

<sup>\*</sup>Tulare ranks No. 1 at 17-0-1 in 1943-44

<sup>\*\*</sup> State record for a freshman

# Chancellors' Year-by-Year Record

### League Champions

Year	Overall	League	Place	Coach
1963	2-10-1	2-8-1	Sixth	John Trump
1964	NA	5-6	Fifth	John Trump
1965	NA	5-7	Fourth	John Trump
1966	NA	5-7	Sixth	Tom Matula
1967	NA	2-6	Fourth	Tom Matula
1968	NA	4-4	Third	Tom Matula
1969	13-3	8-2	First	Tom Matula
1970	NA	1-5	Fifth	Tom Matula
1971	NA	4-11	Sixth	Tom Matula
1972	13-5	11-4	First	Tom Matula
1973	NA	8-7	Third	Tom Matula
1974	NA	10-5	Second	Tom Matula
1975	NA	6-9	Fourth	Bob Lofrano
1976	NA	8-7	Third	Tom Matula
1977	NA	7-8	Fourth	Tom Matula
1978	NA	9-6	Third	Dennis Ishii
1979	NA	9-6	Second	Dennis Ishii
1980	15-9-1	7-7-1	Fourth	Bob Lofrano
1981	19-9	11-4	First	Bob Lofrano
1982	24-5	13-2	First	Bob Lofrano
1983	24-5	11-4	First	Bob Lofrano
1984	19-7	12-3	First	Bob Lofrano
1985	23-4	14-1	First	Bob Lofrano
1986	17-10	11-4	First	Bob Lofrano
1987	19-7	11-4	First	Bob Lofrano
1988	29-2	15-0	First	Bob Lofrano
1989	21-7	12-4	First	Bob Lofrano
1990	24-5-1	12-4-1	Second	Tom Meusborn
1991	18-7-1	13-3-1	First	Tom Meusborn
1992	17-11	11-6	First	Tom Meusborn
1993	22-8	12-5	Second	Tom Meusborn
1994	28-5	16-1	First	Tom Meusborn
1995	17-10	11-6	First	Tom Meusborn
1996	22-7	11-6	First	Tom Meusborn
1997	20-9	13-4	First	Tom Meusborn
1998	29-4	15-2	First	Tom Meusborn
1999	27-3	16-1	First	Tom Meusborn
2000	25-2-1	15-0	First	Tom Meusborn
2001	31-2	13-2	First	Tom Meusborn
2002	25-6	8-5	Third	Tom Meusborn
2003	33-1	15-0	First	Tom Meusborn
2004	35-0	15-0	First	Tom Meusborn
2005	29-4	13-2	First	Tom Meusborn

### City Champions

1983

1990

1999

2001

2003

2004

# **National Champions** 2003 & 2004

# 2004 National

**SAN PEDRO** 

### 2004

# Tuesday, June 8 Los Angeles City Section Champions National Champions

Used to be that a Los Angeles City Section championship game at Dodger Stadium was significant enough for the Chancellors. But the last two have added a whole new dimension.

For the second consecutive season, the Chancellors went into the game with a chance to claim the national title. And for the second time in a row, they responded.

Senior right-hander Jason Dominguez, in perhaps the finest start of his four-year career, limited the San Pedro Pirates to five hits and an unearned run in the seventh inning to lead the Chancellors, 7-1, in front of about 3,500 and help cap the first perfect season in school history.

The victory earned the Chancellors (35-0) the national title by USA Today, Baseball America and StudentSports, and their second City Section title in a row and sixth overall. Chatsworth had been declared national champion in 2003 by USA Today, Baseball America and Collegiate Baseball.

This time, the long-haired Chancellors, who had made a team pact at the beginning of the season not to cut their hair until they lost a game, had to deal with the added pressure of an undefeated season. Only Monroe, which finished 19-0 in 1971, had won a City Section title without losing a game. The top-seeded Chancellors had nearly doubled that victory total and were riding a state-record 49-game winning streak going into the game against the No. 2-seeded Pirates.

The Pepperdine-bound Dominguez (13-0) and an opportunistic offense made sure that San Pedro didn't halt the marvelous streak. Dominguez, who ran his career record to a school-best 35-1, stranded runners at second and third base in the first inning and cruised until tiring in the seventh, when the Pirates (31-4) scored on a throwing error with two outs.

Dominguez, who won three of the four playoff games and saved the Chancellors' come-from-behind 10-7 victory over Kennedy in the semifinals — a game in which they trailed, 7-0, in the third inning — was selected the most valuable player of the championship game.

Chatsworth took a 1-0 lead in the bottom of the first inning when junior first baseman Tom Cassidy's two-out single to center field drove in senior second baseman Willie Cabrera from third base. The Chancellors padded the lead to 5-0 with a four-run outburst in the second that included run-scoring singles by junior center fielder Mitul Patel and freshman third baseman Matt Dominguez. It was Dominguez's 65th run batted in, a state record for a freshman.

The Chancellors went ahead, 7-0, on a two-run single by Cabrera in the sixth inning that extended his state-record season total to 72. Cabrera was selected the most valuable player of the playoffs after producing 10 hits in 14 at-bats against Narbonne, Sylmar, Kennedy and San Pedro.

San Pedro loaded the bases after scoring with two outs in the seventh inning, but Dominguez retired Steve Carrillo on a grounder to freshman shortstop Mike Moustakas to end the game and secure the Chancellors' second consecutive national championship.

It also meant that the Chancellors, including the coaching staff, could finally visit a barber.

### 2004 City Section Final Box Score

	AB	R	Н	BI
Dorado, 2b	3	0	0	0
Carrillo, ss	4	0	0	0
Harper, cf	3	0	1	0
Taylor, 3b	3	0	0	0
Espana, 1b	3	0	1	0
Garneau, c	3	1	1	0
Mandac, dh	2	0	0	0
a-March, ph	0	0	0	0
b-Rodriguez, pr	0	0	0	0
Solis, rf	3	0	1	0
Tam, If	3	0	1	0
c-Kretzschmar, p	0	0	0	0
Totals	27	1	5	0

### **CHATSWORTH**

	AB	R	Н	BI
Cabrera, 2b	3	2	2	2
JDominguez, p	3	0	2	1
MDominguez, 3b	4	0	1	1
Cassidy, 1b	4	0	1	1
Fernandez, c	3	0	0	0
Padre, dh	2	1	0	0
Moustakas, ss	2	0	1	0
Barker, If	3	2	1	0
Patel, cf	3	2	1	1
d-Baslow, rf	0	0	0	0
Totals	27	7	9	6

a-walked for Mandac in the 7th. b-ran for March in 7th. c-replaced at-bat by Mandac. d-replaced at-bat by Padre.

San Pedro	000	000	1	_	1
Chatsworth	140	002	Χ	_	7

E—Kretszchmar, Espana, Cabrera, Baslow. LOB—San Pedro 7, Chatsworth 6. 2B—Garneau. CS—Patel. S—Moustakas.

### San Pedro

	IP	Н	R	ЬR	BB	80	
Kretzschmar, L 11-1	1.1	2	4	4	1	1	
Thacker	4	7	3	3	0	7	
Taylor	0.2	0	0	0	0	1	
Chatsworth							

### Chatsworth

	IP	Н	ĸ	EK	BB	20
JDominguez, W 13-0	7	5	1	0	2	7

# Champio



Willie Cabrera and Ryan Petersen (17) celebrate the Chancellors' victory.



Matt Dominguez follows the path of his first-inning flyout to the warning track in left-center field.



Willie Cabrera, left, gets a high-five from Oliver Padre after scoring in the first inning.

Mike Fernandez tracks his long foul drive in the second inning.



Garneau pulls up with a double in the seventh inning.



Jason Dominguez delivers en route to a complete-game performance to finish 13-0.



Mitul Patel slaps a run-scoring single to right field in Chatsworth's four-run second inning.

Coach Tom Meusborn discusses a call with the third base umpire.

# 2003National

### 2003

# Tuesday, June 10 Los Angeles City Section Champions National Champions

Much more than a City Section title was at stake for the Chancellors when they faced the Carson Colts on a cool night at Dodger Stadium. The Chancellors went into the game ranked No. 1 in the nation and only a victory would guarantee their first national championship. They stood up to the challenge. Behind a marvelous performance by right-hander Justin Cassel and a huge home run by left fielder Bryan Petersen, the Chancellors defeated the Colts, 3-0, in front of about 4,000.

It was Chatsworth's third City Section title in five years and fifth overall. And when the final polls were announced a few days later, the Chancellors were declared national champions by USA Today, Baseball America magazine and Collegiate Baseball magazine. They were the first California team to be voted No. 1 in the nation by Baseball America in 11 years.

Cassel (15-0), a UC Irvine-bound senior who dominated all season, saved his best for the biggest stage yet. He took a nohitter into the seventh inning before settling for his fourth onehitter and eighth shutout of the year. As expected, he was selected the City Section most valuable player.

The Chancellors (33-1) reached the final riding a 14-game winning streak, including shutouts in two of the three playoff games: Fremont, 12-0; Kennedy, 2-0, and Banning, 4-3. Carson, which had lost to Chatsworth, 5-4, in a nonleague game at Carson in March, represented the last obstacle on the championship road.

Chatsworth wasted no time getting on the scoreboard. Senior leadoff batter and right fielder Keith Renno reached on an error and scored on senior catcher Jordan Sisson's single through the middle for a 1-0 lead in the bottom of the first inning.

Cassel then went to work and made the run stand inning after inning with a hard fastball and sharp curve ball that produced nine strikeouts. The first-inning run would have been sufficient to win the game, but Petersen came up with a virtual clincher in the sixth inning.

With senior pitcher Ross Liddell pinch-running at second base for junior outfielder Kevin Lee, who had walked as a pinch-hitter, Petersen turned on a 0-and-1 offering from right-hander Luis Magadan and blasted a 375-homer to right-center field to put the Chancellors ahead, 3-0. It was only the 15th homer in a City Section final since the title game started being played at Dodger Stadium in 1969.

A few minutes later, after senior second baseman Nimish Patel had fielded a grounder and fed senior shortstop Brett Munster for a game-ending force out at second base, the Chancellors were celebrating like they had never before—with another City Section title and their first national championship.

2003 City Section Final Box Score											
CARSON											
	AE	3	R	Н	Е	Bl					
Garcia, 2b	2		0	0		)					
Camarillo, ss	3		0	0		)					
Aguilar, c	2		0	0		)					
Sims, rf Napoleon, 1b	ა ე		0	1		)					
Rodriguez, 3b	3 2 3 2 3 2 2 2 2		0	0		)					
Cruz, dh	2		0	0		)					
Magadan, p	2		0	0		)					
Jenkins, cf			0	0		)					
a-Vargas, if	0		0	0		)					
Totals	21		0	1	(	)					
CHATCMODTH											
CHATSWORTH	AE	3	R	Н	P	BI					
Renno, rf			1	0	_	)					
Petersen, If	2 3 3 3 2 2 2 2		1	1		2					
Dominguez, cf	3		0	1		)					
Sisson, c	3		0	1		1					
Munster, ss	3		0	1		)					
Fernandez, 3b Fredericks, dh	2		0	0		)					
Kops, 1b	2		0	0		)					
Patel, 2b	1		0	0		)					
Lee, ph	0		0	0	(	)					
Liddell, pr	0		1	0		)					
b-Cassel, p	0		0	0		)					
Totals	21		3	4		3					
a-replaced at b											
b-replaced at b	at by Fr	ederio	CKS.								
Carson	000	000	)	0	_	C	)				
Chatsworth	100	002		X	_	3					
E—Rodriguez.											
HR—Petersen S—Renno.	(5). SB-	—wap	ooieo	n, Ren	no, Do	oming	juez.				
5—Reilio.											
Carson											
		IP	Н	R	ER	BB	S0				
Magadan, L 14	-5	5.1	3	3	3	0	6				
Hernandez		0.2	0	0	0	2	2				
Chatsworth											
Shatsworth		ΙP	Н	R	ER	ВВ	S0				
Cassel, W 15-0		7	1	0	0	3	9				

# Champio



Keith Renno steals second base in the first inning.



Catcher Jordan Sisson and pitcher Justin Cassel hoop it up after the final out.



Justin Cassel delivers en route to a one-hit victory.



Bryan Petersen, right, is greeted by Ross Liddell (30) and Jason Dominguez after his sixth-inning home run.



Keith Renno makes a diving catch in right field.



Coach Tom Meusborn and pitcher Justin Cassel celebrate the 3-0 victory.



Cassel hoists championship trophy.



Chancellors welcome Bryan Petersen after his two-run home run in the sixth inning.

## City Titles Box Scores & Review

### 1983

### Thursday, June 9 **Los Angeles City Section Division 4-A Champions**

After jumping to a six-run lead through three innings, the Chancellors survived a furious rally by the Sylmar Spartans to win, 8-7, in front of about 6,000 at Dodger Stadium.

Chancellor pitcher Keith Nicholson (8-2) got the offense rolling with a two-run double in the first inning. Errors in the first and third innings allowed Chatsworth to score another four runs against Dana Ridenour (11-4), who had given up only seven hits in three previous playoff games. The Chancellors had six

hits against Ridenour in the first three innings.

Sylmar chased Nicholson in the fifth inning and pulled within 8-6. Coach Bob Lofrano summoned reliever Steve Reed, who retired the first six batters he faced.

The Spartans rallied in the top of the seventh. With two out, Ridenour doubled and scored on Larry Sanchez's single. But Reed got Mike Hirsch to pop out to first baseman Steve Landy to preserve the victory. Reed, later a major league pitcher, was selected the game's most valuable player.

### 1983 City Section Division 4-A Final Box Score

SYLMAR					CHATSWORTH				
	AB	R	Н	BI		AB	R	Н	BI
Robinson, ss	4	0	1	1	Lambert, rf	4	2	1	0
Logan, 3b	3	0	0	0	Bush, cf	4	1	1	0
Telles, If	3	0	0	0	Nicholson, p	3	1	1	2
Ridenour, p	3	3	2	0	Webb, ss	2	0	0	0
Sanchez, dh	4	1	3	2	Berry, dh	1	1	0	0
Hirsch, 1b	2	0	0	1	Reed, 3b	2	1	1	1
Lopez, cf	2	1	2	1	Landy, 1b	2	1	0	0
Hokanson, rf	3	1	2	1	Kuld, If	3	1	1	1
Klemnt, c	3	1	1	1	Pompa, 2b	2	0	1	1
a-Ornelas, 2b	0	0	0	0	b-Harris c	0	0	0	0
Total	27	7	11	7	Total	23	8	6	5
Sylmar	020	)	310	1	- 7				
Chatsworth	512	2	000	Х	8				

a-replaced at bat by Sanchez. b- replaced at bat by Berry.

E—Robinson 2, Ornelas, Logan. LOB—Sylmar 4, Chatsworth 3. 2B—Sanchez, Ridenour, Nicholson, Kuld. 3B—Hokanson, Robinson. SB—Ridenour, Lambert 2, Landy.

Sylmar	IP	н	R	ER	ВВ	SO
Ridenour, L 11-4	6	6	8	5	3	4
Chatsworth	IP	Н	R	ER	ВВ	S0
Nicholson, W 8-1 Reed	4.1 2.2	10 2	6 1	6 1	1 0	8 3

### 1990

### Thursday, May 31 **Los Angeles City Section Division 4-A Champions**

The Chancellors rallied under first-year Coach Tom Meusborn for two runs in the bottom of the seventh inning to defeat favored El Camino Real, 3-2, at Dodger Stadium.

Chatsworth had been shut out by Pat Treend (12-1) through five innings before getting to the right-hander in the sixth. After three consecutive walks with one out. Adam Pearlman singled to center field to drive in one run. Tommy Lee was waived in from second base but was thrown out at the plate for the second out. The Chancellors had to settle for one run and trailed, 2-1.

In the seventh, Treend walked Rodney Bloom to

open the inning. Nestor Martinez bunted but Treend threw late to second base and both runners were safe. Mike Mancuso bunted but second baseman Herman Merchan dropped Treend's throw at first base. Bloom scored on the play to tie the score, 2-2, and Martinez moved to third. Mancuso moved to second on pitcher's indifference when Treend held the ball as Mancuso strolled to second.

After catching Mitch Root's liner, Treend intentionally walked Reed McMackin, who was selected the game's most valuable player, to load the bases. Lee laid down a suicide squeeze to score Martinez with the winning run.

### 1990 City Section Division 4-A Final Box Score

EL CAMINO REA	L				CHATSWORTH				
	AB	R	Н	ВІ		AB	R	Н	BI
Marks, cf	4	0	1	0	Carpenter, rf	3	0	0	0
McGuire, 1b	3	0	1	0	Bloom, If	1	1	0	0
Cohen, If	3	0	1	0	Martinez, 2b	3	1	1	0
Kim, c	3	1	1	0	Mancuso, c	2	0	0	0
Lederman, 3b	3	0	1	0	Root, cf	4	0	0	0
Treend, p	3	0	1	1	McMackin, p	2	0	1	0
Merchan, 2b	3	1	1	0	Lee, ss	3	0	2	1
Boldt, rf	3	0	1	0	Maya, 1b	2	0	0	0
Sheren, ss	3	0	0	0	Pearlman, 3b	3	0	1	1
Massey, ph	1	0	1	1	Garbo, pr	0	1	0	0
Total	29	2	9	2	Gilder, pr	0	0	0	0
					Total	23	3	5	2
El Camino Real	000	)	101	C	- 2				
Chatsworth	000	)	001	2	- 3				

E-Merchan. DP-Chatsworth 1. LOB-El Camino Real 8, Chatsworth 12. 2B—Lee. S—Martinez, Mancuso. SB—Marks, Martinez 2, Lee, McGuire, Pearlman, Mancuso.

El Camino Real Treend, L 12-1	<b>IP</b> 6.1	<b>H</b> 5	<b>R</b> 3	ER 2	<b>BB</b> 8	<b>SO</b> 6
Chatsworth  McMackin Rodriguez Root, W 2-1	IP 5.2 0.1 1	<b>H</b> 9 0 0	<b>R</b> 2 0 0	<b>ER</b> 2 0 0	<b>BB</b> 2 0 0	<b>SO</b> 2 0 3

## City Titles Box Scores & Review

### 1999

### Thursday, June 3 Los Angeles City **Section Champions**

A crowd of about 4,000 watched on a rainy night at Dodger Stadium as the topseeded Chancellors broke open a close contest to beat Poly, 17-7, in a game called after six innings because of the 10-run rule.

Charles Kenny, the No. 9 hitter in the lineup, ended a 6-6 tie in the fifth with a three-run triple. Kenny finished with three hits and six runs batted in. The Chancellors had 17 hits, including three by Matt Cassel, and set a record for most runs scored in the 30-year history of the City Final at Dodger Stadium.

Left-hander Mike Kunes (13-1), the City Section player of the year, struck out 10 to finish his two-year Chatsworth varsity career with a 25-3 record.

### 1999 City Section Final Box Score

POLY					CHATSWORTH				
	AB	R	Н	BI		AB	R	Н	BI
Manuel, ss	3	2	1	0	Fisher, ss	5	2	2	2
Felix, cf	4	1	1	1	Kunes, p	2	0	2	1
Guerrero, 2b	2	1	2	1	Sellz, If	4	0	0	0
MFlores, p-rf	4	0	1	2	Kracow, rf	4	3	1	1
JFlores, 3b	2	1	0	0	JaSpector, 2b	4	2	2	1
Espindola, 1b	2	1	0	0	Redfern, cf	3	3	2	1
AFlores, c	2	0	1	3	Cassel, dh	4	3	3	1
Valencia, pr	0	0	0	0	JeSpector, 3b	4	1	2	1
Perez, rf	2	0	0	0	Kenny, 1b	3	3	3	6
Gonzalez, p	0	0	0	0	a-Drake, c	0	0	0	0
Tapia, If	2	1	0	0	Total	33	17	17	14
Total	23	7	6	7	l				
Poly	102	2	031	_	- 7				
Chatsworth	041	1	057	_	- 17				

Six innings — 10-run rule.

a-replaced at bat by Cassel.

E-Manuel, Guerrero, Redfern. LOB-Poly 6, Chatsworth 6. 2B—Guerrero 2, Felix, M. Flores, Cassel. 3B—Kracow, Kenny. SB-Manuel, Kenny, Fisher. CS-A. Flores, Kunes. SF-Kracow, Ja. Spector. S—Kenny.

Poly	ID		Б	ED	DD.	60
	IP	Н	R	ER	BB	S0
M. Flores	3	8	5	5	1	3
Gonzalez	1	0	0	0	1	1
Reguengo, L 14-3	1.1	7	10	8	1	0
Hampel	0	1	2	2	1	0
Rodriguez	0.1	0	0	0	0	0
Chatsworth						
	IP	Н	R	ER	BB	S0
Kunes, W 13-1	6	6	7	7	8	10

### 2001

### Tuesday, June 5 Los Angeles City **Section Champions**

Top-seeded and favored, the Chancellors won their second title in three years by defeating a tough Roosevelt team, 2-1, in front of 3,536 at Dodger Stadium.

Left-hander Joe Guntz (14-0) struck out 10 and gave up four hits in a duel with hardthrowing right-hander Joram Iboa (8-3). Guntz worked out of trouble in the top of the seventh after two Roosevelt runners reached base with two out. He struck out Francisco Figueroa on a called third strike to end the game.

The Chancellors, who finished 31-2, a school season record, took a 1-0 lead on a two-out single to right field by Jared Halpert that scored George Spadier from second base in the first inning.

In the fourth inning, pinchhitter Jon Selman's single to right field drove in Jason Dominguez from second base for a 2-0 lead.

Roosevelt ended Guntz's playoff scoreless streak at 18-2/3 innings when Iboa hit a run-scoring single in

### 2001 City Section Final Box Score

ROOSEVELT					CHATSWORTH				
	AB	R	Н	BI		AB	R	Н	BI
Iboa, p	4	0	1	1	Lee, If	2	0	1	0
Sedano, ss	3	0	0	0	Wallis, 2b	2	0	0	0
Figueroa, rf	2	0	0	0	Spadier, 1b	2	1	0	0
Hernandez, pr	0	0	0	0	Halpert, cf	3	0	1	1
Valdez, 1b	1	0	0	0	Sisson, dh	3	0	0	0
Almeda, If	2	0	1	0	DDominguez, c	2	0	0	0
Romero, dh	2	0	0	0	Barba, ss	3	0	0	0
Brito, 3b	3	0	0	0	JDominguez, rf	3	1	2	0
Gonzalez, c	3	1	1	0	Munster, 3b	2	0	0	0
Ramirez, cf	3	0	1	0	a-Selman, ph	1	0	1	1
b-Botell, 2b	0	0	0	0	c-Guntz, p	0	0	0	0
Total	23	1	4	1	Total	23	2	5	2
Roosevelt	000	)	010	0	- 1				
Chatsworth	100	)	100	Х	- 2				

a-singled for Munster in the 4th. b-replaced at bat by Romero. c-replaced at bat by Sisson.

E—Figueroa, Guntz. LOB—Roosevelt 7, Chatsworth 7. 2B—Gonzalez. SB—Spadier, Wallis. CS—Valdez, D. Dominguez. S—Valdez.

Roosevelt	IP	н	R	ER	BB	S0
Iboa, L 8-3	6	5	2	1	4	7
Chatsworth	ID			ED	DD.	60
Guntz, W 14-0	<b>IP</b> 7	<b>H</b> 4	<b>R</b> 1	<b>ER</b> 1	<b>BB</b> 5	<b>SO</b> 10

### 2006 Sponsors

This media guide would not be possible without the generosity of the advertisers, including many that have sponsored the Chatsworth baseball program for years, and individuals who donate money toward the guide.

The baseball program also is extremely indebted to the businesses that purchase advertising banners for the outfield fences, the merchants and friends of the program who provide prizes for the Bowling Night fund-raiser, the people who buy Christmas trees, the alumni and former players who give donations and, of course, the parents of the players who give of their time and money.

To those in the Chatsworth baseball family who receive this book, we encourage them to support the businesses that so kindly support the program.

Here is a list of our sponsors. We apologize to anyone if they were inadvertently omitted.

Aaron Milstein Abby Teano

American Legion, Post 582

Aqua Salon & Spa

Autorotic Detail (Mobile)

Arleen Azar-Mehr, D.D.S.

Baja Fresh

The Barbato Family

Baseball Card Co.

Benihana Restaurant

**Borders Books** 

Ellen Bowden

**Brookstreet Securities Corp.** 

California Designs Unlimited

California Pizza Kitchen

Century 21 (Frank McAndrew)

Century 21 (Joanna Menjivar)

**Chatsworth Neighborhood Council** 

**Chatsworth Dance Center** 

**Chatsworth Tire** 

Chick's Sporting Goods

Children's Hospital (Pediatrics Dept)

City Publishing Company

Clear Image Printing Co.

The Cooperstone Family

Cosmos Grill

The Coyle Family

**Cozycroft Animal Hospital** 

Creative Illusions (Cassie)

Creative Illusions (Melissa)

Del Renno & Sons Plumbing

The Devian Family

**Doggone Good Dog Grooming** 

The Dominguez Family

**Dynamic Fence Company** 

**Easton Sporting Goods** 

**Easton Electric** 

The Escobar Family

**Executive Aero Interiors** 

Farah's Beauty Salon & Supply

**Fast Taco** 

Manny Flores

**Robert Greenberg** 

Guidos Pizza

Hamer Toyota

Hartt Engraving

Dennis J. Hershewe, Attorney

The Hershewe Family

**Hewitt & Prout Law Offices** 

Peter Hoang D.D.S.

The Home Décor Shop

**Ideal Grinding Technologies** 

Mike Immken

**ING Financial Partners** 

Islands Restaurant

The Jones Family

Jose Gomez Ins.

Kahoots

**Key Information Systems** 

Kids Land

The Klausmeier Brothers

Lakeside Golf Club

Las Hadas Restaurant

Los Angeles Dodgers

Los Toros Restaurant

Jemima Lugibiho

Madison Avenue Salon

Magic Touch

Manuel's Barber Shop

**Matadors Community Credit Union** 

The Merrill Family

The Meusborn Family

Michael's Furniture

Harvey Milstein

Tamar Milstein

The Moreno Family

The Moustakas Family

**Neale Entertainment** 

Nordstroms

Northern Exposures Photography

The Nowak Family

Offside Sports

Orleans Hotel Las Vegas

**Outback Steakhouse** 

Pacific Park

Papazian & Melkonian, Attorneys

**Paragon Printing** 

**Paris Nails** 

Porter Ranch Hair Styling

**Porter Valley Country Club** 

Ralph Ninfo

Re/Max (Jeff LaCour)

Wayne Redmond, Attorney

Rita's Diamonds

**Ruby's Restaurant** 

Saddle Peak Lodge

San Fernando Valley Heart Ins.

Sanyo Fisher

Sarian Disposal

Jennifer Shields

The Simmons Family

Soft Touch Chiropractic

**Soto Tires** 

Stovepiper Lounge

Susan Spizer Acupuncture

**Technicolor Home Entertainment** 

The Body Center'd

Thursday's Spa & Salon

Total Rehab Care

The Toven Family

Trader Joe's (Chatsworth)

iladei Joe's (Cilatsworth

Tri-Valley Appraisal

**USC Med Ctr (Neuroradiology Dept)** 

Vanderburg Insurance

Vincenzo's Pizza

Jeffrey S. Weiss, Attorney

The Weissberg Family

Western Exterminator Co.


The Wharton Family

David Whetstone

White Rain Plumbing

Winnifer Jefferson

Dr. Alexander Yuen, D.D.S.




### 2005 City Finalists

### Left to Right

Front: Bobby Coyle, Phil McManama, Nick Devian, Andrew Baslow, Oliver Padre, Oscar Gutierrez, Jarod Mateko, Jonathan O'Leary

Middle: Thomas Cassidy, Chazz Anderson, Mitul Patel, Mike Moustakas, Matt Dominguez, Kyle Barbato, Ryan Shindelus

Back: Assistant Coach P.C. Shaw, Assistant Coach Chris Fredericks, Assistant Coach Fred Pudrith, Assistant Coach Brady Burrill, Carlos Najar, Daniel Simmons, Josh Ravin, Darren Norris, J. C. Barker, Assistant Coach Stuart Sellz, Assistant Charlie Hatfield, Head Coach Tom Meusborn



### 2004 National Champions

### Left to Right

Front: Carlos Najar, Tim Nowak, Willie Cabrera, Adrian Pereyra, Shawn Meusborn, Mike Fernandez, Andrew Baslow, Oscar Gutierrez, Jonathan O'Leary

Middle: Mike Moustakas, Mitul Patel, Zach Oasheim, Jake Norton, Oliver Padre, Bryan Petersen, Matt Dominguez, Thomas Cassidy, Josh Ravin

Back: Assistant Coach P.C. Shaw, Assistant Coach Fred Pudrith, Trainer Mike Nash, Chris Imel, Jason Dominguez, J.C. Barker, Assistant Coach Stuart Sellz, Assistant Coach Charlie Hatfield, Head Coach Tom Meusborn




### **2003 National Champions**

### Left to Right

Front: Kevin Lee, Willie Cabrera, Art Cisneros, Michael Encinas, Brian Kaplun, Shawn Meusborn, Mike Fernandez, Oliver Padre, Oscar Gutierrez

Middle: Mitul Patel, Thomas Cassidy, Jordan Sisson, Chris Fredericks, Bryan Petersen, Ross Liddell, Zach Oasheim, Nimish Patel, Evan Jachno, Assistant Coach Ron Martinez

Back: Trainer Mike Nash, Assistant Coach P.C. Shaw, Assistant Coach Fred Pudrith, Assistant Coach Mike Encinas, Justin Cassel, Brett Munster, Keith Renno, Jared Kops, Jason Dominguez, Assistant Coach Stuart Sellz, Assistant Coach Charlie Hatfield, Head Coach Tom Meusborn




### 2002 City Semi-Finalists

### Left to Right

Front: Art Cisneros, Willie Cabrera, Brian Lee, Robert Ninfo, Joudan

Middle: Jordan Sisson, Ryan Barba, Bryan Petersen, Chris Fredericks, Jason Dominguez

Back: Assistant Coach Fred Pudrith, Justin Cassel, Keith Renno, Joe Guntz, Brett Munster, Jared Halpert, Head Coach Tom Meusborn



### 2001 City Champions

### Left to Right

Front: Brian Lee, Joudan Leiro, Brent Paet, Nick Sarian, Brian Kaplun, Shawn Meusborn, Danny Dominguez, Paul Baumstark, Robert Ninfo

Middle: Brett Munster, Chris Fredericks, Art Chavarria, Jordan Sisson, Gregg Wallis, Jon Selman, Ian Kramer, Ryan Barba, Joe Guntz, Jason Dominguez

Back: Assistant Coach Matt LaCour, Assistant Coach Chuck Hatfield, Assistant Coach Mike Encinas, George Spadier, Jared Halpert, Sean Richards, Justin Cassel, Keith Renno, Assistant Coach Stuart Sellz, Assistant Coach Ron Martinez, Head Coach Tom Meusborn




### 2000 City Quarter-Finalists

### Left to Right

Front: Brian Levinson, Justin Hanchett, Danny Dominguez, Brian Lee,

Middle: Sean Richards, Art Chavarria, Matt Fisher, Ryan Barba, Gregg Wallis, Joe Guntz

Back: Assistant Coach Matt LaCour, Assistant Coach John DiPoma, Andy Orsini, Jared Halpert, Brett Munson, George Spadier, Nick Huston, Jacob Ball, Head Coach Tom Meusborn



### 1999 City Champions

### Left to Right

Front: Jared Halpert, Scott Drake, Matt Fisher, Gregg Wallis, Joe Guntz, Shawn Meusborn

Middle: Bradley Sarian, Scott Sellz, Jeff Spector, Jason Spector, Brett Munson, Sean Richards, Jacob Ball, Assistant Coach Mitch Root, Brandon Sellz

Back: Assistant Coach Erwin Wexler, Assistant Coach Matt LaCour, Steve Kracow, Ryan Robbins, Chad Redfern, Matt Cassel, Charles Kenny, Mike Kunes, Nick Huston, Assistant Coach Chuck Hatfield, Head Coach Tom Meusborn



### 1998 City Finalists

### Left to Right

Front: Keith Renno, Loren Devries, Bryan Gant, Matt Fisher, Kenny Levinson, Jon Weigand, Eric Paschal, Cody Levinson

Middle: Assistant Coach John Dipoma, Brian Fox, Charles Kenny, Clint Schires, Scott Sellz, Ryan Robbins, Ismael Marin, Kevin O'Hara, Assistant Coach Ron Martinez

Back: Assistant Coach Mike Encinas, Assistant Coach Matt LaCour, Mike Kunes, Tom Morefield, Danny Eisenberg, Matt Cassel, Jason Renno, Chad Redfern, Assistant Coach Chuck Hatfield, Sara Gudis, Head Coach Tom Meusborn



### 1997 City Semi-Finalists


### Left to Right

Front: Nathan Frost, Tim Weigand, Frank Dipoma, Jon Foreman, Jamie Bocanegra

Middle: Travis Winn, Brian Kaplon, Scott Bennett, Jacob Gutzman, Bryan Gant, Kevin O'Hara

Back: Assistant Coach Eric Perez, Greg Wold, Dan Yeaman, Danny Eisenberg, Jason Renno, Tom Morefield, David Sark, Mike Kunes, Head Coach Tom Meusborn

Not Pictured: Ismael Marin, Matt Fisher



### 1996 City Semi-Finalists

### Left to Right

Front: Matt Evanson, Travis Winn, Tim Weigand, Stuart Sellz, Andrew Silver

Middle: Zach Sniderman, Mike Wexler, Dan Yeaman, Frank Dipoma, Jacob Gutzman, Greg Wold, Tom Morefield

Back: Assistant Coach Eric Perez, David Sark, Erick Buitrago, Danny Phillips, Joe Tillmon, Micah Berger, Assistant Coach Val Pompa, Head Coach Tom Meusborn




### 1995 City Quarter-Finalists

### Left to Right

Front: Micah Berger, Frank Dipoma, Matt Evanson, Dan Moreno, Andrew Silver

Middle: Greg Wold, Mike Wexler, Randy Whitson, Pat Rizzotti, Ray Daryabigi, Tony Ardito, Rod Daryabigi, Kirby Faciane

Back: Assistant Coach Ron Martinez, Assistant Coach Eric Perez, Jon Tucker, Danny Phillips, Harry Kenoi, Fred Farzaneh, Oscar Bocanegra, Joe Tillmon, Head Coach Tom Meusborn




### 1994 City Finalists

### Left to Right

Front: Micah Berger, Ray Daryabigi, Rod Daryabigi, Randy Whitson, Kirby Faciane, Jeremy Tayahua, Josh Rawitch, Tony Montiel

Middle: Assistant Coach Pete Redfern, Danny Phillips, Bryan LaCour, Jim DeBiase, Oscar Bocanegra, Mike Amado, Danny Martin, Greg Wold, Tony Ardito, Joe Tillmon

Back: Assistant Coach Ron Martinez, Assistant Coach Steve Thompson, Eric Rovner, Brandon Murphy, Harry Kenoi, Fred Farzaneh, Brian Wittman, Assistant Coach Greg McGuire, Head Coach Tom Meusborn



### 1993 City Finalists

### Left to Right

Front: Ray Daryabigi, Rod Daryabigi, Jeremy Tayahua, Tony Montiel, Luis Enriquez, Rene Acosta, Jed McPherson

Middle: Jim DeBiase, Blair Beardsley, Mark Lopez, Bryan LaCour, Ryan Mort, Doug Sidwell, Mike Amado, Chris Kohli, Assistant Coach Pete Redfern

Back: Assistant Coach Steve Thompson, Assistant Coach Greg McGuire, Harry Kenoi, Brandon Murphy, Kyle Reed, Eric Rovner, Assistant Coach Ron Martinez, Head Coach Tom Meusborn



### 1992 City Semi-Finalists

### Left to Right

Front: Eric Holliday, Eddie Ramos, Matt LaCour, Jesse Yeomans, Ben Yosfan, Scott Monatlik, Doug Dean, Assistant Coach Pete Redfern

Back: Assistant Coach Steve Thompson, Bryan LaCour, Mark Lopez, David Stevenson, Brandon Nickens, Kyle Reed, Danny Knight, Matt Gorman, Head Coach Tom Meusborn



### **1991 City Quarter-Finalists**

### Left to Right

Front: Suelkie Kim, Chad Reuser, Brian Gilder

Middle: Doug Dean, Brian Comer, Billy McKnight, Mike Muir, Adam Pearlman, Nestor Martinez, Assistant Coach Pete Redfern

Back: Jimmy Llewelyn, Thurman Williams, Mitch Root, Brandon Nickens, Justin Jones, Scott Carpenter, Matt Gorman, Assistant Coach Steve Thompson, Head Coach Tom Meusborn



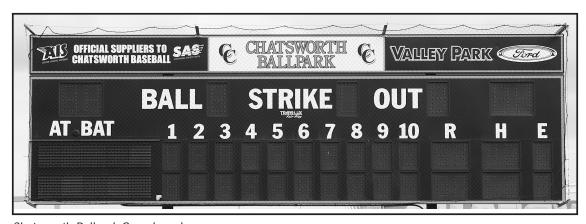
### 1990 4A City Champions

### Left to Right

Front: Doug Dean, Nestor Martinez, Brian Gilder, Rodney Bloom, John Martorano, Scott Carpenter

Middle: Tommy Lee, Mike Mancuso, Adam Pearlman, Mike Muir, Robert Garbo, Danny Rodriguez, Brett Thompson

Back: Assistant Coach Steve Thompson, Mitch Root, Terry Powell, Reed McMackin, Nick Simpson, Soly Maya, Head Coach Tom Meusborn



Chatsworth Ballpark Scoreboard






The City of Los Angeles proudly posted these National Champion signs along De Soto Ave. in front of the Chatsworth baseball field for all passing motorists to see.



**Justin Cassel** 

Jordan Sisson



Keith Renno



Mike Fernandez

### STATE - RECORD


### WINS IN A ROW



- Chancellors won 18 games by shutout
- Chancellors won 21 games by the 10-run rule
- Chancellors outscored opponents, 513-99
  - Chancellors won 27 games at home, 16 on the road and 11 on neutral fields



**Brett Munster** 



**Bryan Petersen** 



**Jason Dominguez** 



Willie Cabrera

### **2005 Stats**

RECORD: 29-4	HOME: 16-1	AWAY: 8-1	NEUTRAL: 5-2	LEAGUE: 13-2
NLCUND. 27-4	HUIVIL. 10-1	AVVAI. O-I	NEUTRAL, 3-2	LLAGUL, 13-Z

BATTING (Sorted by Average)																			
Player	AVG	GP-GS	AB	R	Н	2B	3B	HR	RBI	ТВ	SLG%	ВВ	НВР	S0	GDP	OB%	SF	SH	SB-ATT
Phil McManama	.500	6-0	4	1	2	0	0	0	1	2	.500	1	0	1	0	.600	0	0	0-0
Mike Moustakas	.482	33-33	112	52	54	18	2	12	51	112	1.000	16	3	15	1	.549	2	0	4-4
Matt Dominguez	.416	33-33	101	37	42	9	2	10	49	85	.842	21	5	9	4	.527	2	0	6-7
Tom Cassidy	.392	33-33	97	28	38	12	1	5	33	67	.691	17	3	14	0	.492	1	1	4-5
Mitul Patel	.385	33-33	96	27	37	9	1	0	23	48	.500	6	1	6	1	.423	1	4	9-9
Carlos Najar	.373	28-28	51	24	19	10	0	0	9	29	.569	15	11	12	2	.562	3	2	1-1
Andrew Baslow	.352	33-33	88	31	31	4	4	2	21	49	.557	17	5	13	1	.482	0	2	6-8
JC Barker	.351	32-31	97	32	34	9	0	7	34	64	.660	6	3	16	0	.402	1	0	11-12
Bobby Coyle	.325	29-26	77	22	25	4	0	2	20	35	.455	7	0	6	1	.381	0	2	4-6
Oliver Padre	.294	32-32	85	31	25	7	0	5	28	47	.553	19	5	15	1	.438	3	0	2-3
Kyle Barbato	.167	11-0	6	2	1	0	0	0	0	1	.167	4	2	2	0	.583	0	0	0-0
Oscar Gutierrez	.152	26-18	33	6	5	1	0	0	3	6	.182	2	0	6	0	.194	1	0	0-0
Chazz Anderson	.133	11-5	15	5	2	1	0	0	2	3	.200	0	2	3	1	.235	0	1	0-0
Nick Devian	.125	20-0	8	2	1	1	0	0	2	2	.250	0	1	3	0	.222	0	0	1-1
J. Mateko	.000	1-0	1	0	0	0	0	0	0	0	.000	0	0	1	0	.000	0	0	0-0
Jonathan O'Leary	.000	2-0	0	1	0	0	0	0	0	0	.000	0	0	0	0	.000	0	0	0-0
Total Opponents	.363 .230	33-33 33-33	871 743	301 77	316 171	85 27	10 3	43 14	276 72	550 246	.631 .331	131 68	41 35	122 193	12 21	.462 .323	14 3	12 6	48-56 8-13

LOB — Team (191), Opponents (166). DPs turned - Team (21), Opp (12). IBB (8), M. Dominguez 4, T. Cassidy 2, O. Padre 2, Opp (1). Picked off — A. Baslow 3, JC Barker 1, O. Padre 1, M. Patel 1.


PITCHING																
(Sorted by Earned-Run Average)																
Player	ERA	W-L	APP	GS	CG	SH0	SV	IP	Н	R	ER	BB	SO	2B	3B	HR
Jonathan O'Leary	0.44	1-0	9	2	1	1/2	1	16.0	19	2	1	3	16	3	0	0
Tomas Cassidy	1.05	5-0	7	6	1	1/1	0	26.2	22	5	4	9	33	3	0	1
Darren Norris	1.78	11-1	13	12	5	3/2	0	67.0	54	26	17	14	44	14	0	4
Ryan Shindelus	1.94	3-0	9	2	1	1/1	0	21.2	17	11	6	12	27	1	1	1
Josh Ravin	2.50	4-2	9	8	2	0/1	1	33.2	26	13	12	11	28	3	2	2
Mike Moustakas	2.77	2-1	17	1	0	0/3	2	30.1	25	14	12	15	35	1	0	3
Bobby Coyle	4.57	3-0	4	2	0	0/1	0	7.2	6	5	5	4	8	1	0	3
Daniel Simmons	7.00	0-0	1	0	0	0/0	0	1.0	2	1	1	0	2	1	0	0
Total	1.99	29-4	33	33	10	11/5	4	204.0	71	77	58	68	193	27	3	14
Opponents	9.24	4-29	33	33	11	0/0	0	192.1	316	301	254	131	122	85	10	43

PB — Team (4), C. Najar 4. Pickoffs - Team (17), D. Norris 7, J. Ravin 4, J. O'Leary 4, T. Cassidy 2, Opp (2). SBA/ATT — C. Najar (7-12), J. O'Leary (3-3), D. Norris (2-3), T. Cassidy (1-2), M. Moustakas (1-2), J. Ravin (0-2), C. Anderson (1-1), R. Shindelus (1-1).

FIELDING											
(Sorted by Percentag	je)				Player	С	PO	Α	Ε	FLD%	
Player	C	1 31 0 0 0 6 0 4 1 0 3 0 0 1 0 0 1 153 7 1	0	0 0 0 0	FLD% 1.000 1.000 1.000 1.000 1.000 1.000	Mitul Patel	96	52	40	4	.958
Chazz Anderson	44					Oscar Gutierrez Josh Ravin Matt Dominguez JC Barker Darren Norris Ryan Shindelus Oliver Padre	79	79 31 17 5	44 11	4 1 6	.949 .941 .897
Bobby Coyle	31						17				
							58 1 <sup>-</sup>	11	41		
Jonathan O'Leary	6						24	19	2	3	.875
Kyle Barbato	5		1				16	2	11	3	.812
Nick Devian	3 1		0				3	0	2	1	.667
Daniel Simmons							0 0	0	0	.000	
Carlos Najar	161		.994	J. Mateko	0	0	0	0	.000		
Mike Moustakas	114	38	75	1	.991	Phil McManama	0	0	0	0	.000
Tom Cassidy	207	186	18	3	.986	i illi iviciviariama	U	U	U	O	.000
Andrew Baslow	36	32	3	1	.972	Total	901	612	261	28	.969
						Opponents	838	577	214	47	.944

DPs turned -- Team (21), Opponents (12).

# **Chancellor Facilities**



# $Record\,Book\,{\rm by\,the\,Numbers}$

D	atting Voor by Voor Loads	orc	1995	Fred Farzaneh	28 <b> </b>	HOME RUNS	S	
D	atting Year-by-Year Leade	312	1996	Joe Tillmon	42	1980	Not available	
AT-BATS			1997	Bryan Gant	42	1981	Steve Vincent	4
1980	Steve Chase	76		Tim Weigand	42	1982	Larry Beinfest	5
1981	Glen Braybrooks	88	1998	Bryan Gant	46	1983	Pete Kuld	3
	Reggie Lambert	88	1999	Matt Fisher	43	1984	Pete Kuld	3
1982	Bruce Ketring	87	2000	Gregg Wallis	35	1985	Marc Pfeiffer	4
1983	Sherman Webb	87	2001	Gregg Wallis	53	1986	Joel Wolfe	4
1984	Pete Kuld	83	2002	Jason Dominguez	46	1987	Joel Wolfe	4
1985	Chae-Ho Chong	94	2003	Keith Renno	52	1988	Joel Wolfe	3
1986	Robert Roseboro	87	2004	Willie Cabrera	72	1989	Rich Aude	6
1987	Rex McMackin	81	2005	Mike Moustakas	54	1990	Mitch Root	3
	Ty Powell	81	2000	Willow Woodstands	01	1991	Mitch Root	7
1988	Joel Wolfe	96				1992	David Stevenson	3
1989	Rich Aude	99	DOUBLES			1993	Bryan LaCour	4
1990	Scott Carpenter	102	1980	Not available		.,,,	Mark Lopez	4
1991	Nestor Martinez	92	1981	Glen Braybrooks	6	1994	Tony Montiel	2
1992	Mark Lopez	86	1982	Randy Levinson	6	1995	Fred Farzaneh	2
1993	Mark Lopez	103	1983	Keith Nicholson	13	1770	Dan Phillips	2
1994	Ray Daryabigi	117	1984	Bill Berry	6		Pat Rizzotti	2 2 2
1995	Fred Farzaneh	80		Pete Kuld	6		Jon Tucker	2
1996	Joe Tillmon	99	1985	Chae-Ho Chong	8	1996	Dan Phillips	8
1997	Bryan Gant	98		Marc Pfeiffer	8	1997	Tom Morefield	7
1998	Bryan Gant	111	1986	Robert Roseboro	9	1998	Tom Morefield	11
1999	Matt Fisher	108	1987	Rex McMackin	12	1999	Scott Sellz	7
2000	Gregg Wallis	90	1988	Joel Wolfe	8	1777	Jason Spector	7
2000		118	1989	Jason Evans	8	2000	Matt Fisher	6
2001	Gregg Wallis Brian Lee	101		Eric Johnson	8	2000	Brian Lee	7
2002	Keith Renno	117	1990	Nestor Martinez	12	2001	Jason Dominguez	8
2003	Jordan Sisson	117	1991	Adam Pearlman	13	2002	Jason Dominguez Jason Dominguez	9
2004	Willie Cabrera	132	1992	Mark Lopez	6	2003	Jason Dominguez Jordan Sisson	9
2004		112	1993	Bryan LaCour	16	2004	Willie Cabrera	11
2003	Mike Moustakas	112	1994	Bryan LaCour	9	2004	Mike Moustakas	12
			1995	Tony Ardito	10	2003	IVIIKė IVIOUSIAKAS	12
RUNS			1770	Jon Tucker	10			
1980	Steve Chase	20	1996	Mike Wexler	12	RUNS BATT		
	Craig Stevenson	20	1997	Greg Wold	12	1980	Craig Stevenson	19
1981	Reggie Lambert	23	1998	Bryan Gant	17		Ty Vanburkleo	19
1982	Bruce Ketring	36	1999	Matt Fisher	15	1981	Reggie Lambert	24
1983	Leo Lambert	21	2000	Matt Fisher	10	1982	Larry Beinfest	32
	Steve Reed	21	2000		10		Randy Levinson	32
1984	Pete Kuld	24	2001	Gregg Wallis		1983	Sherman Webb	20
1985	Glenn Stevenson	36	2002	Jason Dominguez	11	1984	Pete Kuld	21
1986	John Dunn	27	2002	Brian Lee	11	1985	Chae-Ho Chong	34
1987	John Dunn	33	2003	Jason Dominguez	11	1986	Robert Roseboro	27
	Joel Wolfe	33	2004	Jason Dominguez	18		Joel Wolfe	27
1988	Joel Wolfe	32	2005	Mike Moustakas	18	1987	Joel Wolfe	29
1989	Jason Evans	44				1988	Joel Wolfe	29
1990	Nestor Martinez	39	TRIPLES			1989	Rich Aude	29
1991	Mitch Root	41	1980	Not available		1990	Mitch Root	35
1992	Mark Lopez	27	1981	Reggie Lambert	4	1991	Nestor Martinez	33
1993	Bryan LaCour	39	1982	Bruce Ketring	3	1992	David Stevenson	23
1994	Rod Daryabigi	39	1983	Steve Reed	5	1993	Tony Montiel	30
1995	Joe Tillmon	25	1984	Pete Kuld	6	1994	Bryan LaCour	41
1996	Mike Wexler	38	1985	Juan Hernandez	4	1995	Fred Farzaneh	30
1997	Greg Wold	34		Marc Pfeiffer	4	1996	Joe Tillmon	34
	Bryan Gant	34	1986	Marcelino Mendoza	3	1997	David Sark	40
1998	Bryan Gant	51	1987	John Dunn	5	1998	Tom Morefield	46
1999	Matt Fisher	38	1988	John Haselbusch	2	1999	Matt Fisher	36
2000	Gregg Wallis	39		Art Lowe	2	2000	Matt Fisher	37
2001	Brian Lee	33		Ty Powell	2	2001	Jared Halpert	36
	Gregg Wallis	33		Joel Wolfe	2	2002	Jason Dominguez	38
2002	Brian Lee	34	1989	Kevin Chong	3	2003	Jason Dominguez	47
2003	Keith Renno	48		Jason Evans	3	2004	Matt Dominguez	65
2004	Willie Cabrera	60	1990	Mitch Root	5	2005	Mike Moustakas	51
2005	Mike Moustakas	52	1991	Mike Muir	4			
			1992	Mark Lopez	3	DACEC ON E	DALLE	
ште			1993	Tony Montiel	4	BASES ON E		16
HITS 1980	Craig Stevenson	28	1994	Bryan LaCour	3	1980 1981	Craig Stevenson Steve Vincent	15 19
			1774	Brandon Murphy	3			
1981 1982	Reggie Lambert Bruce Ketring	35 36	1995	Jon Tucker	4	1982 1983	Joe Gioia Leo Lambert	22 17
1982	Steve Reed	36 31	1996	Several with	1	1983	Jason Watt	16
1983	Pete Kuld		1997	Tim Weigand	3	1984	Bill Berry	
		33	1777	Greg Wold	3	1985 1986	Dave Maine	24 24
1985 1986	Glenn Stevenson Robert Roseboro	36 36	1998	Matt Fisher	6	1986	Rex McMackin	24 26
1986		36 40	1999	Jason Spector	4	1987		
1987	Rex McMackin		2000	Matt Fisher	3	1988	Rex McMackin Jason Evans	23 26
1988 1989	Joel Wolfe Rich Aude	39 45	2000	Brett Munson	3	1989	Mike Mancuso	26 32
1989			2001	Jared Halpert	4	1990		32 19
	Nestor Martinez	44	2001	Brett Munster	3	1771	Adam Pearlman	19
1991 1992	Mitch Root	44 29	2002		4	1992	Mitch Root	19 20
1772	Mark Lopez Eddie Ramos		2003	Jason Dominguez Willie Cabrera	3	1992	Mark Lopez Tony Montiel	20 25
1993	Bryan LaCour	29 43	2004	Willie Cabrera Mike Fernandez	3	1993	Bryan LaCour	25 24
1993	Bryan LaCour Bryan LaCour	43 51	2005	Andrew Baslow	4	1994	Jon Tucker	24 19
1774	DI YALI LACUUI	ונ	2000	ATICIEM DOSION	4	1770	JUIT TUCKET	17

# $Record\,Book$ by the Numbers

1996	Joe Tillmon	20	1989	Rich Aude	.455	Di	tahing Voor by Voor Loodo	ro.
1997	Danny Eisenberg	22	1990	Nestor Martinez	.423		ching Year-by-Year Leader	5
1998	Tom Morefield	25	1991	Mitch Root	.506	WINS		
1999	Jeff Spector	24	1992	David Stevenson	.407	1980	Glen Braybrooks	8
2000 2001	Jacob Ball Brian Lee	20 21	1993 1994	Bryan LaCour Bryan LaCour	.448 .481	1981	Glen Braybrooks	14
2001	Brett Munster	16	1994	Tony Ardito	.375	1982	Brian Wood	13
2003	Jason Dominguez	23	1996	Joe Tillmon	.424	1983 1984	Keith Nicholson Bill Berry	11 9
2003	Tom Cassidy	25	1997	David Sark	.456	1985	Will L'Heureux	10
2005	Matt Dominguez	21	1998	Tom Morefield	.453	1986	Mark Schauer	9
	3		1999	Steve Kracow	.493	1987	Pierre Amado	7
STOLEN BA	SFS		2000	Brian Lee	.436	1988	Pierre Amado	10
1980	Usher Barnum	11	2001	Gregg Wallis	.449	1989	Derek Wallace	9
1981	Reggie Lambert	20	2002	Jason Dominguez	.465	1990	Reed McMackin	12
1982	Bruce Ketring	21	2003	Jason Dominguez	.449	1991	Anthony Moreno	6
	Richard Simen	21	2004 2005	Willie Cabrera Mike Moustakas	.545		Brandon Nickens	6
1983	Leo Lambert	29	2005	IVIIKė IVIOUSTAKAS	.482	1992	Brandon Nickens	7
1984	Glen Stevenson	25				1993	Jim DeBiase	12
1985	Chae-Ho Chong	29		PERCENTAGE		1994	Jim DeBiase	10
1986	Brent Ruedy	21	1980	Not available		1995	Fred Farzaneh Harry Kenoi	6 6
1987 1988	Joel Wolfe Joel Wolfe	21 22	1981 1982	Reggie Lambert	.557 .563	1996	Andrew Silver	7
1988	Jason Evans	22 27	1982	Bruce Ketring Steve Reed	.610	1770	Greg Wold	7
1909	Scott Carpenter	10	1983	Pete Kuld	.687	1997	Ismael Marin	10
1770	Nick Simpson	10	1985	Marc Pfeiffer	.656	1998	Mike Kunes	12
1991	Thurman Williams	12	1986	Joel Wolfe	.585	1999	Mike Kunes	13
1992	Matt LaCour	5	1987	Joel Wolfe	.835	2000	Joe Guntz	11
1993	Mark Lopez	11	1988	Rex McMackin	.625	2001	Joe Guntz	14
1994	Bryan LaCour	17	1989	Rich Aude	.717	2002	Justin Cassel	10
1995	Kirby Faciane	6	1990	Mitch Root	.622	2003	Justin Cassel	15
1996	Joe Tillmon	12	1991	Mitch Root	.873	2004	Jason Dominguez	13
1997	Tim Weigand	16	1992	David Stevenson	.610	2005	Darren Norris	11
1998	Bryan Gant	27	1993	Bryan LaCour	.774			
1999	Chad Redfern	14	1994	Bryan LaCour	.651	WINNING P	ERCENTAGE	
2000	Matt Fisher	10	1995	Jon Tucker	.699	(Minimum 8	decisions)	
0004	Gregg Wallis	10	1996	Danny Phillips	.812	1980	Glen Braybrooks (8-0)	1.000
2001	Gregg Wallis	11	1997	Tom Morefield	.945	1981	Glen Braybrooks (14-3)	.824
2002	Jason Dominguez	10	1998	Tom Morefield	.883	1982	Brian Wood (13-2)	.867
2002	Keith Renno	10	1999 2000	Steve Kracow Matt Fisher	.760 .882	1983	Keith Nicholson (11-2)	.846
2003 2004	Keith Renno Jason Dominguez	14 13	2000	Brian Lee	.676	1984	Bill Berry (9-3)	.750
2004	J.C. Barker	13	2001	Jason Dominguez	.818	1985	Will L'Heureux (10-0)	1.000
2003	J.C. Dai Kei	" "	2002	Jason Dominguez  Jason Dominguez		1986	Mark Schauer (9-1)	.900
TOTAL DAG	50				.879 924	1987	Jeff Rubenstein (6-2)	.750
TOTAL BAS			2004	Willie Cabrera	.924	1988	Pierre Amado (10-1)	.909
1980	Not available	40				1988 1989	Pierre Amado (10-1) Reed McMackin (8-2)	.909 .800
1980 1981	Not available Reggie Lambert	49	2004 2005	Willie Cabrera Mike Moustakas	.924	1988 1989 1990	Pierre Amado (10-1) Reed McMackin (8-2) Reed McMackin (12-2)	.909 .800 .857
1980 1981 1982	Not available Reggie Lambert Bruce Ketring	49	2004 2005 <b>ON-BASE P</b>	Willie Cabrera Mike Moustakas ERCENTAGE	.924	1988 1989 1990 1991	Pierre Amado (10-1) Reed McMackin (8-2) Reed McMackin (12-2) Brandon Nickens (6-2)	.909 .800 .857 .750
1980 1981 1982 1983	Not available Reggie Lambert Bruce Ketring Steve Reed	49 50	2004 2005 <b>ON-BASE P</b> (1980-1993	Willie Cabrera Mike Moustakas ERCENTAGE not available)	.924 1.000	1988 1989 1990 1991 1992	Pierre Amado (10-1) Reed McMackin (8-2) Reed McMackin (12-2) Brandon Nickens (6-2) Brandon Nickens (7-3)	.909 .800 .857 .750 .700
1980 1981 1982 1983 1984	Not available Reggie Lambert Bruce Ketring Steve Reed Pete Kuld	49 50 57	2004 2005 <b>ON-BASE P</b> (1980-1993 1994	Willie Cabrera Mike Moustakas  ERCENTAGE not available) Bryan LaCour	.924 1.000	1988 1989 1990 1991 1992 1993	Pierre Amado (10-1) Reed McMackin (8-2) Reed McMackin (12-2) Brandon Nickens (6-2) Brandon Nickens (7-3) Jim DeBiase (12-4)	.909 .800 .857 .750
1980 1981 1982 1983 1984 1985	Not available Reggie Lambert Bruce Ketring Steve Reed	49 50 57 61	2004 2005 <b>ON-BASE P</b> (1980-1993 1994 1995	Willie Cabrera Mike Moustakas  ERCENTAGE not available) Bryan LaCour Tony Ardito	.924 1.000 .586 .526	1988 1989 1990 1991 1992	Pierre Amado (10-1) Reed McMackin (8-2) Reed McMackin (12-2) Brandon Nickens (6-2) Brandon Nickens (7-3) Jim DeBiase (12-4) Jim DeBiase (10-1)	.909 .800 .857 .750 .700 .750
1980 1981 1982 1983 1984	Not available Reggie Lambert Bruce Ketring Steve Reed Pete Kuld Marc Pfeiffer	49 50 57	2004 2005 <b>ON-BASE P</b> (1980-1993 1994	Willie Cabrera Mike Moustakas  ERCENTAGE not available) Bryan LaCour Tony Ardito Danny Phillips	.924 1.000 .586 .526 .604	1988 1989 1990 1991 1992 1993 1994	Pierre Amado (10-1) Reed McMackin (8-2) Reed McMackin (12-2) Brandon Nickens (6-2) Brandon Nickens (7-3) Jim DeBiase (12-4)	.909 .800 .857 .750 .700 .750
1980 1981 1982 1983 1984 1985 1986	Not available Reggie Lambert Bruce Ketring Steve Reed Pete Kuld Marc Pfeiffer Robert Roseboro	49 50 57 61 49	2004 2005 <b>ON-BASE P</b> (1980-1993 1994 1995 1996	Willie Cabrera Mike Moustakas  ERCENTAGE not available) Bryan LaCour Tony Ardito	.924 1.000 .586 .526	1988 1989 1990 1991 1992 1993 1994 1995	Pierre Amado (10-1) Reed McMackin (8-2) Reed McMackin (12-2) Brandon Nickens (6-2) Brandon Nickens (7-3) Jim DeBiase (12-4) Jim DeBiase (10-1) Fred Farzaneh (6-2)	.909 .800 .857 .750 .700 .750 .909
1980 1981 1982 1983 1984 1985 1986 1987	Not available Reggie Lambert Bruce Ketring Steve Reed Pete Kuld Marc Pfeiffer Robert Roseboro Joel Wolfe	49 50 57 61 49 66	2004 2005 <b>ON-BASE P</b> (1980-1993 1994 1995 1996	Willie Cabrera Mike Moustakas  ERCENTAGE not available) Bryan LaCour Tony Ardito Danny Phillips Danny Eisenberg	.586 .526 .604	1988 1989 1990 1991 1992 1993 1994 1995 1996 1997 1998	Pierre Amado (10-1) Reed McMackin (8-2) Reed McMackin (12-2) Brandon Nickens (6-2) Brandon Nickens (7-3) Jim DeBiase (12-4) Jim DeBiase (10-1) Fred Farzaneh (6-2) Greg Wold (7-2)	.909 .800 .857 .750 .700 .750 .909 .755 .778 .909
1980 1981 1982 1983 1984 1985 1986 1987 1988 1989	Not available Reggie Lambert Bruce Ketring Steve Reed Pete Kuld Marc Pfeiffer Robert Roseboro Joel Wolfe Joel Wolfe	49 50 57 61 49 66 57 71 64	2004 2005 <b>ON-BASE P</b> (1980-1993 1994 1995 1996 1997	Willie Cabrera Mike Moustakas  ERCENTAGE not available) Bryan LaCour Tony Ardito Danny Phillips Danny Eisenberg Greg Wold Tom Morefield Charles Kenny	.924 1.000 .586 .526 .604 .621 .636 .580	1988 1989 1990 1991 1992 1993 1994 1995 1996 1997 1998 1999	Pierre Amado (10-1) Reed McMackin (8-2) Reed McMackin (12-2) Brandon Nickens (6-2) Brandon Nickens (7-3) Jim DeBiase (12-4) Jim DeBiase (10-1) Fred Farzaneh (6-2) Greg Wold (7-2) Ismael Marin (10-1) Mike Kunes (12-2) Ryan Robbins (8-0)	.909 .800 .857 .750 .750 .750 .909 .750 .778 .909 .857
1980 1981 1982 1983 1984 1985 1986 1987 1988 1989 1990 1991	Not available Reggie Lambert Bruce Ketring Steve Reed Pete Kuld Marc Pfeiffer Robert Roseboro Joel Wolfe Joel Wolfe Rich Aude Nestor Martinez Mitch Root	49 50 57 61 49 66 57 71 64 76	2004 2005 <b>ON-BASE P</b> (1980-1993 1994 1995 1996 1997 1998 1999 2000	Willie Cabrera Mike Moustakas  ERCENTAGE not available) Bryan LaCour Tony Ardito Danny Phillips Danny Eisenberg Greg Wold Tom Morefield Charles Kenny Matt Fisher	.924 1.000 .586 .526 .604 .621 .636 .580 .539	1988 1989 1990 1991 1992 1993 1994 1995 1996 1997 1998 1999 2000	Pierre Amado (10-1) Reed McMackin (8-2) Reed McMackin (12-2) Brandon Nickens (6-2) Brandon Nickens (7-3) Jim DeBiase (12-4) Jim DeBiase (10-1) Fred Farzaneh (6-2) Greg Wold (7-2) Ismael Marin (10-1) Mike Kunes (12-2) Ryan Robbins (8-0) Joe Guntz (11-0)	.909 .800 .857 .750 .700 .755 .909 .750 .778 .909 .857 1.000
1980 1981 1982 1983 1984 1985 1986 1987 1988 1989 1990 1991 1992	Not available Reggie Lambert Bruce Ketring Steve Reed Pete Kuld Marc Pfeiffer Robert Roseboro Joel Wolfe Joel Wolfe Rich Aude Nestor Martinez Mitch Root Mark Lopez	49 50 57 61 49 66 57 71 64 76 47	2004 2005 <b>ON-BASE P</b> (1980-1993 1994 1995 1996 1997 1998 1999 2000 2001	Willie Cabrera Mike Moustakas  ERCENTAGE not available) Bryan LaCour Tony Ardito Danny Phillips Danny Eisenberg Greg Wold Tom Morefield Charles Kenny Matt Fisher Danny Dominguez	.586 .526 .604 .621 .636 .580 .539	1988 1989 1990 1991 1992 1993 1994 1995 1996 1997 1998 1999 2000 2001	Pierre Amado (10-1) Reed McMackin (8-2) Reed McMackin (12-2) Brandon Nickens (6-2) Brandon Nickens (7-3) Jim DeBiase (12-4) Jim DeBiase (10-1) Fred Farzaneh (6-2) Greg Wold (7-2) Ismael Marin (10-1) Mike Kunes (12-2) Ryan Robbins (8-0) Joe Guntz (11-0) Joe Guntz (14-0)	.909 .800 .857 .750 .700 .750 .909 .750 .778 .909 .857 1.000 1.000
1980 1981 1982 1983 1984 1985 1986 1987 1988 1989 1990 1991 1992 1993	Not available Reggie Lambert Bruce Ketring Steve Reed Pete Kuld Marc Pfeiffer Robert Roseboro Joel Wolfe Joel Wolfe Rich Aude Nestor Martinez Mitch Root Mark Lopez Bryan LaCour	49 50 57 61 49 66 57 71 64 76 47	2004 2005 <b>ON-BASE P</b> (1980-1993 1994 1995 1996 1997 1998 1999 2000 2001 2002	Willie Cabrera Mike Moustakas  ERCENTAGE not available) Bryan LaCour Tony Ardito Danny Phillips Danny Eisenberg Greg Wold Tom Morefield Charles Kenny Matt Fisher Danny Dominguez Jason Dominguez	.586 .526 .604 .621 .636 .580 .539 .543	1988 1989 1990 1991 1992 1993 1994 1995 1996 1997 1998 1999 2000 2001 2002	Pierre Amado (10-1) Reed McMackin (8-2) Reed McMackin (12-2) Brandon Nickens (6-2) Brandon Nickens (7-3) Jim DeBiase (12-4) Jim DeBiase (10-1) Fred Farzaneh (6-2) Greg Wold (7-2) Ismael Marin (10-1) Mike Kunes (12-2) Ryan Robbins (8-0) Joe Guntz (11-0) Justin Cassel (10-2)	.909 .800 .857 .750 .700 .750 .909 .750 .778 .909 .857 1.000 1.000
1980 1981 1982 1983 1984 1985 1986 1987 1988 1989 1990 1991 1992 1993 1994	Not available Reggie Lambert Bruce Ketring Steve Reed Pete Kuld Marc Pfeiffer Robert Roseboro Joel Wolfe Joel Wolfe Rich Aude Nestor Martinez Mitch Root Mark Lopez Bryan LaCour Bryan LaCour	49 50 57 61 49 66 57 71 64 76 47 72 69	2004 2005 <b>ON-BASE P</b> (1980-1993 1994 1995 1996 1997 1998 1999 2000 2001 2002 2003	Willie Cabrera Mike Moustakas  ERCENTAGE not available) Bryan LaCour Tony Ardito Danny Phillips Danny Eisenberg Greg Wold Tom Morefield Charles Kenny Matt Fisher Danny Dominguez Jason Dominguez Jason Dominguez	.586 .526 .604 .621 .636 .580 .539 .543 .517	1988 1989 1990 1991 1992 1993 1994 1995 1996 1997 1998 1999 2000 2001	Pierre Amado (10-1) Reed McMackin (8-2) Reed McMackin (12-2) Brandon Nickens (6-2) Brandon Nickens (6-2) Brandon Nickens (7-3) Jim DeBiase (10-1) Fred Farzaneh (6-2) Greg Wold (7-2) Ismael Marin (10-1) Mike Kunes (12-2) Ryan Robbins (8-0) Joe Guntz (11-0) Joe Guntz (14-0) Justin Cassel (10-2) Justin Cassel (15-0)	.909 .800 .857 .750 .700 .750 .909 .755 .778 .909 .857 1.000 1.000
1980 1981 1982 1983 1984 1985 1986 1987 1988 1989 1990 1991 1992 1993 1994 1995	Not available Reggie Lambert Bruce Ketring Steve Reed Pete Kuld Marc Pfeiffer Robert Roseboro Joel Wolfe Joel Wolfe Rich Aude Nestor Martinez Mitch Root Mark Lopez Bryan LaCour Jon Tucker	49 50 57 61 49 66 57 71 64 76 47 72 69 51	2004 2005 <b>ON-BASE P</b> (1980-1993 1994 1995 1996 1997 1998 1999 2000 2001 2002 2003 2004	Willie Cabrera Mike Moustakas  ERCENTAGE not available) Bryan LaCour Tony Ardito Danny Phillips Danny Eisenberg Greg Wold Tom Morefield Charles Kenny Matt Fisher Danny Dominguez Jason Dominguez Jason Dominguez Willie Cabrera	.586 .526 .604 .621 .636 .580 .539 .543 .517 .549	1988 1989 1990 1991 1992 1993 1994 1995 1996 1997 1998 1999 2000 2001 2002 2003	Pierre Amado (10-1) Reed McMackin (8-2) Reed McMackin (12-2) Brandon Nickens (6-2) Brandon Nickens (6-2) Brandon Nickens (7-3) Jim DeBiase (12-4) Jim DeBiase (10-1) Fred Farzaneh (6-2) Greg Wold (7-2) Ismael Marin (10-1) Mike Kunes (12-2) Ryan Robbins (8-0) Joe Guntz (11-0) Joe Guntz (14-0) Justin Cassel (15-0) Jason Dominguez (11-0)	.909 .800 .857 .750 .700 .750 .909 .755 .778 .909 .857 1.000 1.000 .833 1.000
1980 1981 1982 1983 1984 1985 1986 1987 1988 1989 1990 1991 1992 1993 1994 1995 1996	Not available Reggie Lambert Bruce Ketring Steve Reed Pete Kuld Marc Pfeiffer Robert Roseboro Joel Wolfe Joel Wolfe Rich Aude Nestor Martinez Mitch Root Mark Lopez Bryan LaCour Jon Tucker Danny Phillips	49 50 57 61 49 66 57 71 64 76 47 72 69 51 69	2004 2005 <b>ON-BASE P</b> (1980-1993 1994 1995 1996 1997 1998 1999 2000 2001 2002 2003	Willie Cabrera Mike Moustakas  ERCENTAGE not available) Bryan LaCour Tony Ardito Danny Phillips Danny Eisenberg Greg Wold Tom Morefield Charles Kenny Matt Fisher Danny Dominguez Jason Dominguez Jason Dominguez	.586 .526 .604 .621 .636 .580 .539 .543 .517	1988 1989 1990 1991 1992 1993 1994 1995 1996 1997 1998 1999 2000 2001 2002	Pierre Amado (10-1) Reed McMackin (8-2) Reed McMackin (12-2) Brandon Nickens (6-2) Brandon Nickens (6-2) Brandon Nickens (7-3) Jim DeBiase (12-4) Jim DeBiase (10-1) Fred Farzaneh (6-2) Greg Wold (7-2) Ismael Marin (10-1) Mike Kunes (12-2) Ryan Robbins (8-0) Joe Guntz (11-0) Joe Guntz (14-0) Justin Cassel (10-2) Justin Cassel (15-0) Jason Dominguez (11-0) Jason Dominguez (13-0)	.909 .800 .857 .750 .700 .750 .909 .758 .909 .857 1.000 1.000 1.000 8.33 1.000 1.000
1980 1981 1982 1983 1984 1985 1986 1987 1988 1989 1990 1991 1992 1993 1994 1995 1996 1997	Not available Reggie Lambert Bruce Ketring Steve Reed Pete Kuld Marc Pfeiffer Robert Roseboro Joel Wolfe Joel Wolfe Rich Aude Nestor Martinez Mitch Root Mark Lopez Bryan LaCour Bryan LaCour Jon Tucker Danny Phillips Greg Wold	49 50 57 61 49 66 57 71 64 76 47 72 69 51 69 64	2004 2005 <b>ON-BASE P</b> (1980-1993 1994 1995 1996 1997 1998 1999 2000 2001 2002 2003 2004 2005	Willie Cabrera Mike Moustakas  ERCENTAGE not available) Bryan LaCour Tony Ardito Danny Phillips Danny Eisenberg Greg Wold Tom Morefield Charles Kenny Matt Fisher Danny Dominguez Jason Dominguez Willie Cabrera Carlos Najar	.586 .526 .604 .621 .636 .580 .539 .543 .517 .549	1988 1989 1990 1991 1992 1993 1994 1995 1996 1997 1998 1999 2000 2001 2002 2003	Pierre Amado (10-1) Reed McMackin (8-2) Reed McMackin (12-2) Brandon Nickens (6-2) Brandon Nickens (6-2) Brandon Nickens (7-3) Jim DeBiase (10-1) Fred Farzaneh (6-2) Greg Wold (7-2) Ismael Marin (10-1) Mike Kunes (12-2) Ryan Robbins (8-0) Joe Guntz (11-0) Joe Guntz (14-0) Justin Cassel (10-2) Justin Cassel (15-0) Jason Dominguez (11-0) Jake Norton (11-0)	.909 .800 .857 .750 .700 .750 .909 .750 .778 .909 .857 1.000 1.000 1.000 .833 1.000 1.000
1980 1981 1982 1983 1984 1985 1986 1987 1988 1989 1990 1991 1992 1993 1994 1995 1996 1997 1998	Not available Reggie Lambert Bruce Ketring Steve Reed Pete Kuld Marc Pfeiffer Robert Roseboro Joel Wolfe Joel Wolfe Rich Aude Nestor Martinez Mitch Root Mark Lopez Bryan LaCour Bryan LaCour Jon Tucker Danny Phillips Greg Wold Tom Morefield	49 50 57 61 49 66 57 71 64 76 47 72 69 51 69 64 90	2004 2005 <b>ON-BASE P</b> (1980-1993 1994 1995 1996 1997 1998 1999 2000 2001 2002 2003 2004 2005	Willie Cabrera Mike Moustakas  ERCENTAGE not available) Bryan LaCour Tony Ardito Danny Phillips Danny Eisenberg Greg Wold Tom Morefield Charles Kenny Matt Fisher Danny Dominguez Jason Dominguez Willie Cabrera Carlos Najar	.586 .526 .604 .621 .636 .580 .539 .543 .517 .549	1988 1989 1990 1991 1992 1993 1994 1995 1996 1997 1998 1999 2000 2001 2002 2003	Pierre Amado (10-1) Reed McMackin (8-2) Reed McMackin (12-2) Brandon Nickens (6-2) Brandon Nickens (6-2) Brandon Nickens (7-3) Jim DeBiase (12-4) Jim DeBiase (10-1) Fred Farzaneh (6-2) Greg Wold (7-2) Ismael Marin (10-1) Mike Kunes (12-2) Ryan Robbins (8-0) Joe Guntz (11-0) Joe Guntz (14-0) Justin Cassel (10-2) Justin Cassel (15-0) Jason Dominguez (11-0) Jason Dominguez (13-0)	.909 .800 .857 .750 .700 .750 .909 .758 .909 .857 1.000 1.000 1.000 8.33 1.000 1.000
1980 1981 1982 1983 1984 1985 1986 1987 1988 1989 1990 1991 1992 1993 1994 1995 1996 1997 1998	Not available Reggie Lambert Bruce Ketring Steve Reed Pete Kuld Marc Pfeiffer Robert Roseboro Joel Wolfe Joel Wolfe Rich Aude Nestor Martinez Mitch Root Mark Lopez Bryan LaCour Bryan LaCour Jon Tucker Danny Phillips Greg Wold Tom Morefield Matt Fisher	49 50 57 61 49 66 57 71 64 76 47 72 69 51 69 64 90 73	2004 2005 <b>ON-BASE P</b> (1980-1993 1994 1995 1996 1997 1998 1999 2000 2001 2002 2003 2004 2005 <b>SACRIFICE</b> (1980-1993	Willie Cabrera Mike Moustakas  ERCENTAGE not available) Bryan LaCour Tony Ardito Danny Phillips Danny Eisenberg Greg Wold Tom Morefield Charles Kenny Matt Fisher Danny Dominguez Jason Dominguez Villie Cabrera Carlos Najar	.924 1.000 .586 .526 .604 .621 .636 .580 .539 .543 .517 .549 .591	1988 1989 1990 1991 1992 1993 1994 1995 1996 1997 1998 1999 2000 2001 2002 2003 2004	Pierre Amado (10-1) Reed McMackin (8-2) Reed McMackin (12-2) Brandon Nickens (6-2) Brandon Nickens (6-2) Brandon Nickens (7-3) Jim DeBiase (10-1) Fred Farzaneh (6-2) Greg Wold (7-2) Ismael Marin (10-1) Mike Kunes (12-2) Ryan Robbins (8-0) Joe Guntz (11-0) Joe Guntz (14-0) Justin Cassel (10-2) Justin Cassel (15-0) Jason Dominguez (11-0) Jake Norton (11-0)	.909 .800 .857 .750 .700 .750 .909 .750 .778 .909 .857 1.000 1.000 1.000 .833 1.000 1.000
1980 1981 1982 1983 1984 1985 1986 1987 1988 1989 1990 1991 1992 1993 1994 1995 1996 1997 1998	Not available Reggie Lambert Bruce Ketring Steve Reed Pete Kuld Marc Pfeiffer Robert Roseboro Joel Wolfe Joel Wolfe Rich Aude Nestor Martinez Mitch Root Mark Lopez Bryan LaCour Bryan LaCour Jon Tucker Danny Phillips Greg Wold Tom Morefield	49 50 57 61 49 66 57 71 64 76 47 72 69 51 69 64 90	2004 2005 <b>ON-BASE P</b> (1980-1993 1994 1995 1996 1997 1998 2000 2001 2002 2003 2004 2005 <b>SACRIFICE</b> (1980-1993 1994	Willie Cabrera Mike Moustakas  ERCENTAGE not available) Bryan LaCour Tony Ardito Danny Phillips Danny Eisenberg Greg Wold Tom Morefield Charles Kenny Matt Fisher Danny Dominguez Jason Dominguez Jason Dominguez Willie Cabrera Carlos Najar	.924 1.000 .586 .526 .604 .621 .636 .580 .539 .543 .517 .549 .591	1988 1989 1990 1991 1992 1993 1994 1995 1996 1997 1998 1999 2000 2001 2002 2003 2004 2005	Pierre Amado (10-1) Reed McMackin (8-2) Reed McMackin (12-2) Brandon Nickens (6-2) Brandon Nickens (6-2) Brandon Nickens (7-3) Jim DeBiase (12-4) Jim DeBiase (10-1) Fred Farzaneh (6-2) Greg Wold (7-2) Ismael Marin (10-1) Mike Kunes (12-2) Ryan Robbins (8-0) Joe Guntz (11-0) Joe Guntz (14-0) Justin Cassel (10-2) Justin Cassel (15-0) Jason Dominguez (11-0) Jason Dominguez (13-0) Jake Norton (11-0) Darren Norris (11-1)	.909 .800 .857 .750 .700 .750 .909 .755 .778 .909 .857 1.000 1.000 1.000 1.000 1.000 1.000
1980 1981 1982 1983 1984 1985 1986 1987 1988 1989 1990 1991 1992 1993 1994 1995 1996 1997 1998	Not available Reggie Lambert Bruce Ketring Steve Reed Pete Kuld Marc Pfeiffer Robert Roseboro Joel Wolfe Joel Wolfe Rich Aude Nestor Martinez Mitch Root Mark Lopez Bryan LaCour Bryan LaCour Jon Tucker Danny Phillips Greg Wold Tom Morefield Matt Fisher Matt Fisher Brian Lee	49 50 57 61 49 66 57 71 64 76 47 72 69 51 69 64 90 73 67	2004 2005 <b>ON-BASE P</b> (1980-1993 1994 1995 1996 1997 1998 1999 2000 2001 2002 2003 2004 2005 <b>SACRIFICE</b> (1980-1993 1994	Willie Cabrera Mike Moustakas  ERCENTAGE not available) Bryan LaCour Tony Ardito Danny Phillips Danny Eisenberg Greg Wold Tom Morefield Charles Kenny Matt Fisher Danny Dominguez Jason Dominguez Jason Dominguez Willie Cabrera Carlos Najar  S not available) Ray Daryabigi Fred Farzaneh	.924 1.000 .586 .526 .604 .621 .636 .580 .539 .543 .517 .549 .591 .562	1988 1989 1990 1990 1991 1992 1993 1994 1995 1996 1997 1998 1999 2000 2001 2002 2003 2004 2005 <b>SAVES</b> 1980	Pierre Amado (10-1) Reed McMackin (8-2) Reed McMackin (12-2) Brandon Nickens (6-2) Brandon Nickens (6-2) Brandon Nickens (7-3) Jim DeBiase (12-4) Jim DeBiase (10-1) Fred Farzaneh (6-2) Greg Wold (7-2) Ismael Marin (10-1) Mike Kunes (12-2) Ryan Robbins (8-0) Joe Guntz (11-0) Joe Guntz (14-0) Justin Cassel (10-2) Justin Cassel (10-2) Justin Cassel (15-0) Jason Dominguez (11-0) Jason Dominguez (13-0) Jake Norton (11-1) Gene Lambert	.909 .800 .857 .750 .700 .750 .909 .778 .909 .857 1.000 1.000 1.000 1.000 1.000 1.000 1.000
1980 1981 1982 1983 1984 1985 1986 1987 1988 1989 1990 1991 1992 1993 1994 1995 1996 1997 1998 1999 2000 2001	Not available Reggie Lambert Bruce Ketring Steve Reed Pete Kuld Marc Pfeiffer Robert Roseboro Joel Wolfe Joel Wolfe Rich Aude Nestor Martinez Mitch Root Mark Lopez Bryan LaCour Jon Tucker Danny Phillips Greg Wold Tom Morefield Matt Fisher	49 50 57 61 49 66 57 71 64 76 47 72 69 51 69 64 90 73 67 73	2004 2005 <b>ON-BASE P</b> (1980-1993 1994 1995 1996 1997 1998 2000 2001 2002 2003 2004 2005 <b>SACRIFICE</b> (1980-1993 1994	Willie Cabrera Mike Moustakas  ERCENTAGE not available) Bryan LaCour Tony Ardito Danny Phillips Danny Eisenberg Greg Wold Tom Morefield Charles Kenny Matt Fisher Danny Dominguez Jason Dominguez Jason Dominguez Willie Cabrera Carlos Najar  S not available) Ray Daryabigi Fred Farzaneh Micah Berger	.924 1.000 .586 .526 .604 .621 .636 .580 .539 .543 .517 .549 .591 .562	1988 1989 1990 1991 1992 1993 1994 1995 1996 1997 1998 1999 2000 2001 2002 2003 2004 2005 <b>SAVES</b> 1980 1981	Pierre Amado (10-1) Reed McMackin (8-2) Reed McMackin (12-2) Brandon Nickens (6-2) Brandon Nickens (6-2) Brandon Nickens (7-3) Jim DeBiase (12-4) Jim DeBiase (10-1) Fred Farzaneh (6-2) Greg Wold (7-2) Ismael Marin (10-1) Mike Kunes (12-2) Ryan Robbins (8-0) Joe Guntz (11-0) Joe Guntz (14-0) Justin Cassel (10-2) Justin Cassel (10-2) Justin Cassel (10-0) Jason Dominguez (11-0) Jason Dominguez (13-0) Jake Norton (11-0) Darren Norris (11-1)	.909 .800 .857 .750 .700 .750 .909 .778 .909 .857 1.000 1.000 1.000 1.000 1.000 1.000 1.000
1980 1981 1982 1983 1984 1985 1986 1987 1988 1989 1990 1991 1992 1993 1994 1995 1996 1997 1997 1998 1999 2000 2001 2002	Not available Reggie Lambert Bruce Ketring Steve Reed Pete Kuld Marc Pfeiffer Robert Roseboro Joel Wolfe Joel Wolfe Rich Aude Nestor Martinez Mitch Root Mark Lopez Bryan LaCour Bryan LaCour Jon Tucker Danny Phillips Greg Wold Tom Morefield Matt Fisher Matt Fisher Brian Lee Jason Dominguez	49 50 57 61 49 66 57 71 64 76 47 72 69 51 69 64 90 73 67 73 81	2004 2005 <b>ON-BASE P</b> (1980-1993 1994 1995 1996 1997 1998 1999 2000 2001 2002 2003 2004 2005 <b>SACRIFICE</b> (1980-1993 1994	Willie Cabrera Mike Moustakas  ERCENTAGE not available) Bryan LaCour Tony Ardito Danny Phillips Danny Eisenberg Greg Wold Tom Morefield Charles Kenny Matt Fisher Danny Dominguez Jason Dominguez Jason Dominguez Willie Cabrera Carlos Najar  S not available) Ray Daryabigi Fred Farzaneh Micah Berger Matt Evanson	.924 1.000 .586 .526 .604 .621 .636 .580 .539 .543 .517 .549 .591 .562	1988 1989 1990 1990 1991 1992 1993 1994 1995 1996 1997 1998 1999 2000 2001 2002 2003 2004 2005 <b>SAVES</b> 1980	Pierre Amado (10-1) Reed McMackin (8-2) Reed McMackin (12-2) Brandon Nickens (6-2) Brandon Nickens (6-2) Brandon Nickens (7-3) Jim DeBiase (10-1) Fred Farzaneh (6-2) Greg Wold (7-2) Ismael Marin (10-1) Mike Kunes (12-2) Ryan Robbins (8-0) Joe Guntz (11-0) Joe Guntz (14-0) Justin Cassel (10-2) Justin Cassel (15-0) Jason Dominguez (13-0) Jake Norton (11-0) Darren Norris (11-1)  Gene Lambert Reggie Lambert Keith Nicholson	.909 .800 .857 .750 .700 .750 .909 .755 .778 .909 .857 1.000 1.000 1.000 1.000 1.000 1.000
1980 1981 1982 1983 1984 1985 1986 1987 1988 1989 1990 1991 1992 1993 1994 1995 1996 1997 1998 1999 2000 2001 2002 2003	Not available Reggie Lambert Bruce Ketring Steve Reed Pete Kuld Marc Pfeiffer Robert Roseboro Joel Wolfe Joel Wolfe Rich Aude Nestor Martinez Mitch Root Mark Lopez Bryan LaCour Bryan LaCour Jon Tucker Danny Phillips Greg Wold Tom Morefield Matt Fisher Matt Fisher Brian Lee Jason Dominguez Jason Dominguez	49 50 57 61 49 66 57 71 64 76 47 72 69 51 69 64 90 73 67 73 81	2004 2005 <b>ON-BASE P</b> (1980-1993 1994 1995 1996 1997 1998 1999 2000 2001 2002 2003 2004 2005 <b>SACRIFICE</b> (1980-1993 1996	Willie Cabrera Mike Moustakas  ERCENTAGE not available) Bryan LaCour Tony Ardito Danny Phillips Danny Eisenberg Greg Wold Tom Morefield Charles Kenny Matt Fisher Danny Dominguez Jason Dominguez Jason Dominguez Villie Cabrera Carlos Najar  S not available) Ray Daryabigi Fred Farzaneh Micah Berger Matt Evanson David Sark	.924 1.000 .586 .526 .604 .621 .636 .580 .539 .543 .517 .549 .591 .562	1988 1989 1990 1991 1992 1993 1994 1995 1996 1997 1998 1999 2000 2001 2002 2003 2004 2005 <b>SAVES</b> 1980 1981 1982	Pierre Amado (10-1) Reed McMackin (8-2) Reed McMackin (12-2) Brandon Nickens (6-2) Brandon Nickens (6-2) Brandon Nickens (7-3) Jim DeBiase (12-4) Jim DeBiase (10-1) Fred Farzaneh (6-2) Greg Wold (7-2) Ismael Marin (10-1) Mike Kunes (12-2) Ryan Robbins (8-0) Joe Guntz (11-0) Joe Guntz (14-0) Justin Cassel (10-2) Justin Cassel (15-0) Jason Dominguez (11-0) Jason Dominguez (13-0) Jake Norton (11-0) Darren Norris (11-1)  Gene Lambert Reggie Lambert Keith Nicholson Brian Wood	.909 .800 .857 .750 .700 .750 .909 .778 .909 .857 1.000 1.000 1.000 1.000 1.000 1.000 1.000
1980 1981 1982 1983 1984 1985 1986 1987 1988 1989 1990 1991 1992 1993 1994 1995 1996 1997 1998 1999 2000 2001 2002 2003 2004	Not available Reggie Lambert Bruce Ketring Steve Reed Pete Kuld Marc Pfeiffer Robert Roseboro Joel Wolfe Joel Wolfe Rich Aude Nestor Martinez Mitch Root Mark Lopez Bryan LaCour Bryan LaCour Jon Tucker Danny Phillips Greg Wold Tom Morefield Matt Fisher Matt Fisher Brian Lee Jason Dominguez Willie Cabrera	49 50 57 61 49 66 57 71 64 76 47 72 69 64 90 73 67 73 81 94 122	2004 2005 <b>ON-BASE P</b> (1980-1993 1994 1995 1996 1997 1998 1999 2000 2001 2002 2003 2004 2005 <b>SACRIFICE</b> (1980-1993 1996	Willie Cabrera Mike Moustakas  ERCENTAGE not available) Bryan LaCour Tony Ardito Danny Phillips Danny Eisenberg Greg Wold Tom Morefield Charles Kenny Matt Fisher Danny Dominguez Jason Dominguez Jason Dominguez Villie Cabrera Carlos Najar  S not available) Ray Daryabigi Fred Farzaneh Micah Berger Matt Evanson David Sark Tim Weigand	.924 1.000 .586 .526 .604 .621 .636 .580 .539 .543 .517 .549 .591 .562	1988 1989 1990 1991 1992 1993 1994 1995 1996 1997 1998 1999 2000 2001 2002 2003 2004 2005 <b>SAVES</b> 1980 1981	Pierre Amado (10-1) Reed McMackin (8-2) Reed McMackin (12-2) Brandon Nickens (6-2) Brandon Nickens (6-2) Brandon Nickens (7-3) Jim DeBiase (10-1) Fred Farzaneh (6-2) Greg Wold (7-2) Ismael Marin (10-1) Mike Kunes (12-2) Ryan Robbins (8-0) Joe Guntz (11-0) Joe Guntz (14-0) Justin Cassel (10-2) Justin Cassel (15-0) Jason Dominguez (13-0) Jake Norton (11-0) Darren Norris (11-1)  Gene Lambert Reggie Lambert Keith Nicholson	.909 .800 .857 .750 .700 .750 .909 .755 .778 .909 .857 1.000 1.000 1.000 1.000 1.000 1.000
1980 1981 1982 1983 1984 1985 1986 1987 1988 1989 1990 1991 1992 1993 1994 1995 1996 1997 1998 1999 2000 2001 2002 2003 2004	Not available Reggie Lambert Bruce Ketring Steve Reed Pete Kuld Marc Pfeiffer Robert Roseboro Joel Wolfe Joel Wolfe Rich Aude Nestor Martinez Mitch Root Mark Lopez Bryan LaCour Bryan LaCour Jon Tucker Danny Phillips Greg Wold Tom Morefield Matt Fisher Matt Fisher Brian Lee Jason Dominguez Villie Cabrera Mike Moustakas	49 50 57 61 49 66 57 71 64 76 47 72 69 64 90 73 67 73 81 94 122	2004 2005 <b>ON-BASE P</b> (1980-1993 1994 1995 1996 1997 1998 1999 2000 2001 2002 2003 2004 2005 <b>SACRIFICE</b> (1980-1993 1996	Willie Cabrera Mike Moustakas  ERCENTAGE not available) Bryan LaCour Tony Ardito Danny Phillips Danny Eisenberg Greg Wold Tom Morefield Charles Kenny Matt Fisher Danny Dominguez Jason Dominguez Jason Dominguez Villie Cabrera Carlos Najar  S not available) Ray Daryabigi Fred Farzaneh Micah Berger Matt Evanson David Sark	.924 1.000 .586 .526 .604 .621 .636 .580 .539 .543 .517 .549 .591 .562	1988 1989 1990 1991 1992 1993 1994 1995 1996 1997 1998 1999 2000 2001 2002 2003 2004 2005 <b>SAVES</b> 1980 1981 1982	Pierre Amado (10-1) Reed McMackin (8-2) Reed McMackin (12-2) Brandon Nickens (6-2) Brandon Nickens (6-2) Brandon Nickens (7-3) Jim DeBiase (12-4) Jim DeBiase (10-1) Fred Farzaneh (6-2) Greg Wold (7-2) Ismael Marin (10-1) Mike Kunes (12-2) Ryan Robbins (8-0) Joe Guntz (11-0) Joe Guntz (11-0) Justin Cassel (10-2) Justin Cassel (15-0) Jason Dominguez (13-0) Jake Norton (11-0) Darren Norris (11-1)  Gene Lambert Reggie Lambert Keith Nicholson Brian Wood Bill Berry	.909 .800 .857 .750 .700 .750 .909 .755 .778 .909 .857 1.000 1.000 1.000 1.000 1.000 1.000 1.000 1.000 2.2 2 2 1 1
1980 1981 1982 1983 1984 1985 1986 1987 1988 1989 1990 1991 1992 1993 1994 1995 1996 1997 1998 1999 2000 2001 2002 2003 2004 2005	Not available Reggie Lambert Bruce Ketring Steve Reed Pete Kuld Marc Pfeiffer Robert Roseboro Joel Wolfe Joel Wolfe Rich Aude Nestor Martinez Mitch Root Mark Lopez Bryan LaCour Bryan LaCour Jon Tucker Danny Phillips Greg Wold Tom Morefield Matt Fisher Matt Fisher Brian Lee Jason Dominguez Villie Cabrera Mike Moustakas	49 50 57 61 49 66 57 71 64 76 47 72 69 64 90 73 67 73 81 94 122	2004 2005 <b>ON-BASE P</b> (1980-1993 1994 1995 1996 1997 1998 1999 2000 2001 2002 2003 2004 2005 <b>SACRIFICE</b> (1980-1993 1994 1995 1996	Willie Cabrera Mike Moustakas  ERCENTAGE not available) Bryan LaCour Tony Ardito Danny Phillips Danny Eisenberg Greg Wold Tom Morefield Charles Kenny Matt Fisher Danny Dominguez Jason Dominguez Jason Dominguez Willie Cabrera Carlos Najar  S not available) Ray Daryabigi Fred Farzaneh Micah Berger Matt Evanson David Sark Tim Weigand Matt Cassel	.924 1.000 .586 .526 .604 .621 .636 .580 .539 .543 .517 .549 .591 .562	1988 1989 1990 1991 1992 1993 1994 1995 1996 1997 1998 1999 2000 2001 2002 2003 2004 2005 <b>SAVES</b> 1980 1981 1982	Pierre Amado (10-1) Reed McMackin (8-2) Reed McMackin (12-2) Brandon Nickens (6-2) Brandon Nickens (6-2) Brandon Nickens (7-3) Jim DeBiase (12-4) Jim DeBiase (10-1) Fred Farzaneh (6-2) Greg Wold (7-2) Ismael Marin (10-1) Mike Kunes (12-2) Ryan Robbins (8-0) Joe Guntz (11-0) Joe Guntz (14-0) Justin Cassel (10-2) Justin Cassel (10-2) Justin Cassel (15-0) Jason Dominguez (13-0) Jake Norton (11-0) Darren Norris (11-1)  Gene Lambert Reggie Lambert Keith Nicholson Brian Wood Bill Berry Darrin Dotson	.909 .800 .857 .750 .700 .750 .909 .778 .909 .857 1.000 1.000 1.000 1.000 1.000 1.000 1.000 2.2 2 1 1 1
1980 1981 1982 1983 1984 1985 1986 1987 1988 1989 1990 1991 1992 1993 1994 1995 1996 1997 1998 1999 2000 2001 2002 2003 2004 2005	Not available Reggie Lambert Bruce Ketring Steve Reed Pete Kuld Marc Pfeiffer Robert Roseboro Joel Wolfe Joel Wolfe Joel Wolfe Rich Aude Nestor Martinez Mitch Root Mark Lopez Bryan LaCour Bryan LaCour Jon Tucker Danny Phillips Greg Wold Tom Morefield Matt Fisher Matt Fisher Matt Fisher Brian Lee Jason Dominguez Jason Dominguez Willie Cabrera Mike Moustakas	49 50 57 61 49 66 57 71 64 76 47 72 69 64 90 73 67 73 81 94	2004 2005 <b>ON-BASE P</b> (1980-1993 1994 1995 1996 1997 1998 1999 2000 2001 2002 2003 2004 2005 <b>SACRIFICE</b> (1980-1993 1996 1997 1998 1999 2000	Willie Cabrera Mike Moustakas  ERCENTAGE not available) Bryan LaCour Tony Ardito Danny Phillips Danny Eisenberg Greg Wold Tom Morefield Charles Kenny Matt Fisher Danny Dominguez Jason Dominguez Jason Dominguez Willie Cabrera Carlos Najar  S not available) Ray Daryabigi Fred Farzaneh Micah Berger Matt Evanson David Sark Tim Weigand Matt Cassel Scott Sellz Jeff Spector Danny Dominguez	.924 1.000 .586 .526 .604 .621 .636 .580 .539 .543 .517 .549 .591 .562	1988 1989 1990 1990 1991 1992 1993 1994 1995 1996 1997 1998 1999 2000 2001 2002 2003 2004 2005 <b>SAVES</b> 1980 1981 1982 1983	Pierre Amado (10-1) Reed McMackin (8-2) Reed McMackin (12-2) Brandon Nickens (6-2) Brandon Nickens (6-2) Brandon Nickens (7-3) Jim DeBiase (12-4) Jim DeBiase (10-1) Fred Farzaneh (6-2) Greg Wold (7-2) Ismael Marin (10-1) Mike Kunes (12-2) Ryan Robbins (8-0) Joe Guntz (11-0) Joe Guntz (11-0) Joe Guntz (14-0) Justin Cassel (15-0) Jason Dominguez (13-0) Jason Dominguez (13-0) Jake Norton (11-0) Darren Norris (11-1)  Gene Lambert Reggie Lambert Retith Nicholson Brian Wood Bill Berry Darrin Dotson Steve Reed Todd Pallett Paul Reynolds	.909 .800 .857 .750 .700 .750 .909 .755 .778 .909 .857 1.000 1.000 1.000 1.000 1.000 1.000 1.000 2.2 2 1 1 1
1980 1981 1982 1983 1984 1985 1986 1987 1988 1989 1990 1991 1992 1993 1994 1995 1996 1997 1998 1999 2000 2001 2002 2003 2004 2005   BATTING AI (Minimum 6) 1980 1981	Not available Reggie Lambert Bruce Ketring Steve Reed Pete Kuld Marc Pfeiffer Robert Roseboro Joel Wolfe Joel Wolfe Rich Aude Nestor Martinez Mitch Root Mark Lopez Bryan LaCour Bryan LaCour Jon Tucker Danny Phillips Greg Wold Tom Morefield Matt Fisher Matt Fisher Matt Fisher Brian Lee Jason Dominguez Jason Dominguez Willie Cabrera Mike Moustakas  VERAGE O plate appearances) Craig Stevenson Richard Simen	49 50 57 61 49 66 57 71 64 76 47 72 69 51 69 64 90 73 67 73 81 94 122 112	2004 2005 <b>ON-BASE P</b> (1980-1993 1994 1995 1996 1997 1998 1999 2000 2001 2002 2003 2004 2005 <b>SACRIFICE</b> (1980-1993 1994 1995 1996	Willie Cabrera Mike Moustakas  ERCENTAGE not available) Bryan LaCour Tony Ardito Danny Phillips Danny Eisenberg Greg Wold Tom Morefield Charles Kenny Matt Fisher Danny Dominguez Jason Dominguez Jason Dominguez Willie Cabrera Carlos Najar  S not available) Ray Daryabigi Fred Farzaneh Micah Berger Matt Evanson David Sark Tim Weigand Matt Cassel Scott Sellz Jeff Spector Danny Dominguez Brett Munster	.924 1.000 .586 .526 .604 .621 .636 .580 .539 .543 .517 .549 .591 .562	1988 1989 1990 1990 1991 1992 1993 1994 1995 1996 1997 1998 1999 2000 2001 2002 2003 2004 2005 <b>SAVES</b> 1980 1981 1982	Pierre Amado (10-1) Reed McMackin (8-2) Reed McMackin (12-2) Brandon Nickens (6-2) Brandon Nickens (6-2) Brandon Nickens (7-3) Jim DeBiase (12-4) Jim DeBiase (10-1) Fred Farzaneh (6-2) Greg Wold (7-2) Ismael Marin (10-1) Mike Kunes (12-2) Ryan Robbins (8-0) Joe Guntz (11-0) Joe Guntz (14-0) Justin Cassel (10-2) Justin Cassel (10-2) Justin Cassel (15-0) Jason Dominguez (13-0) Jake Norton (11-0) Darren Norris (11-1)  Gene Lambert Reggie Lambert Keith Nicholson Brian Wood Bill Berry Darrin Dotson Steve Reed Todd Pallett Paul Reynolds Bill Berry	.909 .800 .857 .750 .700 .750 .909 .857 1.000 1.000 1.000 1.000 1.000 1.000 1.000 1.000 2 2 2 1 1 1 1 1 1
1980 1981 1982 1983 1984 1985 1986 1987 1988 1989 1990 1991 1992 1993 1994 1995 1996 1997 1998 1999 2000 2001 2002 2003 2004 2005   BATTING AV (Minimum 6) 1981	Not available Reggie Lambert Bruce Ketring Steve Reed Pete Kuld Marc Pfeiffer Robert Roseboro Joel Wolfe Joel Wolfe Joel Wolfe Rich Aude Nestor Martinez Mitch Root Mark Lopez Bryan LaCour Bryan LaCour Bryan LaCour Jon Tucker Danny Phillips Greg Wold Tom Morefield Matt Fisher Matt Fisher Matt Fisher Brian Lee Jason Dominguez Jason Dominguez Willie Cabrera Mike Moustakas  VERAGE O plate appearances) Craig Stevenson Richard Simen Bruce Ketring	49 50 57 61 49 66 57 71 64 76 47 72 69 51 69 64 90 73 81 94 122 112	2004 2005 <b>ON-BASE P</b> (1980-1993 1994 1995 1996 1997 1998 1999 2000 2001 2002 2003 2004 2005 <b>SACRIFICE</b> (1980-1993 1996 1997 1998 1999 2000	Willie Cabrera Mike Moustakas  ERCENTAGE not available)  Bryan LaCour Tony Ardito Danny Phillips Danny Eisenberg Greg Wold Tom Morefield Charles Kenny Matt Fisher Danny Dominguez Jason Dominguez Jason Dominguez Willie Cabrera Carlos Najar  S not available)  Ray Daryabigi Fred Farzaneh Micah Berger Matt Evanson David Sark Tim Weigand Matt Cassel Scott Sellz Jeff Spector Danny Dominguez Brett Munster Willie Cabrera	.924 1.000 .586 .526 .604 .621 .636 .580 .539 .543 .517 .549 .591 .562	1988 1989 1990 1990 1991 1992 1993 1994 1995 1996 1997 1998 1999 2000 2001 2002 2003 2004 2005 <b>SAVES</b> 1980 1981 1982 1983	Pierre Amado (10-1) Reed McMackin (8-2) Reed McMackin (12-2) Brandon Nickens (6-2) Brandon Nickens (6-2) Brandon Nickens (7-3) Jim DeBiase (12-4) Jim DeBiase (10-1) Fred Farzaneh (6-2) Greg Wold (7-2) Ismael Marin (10-1) Mike Kunes (12-2) Ryan Robbins (8-0) Joe Guntz (11-0) Joe Guntz (11-0) Justin Cassel (10-2) Justin Cassel (15-0) Jason Dominguez (13-0) Jason Dominguez (11-0) Darren Norris (11-1)  Gene Lambert Reggie Lambert Keith Nicholson Brian Wood Bill Berry Darrin Dotson Steve Reed Todd Pallett Paul Reynolds Bill Berry Paul Reynolds	.909 .800 .857 .750 .700 .750 .909 .755 .778 .909 .857 1.000 1.000 1.000 1.000 1.000 1.000 917
1980 1981 1982 1983 1984 1985 1986 1987 1988 1989 1990 1991 1992 1993 1994 1995 1996 1997 1998 1999 2000 2001 2002 2003 2004 2005 <b>BATTING AI</b> ( <i>Minimum 6</i> ) 1980 1981	Not available Reggie Lambert Bruce Ketring Steve Reed Pete Kuld Marc Pfeiffer Robert Roseboro Joel Wolfe Joel Wolfe Rich Aude Nestor Martinez Mitch Root Mark Lopez Bryan LaCour Bryan LaCour Jon Tucker Danny Phillips Greg Wold Tom Morefield Matt Fisher Matt Fisher Brian Lee Jason Dominguez Jason Dominguez Willie Cabrera Mike Moustakas  VERAGE O plate appearances) Craig Stevenson Richard Simen Bruce Ketring Steve Reed	49 50 57 61 49 66 57 71 64 76 47 72 69 51 69 64 90 73 67 73 81 94 122 112	2004 2005 <b>ON-BASE P</b> (1980-1993 1994 1995 1996 1997 1998 1999 2000 2001 2002 2003 2004 2005 <b>SACRIFICE</b> (1980-1993 1994 1995 1996	Willie Cabrera Mike Moustakas  ERCENTAGE not available)  Bryan LaCour Tony Ardito Danny Phillips Danny Eisenberg Greg Wold Tom Morefield Charles Kenny Matt Fisher Danny Dominguez Jason Dominguez Jason Dominguez Villie Cabrera Carlos Najar  S  not available)  Ray Daryabigi Fred Farzaneh Micah Berger Matt Evanson David Sark Tim Weigand Matt Cassel Scott Sellz Jeff Spector Danny Dominguez Brett Munster Willie Cabrera Jason Dominguez	.924 1.000 .586 .526 .604 .621 .636 .580 .539 .543 .517 .549 .591 .562	1988 1989 1990 1990 1991 1992 1993 1994 1995 1996 1997 1998 1999 2000 2001 2002 2003 2004 2005 <b>SAVES</b> 1980 1981 1982 1983	Pierre Amado (10-1) Reed McMackin (8-2) Reed McMackin (12-2) Brandon Nickens (6-2) Brandon Nickens (6-2) Brandon Nickens (7-3) Jim DeBiase (12-4) Jim DeBiase (10-1) Fred Farzaneh (6-2) Greg Wold (7-2) Ismael Marin (10-1) Mike Kunes (12-2) Ryan Robbins (8-0) Joe Guntz (11-0) Joe Guntz (11-0) Justin Cassel (10-2) Justin Cassel (15-0) Jason Dominguez (11-0) Jason Dominguez (13-0) Jake Norton (11-0) Darren Norris (11-1)  Gene Lambert Reggie Lambert Keith Nicholson Brian Wood Bill Berry Darrin Dotson Steve Reed Todd Pallett Paul Reynolds Bill Berry Paul Reynolds Rich Sullenbarger	.909 .800 .857 .750 .700 .750 .909 .755 .778 .909 .857 1.000 1.000 1.000 1.000 1.000 .917
1980 1981 1982 1983 1984 1985 1986 1987 1988 1989 1990 1991 1992 1993 1994 1995 1996 1997 1998 1999 2000 2001 2002 2003 2004 2005 <b>BATTING A'</b> ( <i>Minimum 6</i> ) 1981 1983 1983 1984	Not available Reggie Lambert Bruce Ketring Steve Reed Pete Kuld Marc Pfeiffer Robert Roseboro Joel Wolfe Joel Wolfe Rich Aude Nestor Martinez Mitch Root Mark Lopez Bryan LaCour Bryan LaCour Jon Tucker Danny Phillips Greg Wold Tom Morefield Matt Fisher Matt Fisher Brian Lee Jason Dominguez Jason Dominguez Willie Cabrera Mike Moustakas  VERAGE O plate appearances) Craig Stevenson Richard Simen Bruce Ketring Steve Reed Pete Kuld	49 50 57 61 49 66 57 71 64 76 47 72 69 51 69 64 90 73 67 73 81 94 122 112	2004 2005 <b>ON-BASE P</b> (1980-1993 1994 1995 1996 1997 1998 1999 2000 2001 2002 2003 2004 2005 <b>SACRIFICE</b> (1980-1993 1994 1995 1996	Willie Cabrera Mike Moustakas  ERCENTAGE not available) Bryan LaCour Tony Ardito Danny Phillips Danny Eisenberg Greg Wold Tom Morefield Charles Kenny Matt Fisher Danny Dominguez Jason Dominguez Jason Dominguez Willie Cabrera Carlos Najar  S not available) Ray Daryabigi Fred Farzaneh Micah Berger Matt Evanson David Sark Tim Weigand Matt Cassel Scott Sellz Jeff Spector Danny Dominguez Brett Munster Willie Cabrera Jason Dominguez Brett Munster	.924 1.000 .586 .526 .604 .621 .636 .580 .539 .543 .517 .549 .591 .562	1988 1989 1990 1990 1991 1992 1993 1994 1995 1996 1997 1998 1999 2000 2001 2002 2003 2004 2005 <b>SAVES</b> 1980 1981 1982 1983	Pierre Amado (10-1) Reed McMackin (8-2) Reed McMackin (12-2) Brandon Nickens (6-2) Brandon Nickens (6-2) Brandon Nickens (7-3) Jim DeBiase (12-4) Jim DeBiase (10-1) Fred Farzaneh (6-2) Greg Wold (7-2) Ismael Marin (10-1) Mike Kunes (12-2) Ryan Robbins (8-0) Joe Guntz (11-0) Joe Guntz (11-0) Joe Guntz (11-0) Justin Cassel (10-2) Justin Cassel (15-0) Jason Dominguez (13-0) Jake Norton (11-0) Darren Norris (11-1)  Gene Lambert Reggie Lambert Keith Nicholson Brian Wood Bill Berry Darrin Dotson Steve Reed Todd Pallett Paul Reynolds Bill Berry Paul Reynolds Rich Sullenbarger Jeff Stoltz	.909 .800 .857 .750 .700 .750 .909 .755 .778 .909 .857 1.000 1.000 1.000 1.000 1.000 1.000 2 2 2 1 1 1 1 1 1 1
1980 1981 1982 1983 1984 1985 1986 1987 1988 1989 1990 1991 1992 1993 1994 1995 1996 1997 1998 1999 2000 2001 2002 2003 2004 2005   BATTING AI (Minimum 6) 1981 1982 1983 1984 1985	Not available Reggie Lambert Bruce Ketring Steve Reed Pete Kuld Marc Pfeiffer Robert Roseboro Joel Wolfe Joel Wolfe Rich Aude Nestor Martinez Mitch Root Mark Lopez Bryan LaCour Bryan LaCour Jon Tucker Danny Phillips Greg Wold Tom Morefield Matt Fisher Matt Fisher Matt Fisher Brian Lee Jason Dominguez Jason Dominguez Willie Cabrera Mike Moustakas  VERAGE O plate appearances) Craig Stevenson Richard Simen Bruce Ketring Steve Reed Pete Kuld Juan Hernandez	49 50 57 61 49 66 57 71 64 76 47 72 69 51 69 64 90 73 81 94 122 112	2004 2005 <b>ON-BASE P</b> (1980-1993 1994 1995 1996 1997 1998 2000 2001 2002 2003 2004 2005 <b>SACRIFICE</b> (1980-1993 1996 1997 1998 1999 2000 2001 2002	Willie Cabrera Mike Moustakas  ERCENTAGE not available) Bryan LaCour Tony Ardito Danny Phillips Danny Eisenberg Greg Wold Tom Morefield Charles Kenny Matt Fisher Danny Dominguez Jason Dominguez Jason Dominguez Willie Cabrera Carlos Najar  S not available) Ray Daryabigi Fred Farzaneh Micah Berger Matt Evanson David Sark Tim Weigand Matt Cassel Scott Sellz Jeff Spector Danny Dominguez Brett Munster Willie Cabrera Jason Dominguez	.924 1.000 .586 .526 .604 .621 .636 .580 .539 .543 .517 .549 .591 .562	1988 1989 1990 1990 1991 1992 1993 1994 1995 1996 1997 1998 1999 2000 2001 2002 2003 2004 2005 <b>SAVES</b> 1980 1981 1982 1983	Pierre Amado (10-1) Reed McMackin (8-2) Reed McMackin (12-2) Brandon Nickens (6-2) Brandon Nickens (6-2) Brandon Nickens (7-3) Jim DeBiase (12-4) Jim DeBiase (10-1) Fred Farzaneh (6-2) Greg Wold (7-2) Ismael Marin (10-1) Mike Kunes (12-2) Ryan Robbins (8-0) Joe Guntz (11-0) Joe Guntz (14-0) Justin Cassel (10-2) Justin Cassel (10-2) Justin Cassel (10-2) Jason Dominguez (11-0) Jason Dominguez (11-0) Darren Norris (11-1)  Gene Lambert Reggie Lambert Keith Nicholson Brian Wood Bill Berry Darrin Dotson Steve Reed Todd Pallett Paul Reynolds Bill Berry Paul Reynolds Rich Sullenbarger Jeff Stoltz None	.909 .800 .857 .750 .700 .750 .909 .755 .778 .909 .857 1.000 1.000 1.000 1.000 1.000 1.000 1.000 1.000 1.000 1.01 1.
1980 1981 1982 1983 1984 1985 1986 1987 1988 1989 1990 1991 1992 1993 1994 1995 1996 1997 1998 1999 2000 2001 2002 2003 2004 2005   BATTING Al (Minimum 6) 1980 1981 1982 1983 1984 1985 1986	Not available Reggie Lambert Bruce Ketring Steve Reed Pete Kuld Marc Pfeiffer Robert Roseboro Joel Wolfe Joel Wolfe Rich Aude Nestor Martinez Mitch Root Mark Lopez Bryan LaCour Bryan LaCour Jon Tucker Danny Phillips Greg Wold Tom Morefield Matt Fisher Matt Fisher Brian Lee Jason Dominguez Willie Cabrera Mike Moustakas  VERAGE O plate appearances) Craig Stevenson Richard Simen Bruce Ketring Steve Reed Pete Kuld Juan Hernandez Robert Roseboro	49 50 57 61 49 66 57 71 64 76 47 72 69 51 69 64 90 73 67 73 81 94 122 112	2004 2005 <b>ON-BASE P</b> (1980-1993 1994 1995 1996 1997 1998 2000 2001 2002 2003 2004 2005 <b>SACRIFICE</b> (1980-1993 1996 1997 1998 1999 2000 2001 2002	Willie Cabrera Mike Moustakas  ERCENTAGE not available)  Bryan LaCour Tony Ardito Danny Phillips Danny Eisenberg Greg Wold Tom Morefield Charles Kenny Matt Fisher Danny Dominguez Jason Dominguez Jason Dominguez Willie Cabrera Carlos Najar  S not available)  Ray Daryabigi Fred Farzaneh Micah Berger Matt Evanson David Sark Tim Weigand Matt Cassel Scott Sellz Jeff Spector Danny Dominguez Brett Munster Willie Cabrera Jason Dominguez Brett Munster Willie Cabrera Jason Dominguez Brett Munster Bryan Petersen Keith Renno	.924 1.000 .586 .526 .604 .621 .636 .580 .539 .543 .517 .549 .591 .562	1988 1989 1990 1991 1992 1993 1994 1995 1996 1997 1998 1999 2000 2001 2002 2003 2004 2005  SAVES 1980 1981 1982 1983  1984 1985  1986 1987 1988	Pierre Amado (10-1) Reed McMackin (8-2) Reed McMackin (12-2) Brandon Nickens (6-2) Brandon Nickens (6-2) Brandon Nickens (7-3) Jim DeBiase (12-4) Jim DeBiase (10-1) Fred Farzaneh (6-2) Greg Wold (7-2) Ismael Marin (10-1) Mike Kunes (12-2) Ryan Robbins (8-0) Joe Guntz (11-0) Joe Guntz (11-0) Justin Cassel (10-2) Justin Cassel (15-0) Jason Dominguez (13-0) Jason Dominguez (11-0) Darren Norris (11-1)  Gene Lambert Reggie Lambert Keith Nicholson Brian Wood Bill Berry Darrin Dotson Steve Reed Todd Pallett Paul Reynolds Bill Berry Paul Reynolds Rich Sullenbarger Jeff Stoltz None Derek Wallace	.909 .800 .857 .750 .700 .750 .909 .755 .778 .909 .857 1.000 1.000 1.000 1.000 1.000 1.000 1.000 1.000 1.000 1.000 1.001
1980 1981 1982 1983 1984 1985 1986 1987 1988 1989 1990 1991 1992 1993 1994 1995 1996 1997 1998 1999 2000 2001 2002 2003 2004 2005   BATTING AI (Minimum 6) 1981 1982 1983 1984 1985	Not available Reggie Lambert Bruce Ketring Steve Reed Pete Kuld Marc Pfeiffer Robert Roseboro Joel Wolfe Joel Wolfe Rich Aude Nestor Martinez Mitch Root Mark Lopez Bryan LaCour Bryan LaCour Jon Tucker Danny Phillips Greg Wold Tom Morefield Matt Fisher Matt Fisher Brian Lee Jason Dominguez Jason Dominguez Willie Cabrera Mike Moustakas  VERAGE O plate appearances) Craig Stevenson Richard Simen Bruce Ketring Steve Reed Pete Kuld Juan Hernandez Robert Roseboro Rex McMackin	49 50 57 61 49 66 57 71 64 76 47 72 69 51 69 64 90 73 81 94 122 112	2004 2005 <b>ON-BASE P</b> (1980-1993 1994 1995 1996 1997 1998 1999 2000 2001 2002 2003 2004 2005 <b>SACRIFICE</b> (1980-1993 1996 1997 1998 1999 2000 2001 2002 2003 2004 2005	Willie Cabrera Mike Moustakas  ERCENTAGE not available)  Bryan LaCour Tony Ardito Danny Phillips Danny Eisenberg Greg Wold Tom Morefield Charles Kenny Matt Fisher Danny Dominguez Jason Dominguez Jason Dominguez Willie Cabrera Carlos Najar  S  not available)  Ray Daryabigi Fred Farzaneh Micah Berger Matt Evanson David Sark Tim Weigand Matt Cassel Scott Sellz Jeff Spector Danny Dominguez Brett Munster Willie Cabrera Jason Dominguez Brett Munster Bryan Petersen Keith Renno Tom Cassidy	.924 1.000 .586 .526 .604 .621 .636 .580 .539 .543 .517 .549 .591 .562	1988 1989 1990 1990 1991 1992 1993 1994 1995 1996 1997 1998 1999 2000 2001 2002 2003 2004 2005 <b>SAVES</b> 1980 1981 1982 1983	Pierre Amado (10-1) Reed McMackin (8-2) Reed McMackin (12-2) Brandon Nickens (6-2) Brandon Nickens (6-2) Brandon Nickens (7-3) Jim DeBiase (12-4) Jim DeBiase (10-1) Fred Farzaneh (6-2) Greg Wold (7-2) Ismael Marin (10-1) Mike Kunes (12-2) Ryan Robbins (8-0) Joe Guntz (11-0) Joe Guntz (11-0) Joe Guntz (11-0) Justin Cassel (10-2) Justin Cassel (15-0) Jason Dominguez (13-0) Jake Norton (11-0) Darren Norris (11-1)  Gene Lambert Reggie Lambert Keith Nicholson Brian Wood Bill Berry Darrin Dotson Steve Reed Todd Pallett Paul Reynolds Bill Berry Paul Reynolds Rich Sullenbarger Jeff Stoltz None Derek Wallace Hyou Chou	.909 .800 .857 .750 .700 .750 .909 .755 .778 .909 .857 1.000 1.000 1.000 1.000 1.000 1.000 917
1980 1981 1982 1983 1984 1985 1986 1987 1988 1989 1990 1991 1992 1993 1994 1995 1996 1997 1998 1999 2000 2001 2002 2003 2004 2005   BATTING Al (Minimum 6) 1980 1981 1982 1983 1984 1985 1986	Not available Reggie Lambert Bruce Ketring Steve Reed Pete Kuld Marc Pfeiffer Robert Roseboro Joel Wolfe Joel Wolfe Rich Aude Nestor Martinez Mitch Root Mark Lopez Bryan LaCour Bryan LaCour Jon Tucker Danny Phillips Greg Wold Tom Morefield Matt Fisher Matt Fisher Brian Lee Jason Dominguez Willie Cabrera Mike Moustakas  VERAGE O plate appearances) Craig Stevenson Richard Simen Bruce Ketring Steve Reed Pete Kuld Juan Hernandez Robert Roseboro	49 50 57 61 49 66 57 71 64 76 47 72 69 51 69 64 90 73 67 73 81 94 122 112	2004 2005 <b>ON-BASE P</b> (1980-1993 1994 1995 1996 1997 1998 2000 2001 2002 2003 2004 2005 <b>SACRIFICE</b> (1980-1993 1996 1997 1998 1999 2000 2001 2002	Willie Cabrera Mike Moustakas  ERCENTAGE not available)  Bryan LaCour Tony Ardito Danny Phillips Danny Eisenberg Greg Wold Tom Morefield Charles Kenny Matt Fisher Danny Dominguez Jason Dominguez Jason Dominguez Willie Cabrera Carlos Najar  S not available)  Ray Daryabigi Fred Farzaneh Micah Berger Matt Evanson David Sark Tim Weigand Matt Cassel Scott Sellz Jeff Spector Danny Dominguez Brett Munster Willie Cabrera Jason Dominguez Brett Munster Willie Cabrera Jason Dominguez Brett Munster Bryan Petersen Keith Renno	.924 1.000 .586 .526 .604 .621 .636 .580 .539 .543 .517 .549 .591 .562	1988 1989 1990 1991 1992 1993 1994 1995 1996 1997 1998 1999 2000 2001 2002 2003 2004 2005  SAVES 1980 1981 1982 1983  1984 1985  1986 1987 1988	Pierre Amado (10-1) Reed McMackin (8-2) Reed McMackin (12-2) Brandon Nickens (6-2) Brandon Nickens (6-2) Brandon Nickens (7-3) Jim DeBiase (12-4) Jim DeBiase (10-1) Fred Farzaneh (6-2) Greg Wold (7-2) Ismael Marin (10-1) Mike Kunes (12-2) Ryan Robbins (8-0) Joe Guntz (11-0) Joe Guntz (11-0) Justin Cassel (10-2) Justin Cassel (15-0) Jason Dominguez (13-0) Jason Dominguez (11-0) Darren Norris (11-1)  Gene Lambert Reggie Lambert Keith Nicholson Brian Wood Bill Berry Darrin Dotson Steve Reed Todd Pallett Paul Reynolds Bill Berry Paul Reynolds Rich Sullenbarger Jeff Stoltz None Derek Wallace	.909 .800 .857 .750 .700 .750 .909 .755 .778 .909 .857 1.000 1.000 1.000 1.000 1.000 1.000 1.000 1.000 1.000 1.000 1.001

# Record Book by the Numbers



1992	Eric Holliday	4	1987	Pierre Amado	2.25	1981	Glen Braybrooks		18
1993	Mark Lopez	2	1988	Pierre Amado	1.82	1982	Brian Wood		18
1994	Greg Wold	1	1989	Derek Wallace	1.92	1983	Keith Nicholson		13
1995	Ray Daryabigi	1	1990	Reed McMackin	1.95		Steve Reed		13
1773	Harry Kenoig	i	1991	Brandon Nickens	1.21	1984	Bill Berry		14
100/									
1996	Erick Buitrago	1	1992	Brandon Nickens	2.88	1985	Bill Berry		13
1997	Greg Wold	4	1993	Harry Kenoi	2.36	1986	Mark Schauer		17
1998	None	0	1994	Oscar Bocanegra	1.81	1987	Pierre Amado		13
1999	Mike Kunes	2	1995	Fred Farzaneh	1.74		Jeff Rubenstein		13
2000	Justin Cassel	2	1996	Greg Wold	2.06	1988	Derek Wallace		19
2001	Sean Richards	3	1997	Ismael Marin	2.85	1989	Derek Wallace		15
2002	Jason Dominguez	1	1998	Mike Kunes	1.77	1990	Reed McMackin		15
2002	Chris Fredericks	i	1999	Mike Kunes	2.61	1991	Anthony Moreno		14
2002									
2003	Justin Cassel	1_	2000	Joe Guntz	2.94	1992	Brandon Nickens		12
2004	Bryan Petersen	5	2001	Joe Guntz	1.28	1993	Jim DeBiase		16
2005	Mike Moustakas	2	2002	Justin Cassel	1.86	1994	Jim DeBiase		14
			2003	Justin Cassel	1.13		Oscar Bocanegra		14
INNINGS PI	TCHED		2004	Jason Dominguez	1.38	1995	Harry Kenoi		12
		57	2005	Darren Norris	1.78	1996	Stuart Sellz		13
1980	Gene Lambert						Andrew Silver		13
1981	Glen Braybrooks	104					Greg Wold		13
1982	Brian Wood	96.2	COMPLETE GAN			1997	Greg Wold		15
1983	Keith Nicholson	84	1980	Glen Braybrooks	2				
1984	Bill Berry	83	1981	Glen Braybrooks	13	1998	Mike Kunes		15
1985	Bill Berry	81	1982	Brian Wood	11	1999	Mike Kunes		16
1986	Mark Schauer	80	1983	Keith Nicholson	10	2000	Joe Guntz		13
1987	Pierre Amado	71.2	1700	Steve Reed	10	2001	Joe Guntz		14
			1984		8		Sean Richards		14
1988	Pierre Amado	65.1		Bill Berry		2002	Joe Guntz		14
1989	Derek Wallace	80.1	1985	Bill Berry	9	2002	Justin Cassel		17
1990	Reed McMackin	84.2	1986	Mark Schauer	5			_	
1991	Brandon Nickens	52	1987	Pierre Amado	5	2004	Jason Dominguez	<u>′</u>	17
1992	Brandon Nickens	63.2	1988	Pierre Amado	2	2005	Mike Moustakas		17
1993	Jim DeBiase	96.2	1989	Derek Wallace	9				
1994	Jim DeBiase	83.1	1990	Reed McMackin	7	GAMES S	TADTED		
1995	Fred Farzaneh	52.1	1991	Brandon Nickens	5	1980			7
1990						1980	Glen Braybrooks		
	Harry Kenoi	52.1	1992	Jesse Yeomans	5		Gene Lambert		7
1996	Andrew Silver	66	1993	Jim DeBiase	8	1981	Glen Braybrooks		16
1997	Greg Wold	66	1994	Jim DeBiase	8	1982	Brian Wood		16
1998	Mike Kunes	98.2	1995	Fred Farzaneh	4	1983	Keith Nicholson		12
1999	Mike Kunes	83.1	1996	Greg Wold	6		Steve Reed		12
2000	Joe Guntz	81	1997	Ismael Marin	3	1984	Bill Berry		14
	Joe Guntz	87.1	1998	Mike Kunes	12	1985	Bill Berry		12
							DIII DELLY		12
2001									
2002	Joe Guntz	85	1999	Mike Kunes	11	1986	Mark Schauer		14
2002 2003	Joe Guntz Justin Cassel	85 99	1999 2000	Mike Kunes Joe Guntz	11 11	1986 1987	Mark Schauer Pierre Amado		14 11
2002	Joe Guntz	85	1999 2000 2001	Mike Kunes	11 11 12	1986	Mark Schauer		14
2002 2003	Joe Guntz Justin Cassel	85 99	1999 2000	Mike Kunes Joe Guntz	11 11	1986 1987	Mark Schauer Pierre Amado		14 11
2002 2003 2004	Joe Guntz Justin Cassel Jason Dominguez	85 99 81.1	1999 2000 2001 2002	Mike Kunes Joe Guntz Joe Guntz Joe Guntz	11 11 12 9	1986 1987 1988 1989	Mark Schauer Pierre Amado Pierre Amado Derek Wallace		14 11 16 13
2002 2003 2004 2005	Joe Guntz Justin Cassel Jason Dominguez Darren Norris	85 99 81.1	1999 2000 2001 2002 2003	Mike Kunes Joe Guntz Joe Guntz Joe Guntz Justin Cassel	11 11 12 9 13	1986 1987 1988 1989 1990	Mark Schauer Pierre Amado Pierre Amado Derek Wallace Reed McMackin		14 11 16 13 15
2002 2003 2004 2005 <b>STRIKEOUT</b>	Joe Guntz Justin Cassel Jason Dominguez Darren Norris	85 99 81.1 67	1999 2000 2001 2002 2003 2004	Mike Kunes Joe Guntz Joe Guntz Joe Guntz Justin Cassel Jason Dominguez	11 11 12 9 13 10	1986 1987 1988 1989 1990 1991	Mark Schauer Pierre Amado Pierre Amado Derek Wallace Reed McMackin Brandon Nickens		14 11 16 13 15 8
2002 2003 2004 2005 <b>STRIKEOUT</b> 1980	Joe Guntz Justin Cassel Jason Dominguez Darren Norris  S Gene Lambert	85 99 81.1 67	1999 2000 2001 2002 2003	Mike Kunes Joe Guntz Joe Guntz Joe Guntz Justin Cassel	11 11 12 9 13	1986 1987 1988 1989 1990 1991	Mark Schauer Pierre Amado Pierre Amado Derek Wallace Reed McMackin Brandon Nickens Brandon Nickens		14 11 16 13 15 8
2002 2003 2004 2005 <b>STRIKEOUT</b> 1980 1981	Joe Guntz Justin Cassel Jason Dominguez Darren Norris	85 99 81.1 67	1999 2000 2001 2002 2003 2004 2005	Mike Kunes Joe Guntz Joe Guntz Joe Guntz Justin Cassel Jason Dominguez	11 11 12 9 13 10	1986 1987 1988 1989 1990 1991 1992 1993	Mark Schauer Pierre Amado Pierre Amado Derek Wallace Reed McMackin Brandon Nickens Brandon Nickens Jim DeBiase		14 11 16 13 15 8 12
2002 2003 2004 2005 <b>STRIKEOUT</b> 1980	Joe Guntz Justin Cassel Jason Dominguez Darren Norris  S Gene Lambert	85 99 81.1 67	1999 2000 2001 2002 2003 2004	Mike Kunes Joe Guntz Joe Guntz Joe Guntz Justin Cassel Jason Dominguez	11 11 12 9 13 10	1986 1987 1988 1989 1990 1991 1992 1993 1994	Mark Schauer Pierre Amado Pierre Amado Derek Wallace Reed McMackin Brandon Nickens Brandon Nickens Jim DeBiase Jim DeBiase		14 11 16 13 15 8 12 15
2002 2003 2004 2005 <b>STRIKEOUT</b> 1980 1981	Joe Guntz Justin Cassel Jason Dominguez Darren Norris  S Gene Lambert Glen Braybrooks	85 99 81.1 67 86 95	1999 2000 2001 2002 2003 2004 2005	Mike Kunes Joe Guntz Joe Guntz Joe Guntz Justin Cassel Jason Dominguez	11 11 12 9 13 10	1986 1987 1988 1989 1990 1991 1992 1993 1994 1995	Mark Schauer Pierre Amado Pierre Amado Derek Wallace Reed McMackin Brandon Nickens Jim DeBiase Jim DeBiase Fred Farzaneh		14 11 16 13 15 8 12 15 14
2002 2003 2004 2005 <b>STRIKEOUT</b> 1980 1981 1982 1983	Joe Guntz Justin Cassel Jason Dominguez Darren Norris  S  Gene Lambert Glen Braybrooks Brian Wood Keith Nicholson	85 99 81.1 67 86 95 106 100	1999 2000 2001 2002 2003 2004 2005 <b>SHUTOUTS</b> 1980	Mike Kunes Joe Guntz Joe Guntz Joe Guntz Justin Cassel Jason Dominguez Darren Norris	11 11 12 9 13 10 5	1986 1987 1988 1989 1990 1991 1992 1993 1994 1995 1996	Mark Schauer Pierre Amado Pierre Amado Derek Wallace Reed McMackin Brandon Nickens Brandon Nickens Jim DeBiase Jim DeBiase Fred Farzaneh Andrew Silver		14 11 16 13 15 8 12 15 14 8
2002 2003 2004 2005 <b>STRIKEOUT</b> 1980 1981 1982 1983 1984	Joe Guntz Justin Cassel Jason Dominguez Darren Norris  S  Gene Lambert Glen Braybrooks Brian Wood Keith Nicholson Bill Berry	85 99 81.1 67 86 95 106 100 75	1999 2000 2001 2002 2003 2004 2005 <b>SHUTOUTS</b> 1980 1981	Mike Kunes Joe Guntz Joe Guntz Joe Guntz Justin Cassel Jason Dominguez Darren Norris  None Glen Braybrooks	11 11 12 9 13 10 5	1986 1987 1988 1989 1990 1991 1992 1993 1994 1995	Mark Schauer Pierre Amado Pierre Amado Derek Wallace Reed McMackin Brandon Nickens Jim DeBiase Jim DeBiase Fred Farzaneh		14 11 16 13 15 8 12 15 14
2002 2003 2004 2005 <b>STRIKEOUT</b> 1980 1981 1982 1983 1984 1985	Joe Guntz Justin Cassel Jason Dominguez Darren Norris  S  Gene Lambert Glen Braybrooks Brian Wood Keith Nicholson Bill Berry Bill Berry	85 99 81.1 67 86 95 106 100 75 95	1999 2000 2001 2002 2003 2004 2005 <b>SHUTOUTS</b> 1980 1981 1982	Mike Kunes Joe Guntz Joe Guntz Joe Guntz Justin Cassel Jason Dominguez Darren Norris  None Glen Braybrooks Brian Wood	11 11 12 9 13 10 5	1986 1987 1988 1989 1990 1991 1992 1993 1994 1995 1996	Mark Schauer Pierre Amado Pierre Amado Derek Wallace Reed McMackin Brandon Nickens Brandon Nickens Jim DeBiase Jim DeBiase Fred Farzaneh Andrew Silver		14 11 16 13 15 8 12 15 14 8
2002 2003 2004 2005 <b>STRIKEOUT</b> 1980 1981 1982 1983 1984 1985 1986	Joe Guntz Justin Cassel Jason Dominguez Darren Norris  Gene Lambert Glen Braybrooks Brian Wood Keith Nicholson Bill Berry Bill Berry Mark Schauer	85 99 81.1 67 86 95 106 100 75 95 53	1999 2000 2001 2002 2003 2004 2005 <b>SHUTOUTS</b> 1980 1981	Mike Kunes Joe Guntz Joe Guntz Joe Guntz Justin Cassel Jason Dominguez Darren Norris  None Glen Braybrooks Brian Wood Keith Nicholson	11 11 12 9 13 10 5	1986 1987 1988 1989 1990 1991 1992 1993 1994 1995 1996 1997	Mark Schauer Pierre Amado Pierre Amado Derek Wallace Reed McMackin Brandon Nickens Jim DeBiase Jim DeBiase Fred Farzaneh Andrew Silver Ismael Marin Mike Kunes		14 11 16 13 15 8 12 15 14 8 10 11
2002 2003 2004 2005 <b>STRIKEOUT</b> 1980 1981 1982 1983 1984 1985 1986 1987	Joe Guntz Justin Cassel Jason Dominguez Darren Norris  S  Gene Lambert Glen Braybrooks Brian Wood Keith Nicholson Bill Berry Bill Berry Mark Schauer Pierre Amado	85 99 81.1 67 86 95 106 100 75 95 53 53	1999 2000 2001 2002 2003 2004 2005 <b>SHUTOUTS</b> 1980 1981 1982 1983	Mike Kunes Joe Guntz Joe Guntz Joe Guntz Justin Cassel Jason Dominguez Darren Norris  None Glen Braybrooks Brian Wood Keith Nicholson Steve Reed	11 11 12 9 13 10 5	1986 1987 1988 1989 1990 1991 1992 1993 1994 1995 1996 1997 1998	Mark Schauer Pierre Amado Pierre Amado Derek Wallace Reed McMackin Brandon Nickens Jim DeBiase Jim DeBiase Fred Farzaneh Andrew Silver Ismael Marin Mike Kunes		14 11 16 13 15 8 12 15 14 8 10 11 11
2002 2003 2004 2005 <b>STRIKEOUT</b> 1980 1981 1982 1983 1984 1985 1986 1987 1988	Joe Guntz Justin Cassel Jason Dominguez Darren Norris  Gene Lambert Glen Braybrooks Brian Wood Keith Nicholson Bill Berry Bill Berry Mark Schauer Pierre Amado Pierre Amado	85 99 81.1 67 86 95 106 100 75 95 53 53 66	1999 2000 2001 2002 2003 2004 2005 <b>SHUTOUTS</b> 1980 1981 1982	Mike Kunes Joe Guntz Joe Guntz Joe Guntz Justin Cassel Jason Dominguez Darren Norris  None Glen Braybrooks Brian Wood Keith Nicholson Steve Reed Bill Berry	11 11 12 9 13 10 5	1986 1987 1988 1989 1990 1991 1992 1993 1994 1995 1996 1997	Mark Schauer Pierre Amado Pierre Amado Derek Wallace Reed McMackin Brandon Nickens Brandon Nickens Jim DeBiase Jim DeBiase Fred Farzaneh Andrew Silver Ismael Marin Mike Kunes Joe Guntz		14 11 16 13 15 8 12 15 14 8 10 11 13 12 12
2002 2003 2004 2005 <b>STRIKEOUT</b> 1980 1981 1982 1983 1984 1985 1986 1987 1988 1989	Joe Guntz Justin Cassel Jason Dominguez Darren Norris  S  Gene Lambert Glen Braybrooks Brian Wood Keith Nicholson Bill Berry Bill Berry Mark Schauer Pierre Amado Pierre Amado Derek Wallace	85 99 81.1 67 86 95 106 100 75 95 53 53 66 78	1999 2000 2001 2002 2003 2004 2005 <b>SHUTOUTS</b> 1980 1981 1982 1983	Mike Kunes Joe Guntz Joe Guntz Joe Guntz Justin Cassel Jason Dominguez Darren Norris  None Glen Braybrooks Brian Wood Keith Nicholson Steve Reed Bill Berry Darrin Dotson	11 11 12 9 13 10 5	1986 1987 1988 1989 1990 1991 1992 1993 1994 1995 1996 1997 1998 1999 2000	Mark Schauer Pierre Amado Pierre Amado Derek Wallace Reed McMackin Brandon Nickens Jim DeBiase Jim DeBiase Fred Farzaneh Andrew Silver Ismael Marin Mike Kunes Mike Kunes Joe Guntz Sean Richards		14 11 16 13 15 8 12 15 14 8 10 11 13 12 12
2002 2003 2004 2005 <b>STRIKEOUT</b> 1980 1981 1982 1983 1984 1985 1986 1987 1988 1989	Joe Guntz Justin Cassel Jason Dominguez Darren Norris  Gene Lambert Glen Braybrooks Brian Wood Keith Nicholson Bill Berry Bill Berry Bill Berry Mark Schauer Pierre Amado Pierre Amado Derek Wallace Reed McMackin	85 99 81.1 67 86 95 106 100 75 95 53 53 66 78 73	1999 2000 2001 2002 2003 2004 2005 <b>SHUTOUTS</b> 1980 1981 1982 1983 1984	Mike Kunes Joe Guntz Joe Guntz Joe Guntz Justin Cassel Jason Dominguez Darren Norris  None Glen Braybrooks Brian Wood Keith Nicholson Steve Reed Bill Berry Darrin Dotson Bill Berry	11 11 12 9 13 10 5	1986 1987 1988 1989 1990 1991 1992 1993 1994 1995 1996 1997 1998 1999 2000	Mark Schauer Pierre Amado Pierre Amado Derek Wallace Reed McMackin Brandon Nickens Jim DeBiase Jim DeBiase Fred Farzaneh Andrew Silver Ismael Marin Mike Kunes Mike Kunes Joe Guntz Sean Richards Joe Guntz		14 11 16 13 15 8 12 15 14 8 10 11 13 12 12 12
2002 2003 2004 2005 <b>STRIKEOUT</b> 1980 1981 1982 1983 1984 1985 1986 1987 1988 1989 1990 1991	Joe Guntz Justin Cassel Jason Dominguez Darren Norris  Gene Lambert Glen Braybrooks Brian Wood Keith Nicholson Bill Berry Bill Berry Mark Schauer Pierre Amado Pierre Amado Derek Wallace Reed McMackin Anthony Moreno	85 99 81.1 67 86 95 106 100 75 95 53 53 66 78 73 39	1999 2000 2001 2002 2003 2004 2005 <b>SHUTOUTS</b> 1980 1981 1982 1983 1984	Mike Kunes Joe Guntz Joe Guntz Joe Guntz Joe Guntz Justin Cassel Jason Dominguez Darren Norris  None Glen Braybrooks Brian Wood Keith Nicholson Steve Reed Bill Berry Darrin Dotson Bill Berry Mark Schauer	11 11 12 9 13 10 5	1986 1987 1988 1989 1990 1991 1992 1993 1994 1995 1996 1997 1998 1999 2000	Mark Schauer Pierre Amado Pierre Amado Derek Wallace Reed McMackin Brandon Nickens Jim DeBiase Jim DeBiase Fred Farzaneh Andrew Silver Ismael Marin Mike Kunes Joe Guntz Sean Richards Joe Guntz Joe Guntz		14 11 16 13 15 8 12 15 14 8 10 11 13 12 12 12 12
2002 2003 2004 2005 <b>STRIKEOUT</b> 1980 1981 1982 1983 1984 1985 1986 1987 1988 1989 1990 1991	Joe Guntz Justin Cassel Jason Dominguez Darren Norris  Gene Lambert Glen Braybrooks Brian Wood Keith Nicholson Bill Berry Bill Berry Mark Schauer Pierre Amado Pierre Amado Derek Wallace Reed McMackin Anthony Moreno Brandon Nickens	85 99 81.1 67 86 95 106 100 75 95 53 53 66 78 73 39 53	1999 2000 2001 2002 2003 2004 2005 <b>SHUTOUTS</b> 1980 1981 1982 1983 1984	Mike Kunes Joe Guntz Joe Guntz Joe Guntz Justin Cassel Jason Dominguez Darren Norris  None Glen Braybrooks Brian Wood Keith Nicholson Steve Reed Bill Berry Darrin Dotson Bill Berry Mark Schauer Shawn Bowen	11 11 12 9 13 10 5	1986 1987 1988 1989 1990 1991 1992 1993 1994 1995 1996 1997 1998 1999 2000	Mark Schauer Pierre Amado Pierre Amado Derek Wallace Reed McMackin Brandon Nickens Jim DeBiase Jim DeBiase Fred Farzaneh Andrew Silver Ismael Marin Mike Kunes Mike Kunes Joe Guntz Sean Richards Joe Guntz Joe Guntz Justin Cassel		14 11 16 13 15 8 12 15 14 8 10 11 13 12 12 12 12 13
2002 2003 2004 2005 <b>STRIKEOUT</b> 1980 1981 1982 1983 1984 1985 1986 1987 1988 1989 1990 1991 1992 1993	Joe Guntz Justin Cassel Jason Dominguez Darren Norris  Gene Lambert Glen Braybrooks Brian Wood Keith Nicholson Bill Berry Bill Berry Mark Schauer Pierre Amado Pierre Amado Derek Wallace Reed McMackin Anthony Moreno Brandon Nickens Jim DeBiase	85 99 81.1 67 86 95 106 100 75 95 53 66 78 73 39 53 53	1999 2000 2001 2002 2003 2004 2005 <b>SHUTOUTS</b> 1980 1981 1982 1983 1984 1985 1986 1987 1988	Mike Kunes Joe Guntz Joe Guntz Joe Guntz Justin Cassel Jason Dominguez Darren Norris  None Glen Braybrooks Brian Wood Keith Nicholson Steve Reed Bill Berry Darrin Dotson Bill Berry Mark Schauer Shawn Bowen Pierre Amado	11 11 12 9 13 10 5	1986 1987 1988 1989 1990 1991 1992 1993 1994 1995 1996 1997 1998 1999 2000	Mark Schauer Pierre Amado Pierre Amado Derek Wallace Reed McMackin Brandon Nickens Brandon Nickens Jim DeBiase Fred Farzaneh Andrew Silver Ismael Marin Mike Kunes Mike Kunes Joe Guntz Sean Richards Joe Guntz Justin Cassel Jason Dominguez	·	14 11 16 13 15 8 12 15 14 8 10 11 13 12 12 12 13 12 15
2002 2003 2004 2005 <b>STRIKEOUT</b> 1980 1981 1982 1983 1984 1985 1986 1987 1988 1989 1990 1991	Joe Guntz Justin Cassel Jason Dominguez Darren Norris  Gene Lambert Glen Braybrooks Brian Wood Keith Nicholson Bill Berry Bill Berry Mark Schauer Pierre Amado Pierre Amado Derek Wallace Reed McMackin Anthony Moreno Brandon Nickens	85 99 81.1 67 86 95 106 100 75 95 53 53 66 78 73 39 53	1999 2000 2001 2002 2003 2004 2005 <b>SHUTOUTS</b> 1980 1981 1982 1983 1984	Mike Kunes Joe Guntz Joe Guntz Joe Guntz Justin Cassel Jason Dominguez Darren Norris  None Glen Braybrooks Brian Wood Keith Nicholson Steve Reed Bill Berry Darrin Dotson Bill Berry Mark Schauer Shawn Bowen	11 11 12 9 13 10 5	1986 1987 1988 1989 1990 1991 1992 1993 1994 1995 1996 1997 1998 1999 2000 2001 2002 2003 2004	Mark Schauer Pierre Amado Pierre Amado Derek Wallace Reed McMackin Brandon Nickens Jim DeBiase Jim DeBiase Fred Farzaneh Andrew Silver Ismael Marin Mike Kunes Mike Kunes Joe Guntz Sean Richards Joe Guntz Justin Cassel Jason Dominguez Jake Norton	·	14 11 16 13 15 8 12 15 14 8 10 11 13 12 12 12 13 12 15 13
2002 2003 2004 2005 <b>STRIKEOUT</b> 1980 1981 1982 1983 1984 1985 1986 1987 1988 1989 1990 1991 1992 1993 1994	Joe Guntz Justin Cassel Jason Dominguez Darren Norris  Gene Lambert Glen Braybrooks Brian Wood Keith Nicholson Bill Berry Bill Berry Bill Berry Mark Schauer Pierre Amado Pierre Amado Derek Wallace Reed McMackin Anthony Moreno Brandon Nickens Jim DeBiase Jim DeBiase	85 99 81.1 67 86 95 106 100 75 95 53 53 66 78 73 39 53 58	1999 2000 2001 2002 2003 2004 2005 <b>SHUTOUTS</b> 1980 1981 1982 1983 1984 1985 1986 1987 1988	Mike Kunes Joe Guntz Joe Guntz Joe Guntz Justin Cassel Jason Dominguez Darren Norris  None Glen Braybrooks Brian Wood Keith Nicholson Steve Reed Bill Berry Darrin Dotson Bill Berry Mark Schauer Shawn Bowen Pierre Amado Derek Wallace	11 11 12 9 13 10 5	1986 1987 1988 1989 1990 1991 1992 1993 1994 1995 1996 1997 1998 1999 2000	Mark Schauer Pierre Amado Pierre Amado Derek Wallace Reed McMackin Brandon Nickens Brandon Nickens Jim DeBiase Fred Farzaneh Andrew Silver Ismael Marin Mike Kunes Mike Kunes Joe Guntz Sean Richards Joe Guntz Justin Cassel Jason Dominguez	ı	14 11 16 13 15 8 12 15 14 8 10 11 13 12 12 12 13 12 15
2002 2003 2004 2005 <b>STRIKEOUT</b> 1980 1981 1982 1983 1984 1985 1986 1987 1988 1989 1990 1991 1992 1993 1994 1995	Joe Guntz Justin Cassel Jason Dominguez Darren Norris  Gene Lambert Glen Braybrooks Brian Wood Keith Nicholson Bill Berry Bill Berry Mark Schauer Pierre Amado Pierre Amado Pierre Amado Derek Wallace Reed McMackin Anthony Moreno Brandon Nickens Jim DeBiase Jim DeBiase Harry Kenoi	85 99 81.1 67 86 95 106 100 75 95 53 66 78 73 39 53 58 88	1999 2000 2001 2002 2003 2004 2005 <b>SHUTOUTS</b> 1980 1981 1982 1983 1984 1985 1986 1987 1988 1989	Mike Kunes Joe Guntz Joe Guntz Joe Guntz Joe Guntz Justin Cassel Jason Dominguez Darren Norris  None Glen Braybrooks Brian Wood Keith Nicholson Steve Reed Bill Berry Darrin Dotson Bill Berry Mark Schauer Shawn Bowen Pierre Amado Derek Wallace Reed McMackin	11 11 12 9 13 10 5	1986 1987 1988 1989 1990 1991 1992 1993 1994 1995 1996 1997 1998 1999 2000 2001 2002 2003 2004	Mark Schauer Pierre Amado Pierre Amado Derek Wallace Reed McMackin Brandon Nickens Brandon Nickens Jim DeBiase Fred Farzaneh Andrew Silver Ismael Marin Mike Kunes Mike Kunes Joe Guntz Sean Richards Joe Guntz Justin Cassel Jason Dominguez Jake Norton Darren Norris		14 11 16 13 15 8 12 15 14 8 10 11 13 12 12 12 13 12 15 13 12 12 13
2002 2003 2004 2005 <b>STRIKEOUT</b> 1980 1981 1982 1983 1984 1985 1986 1987 1988 1989 1990 1991 1992 1993 1994 1995 1996	Joe Guntz Justin Cassel Jason Dominguez Darren Norris  Gene Lambert Glen Braybrooks Brian Wood Keith Nicholson Bill Berry Bill Berry Mark Schauer Pierre Amado Pierre Amado Pierre Amado Derek Wallace Reed McMackin Anthony Moreno Brandon Nickens Jim DeBiase Jim DeBiase Harry Kenoi Greg Wold	85 99 81.1 67 86 95 106 100 75 95 53 53 66 78 73 39 53 58 88 56 50	1999 2000 2001 2002 2003 2004 2005 <b>SHUTOUTS</b> 1980 1981 1982 1983 1984 1985 1986 1987 1988 1989 1990	Mike Kunes Joe Guntz Joe Guntz Joe Guntz Joe Guntz Justin Cassel Jason Dominguez Darren Norris  None Glen Braybrooks Brian Wood Keith Nicholson Steve Reed Bill Berry Darrin Dotson Bill Berry Mark Schauer Shawn Bowen Pierre Amado Derek Wallace Reed McMackin Brandon Nickens	11 11 12 9 13 10 5	1986 1987 1988 1989 1990 1991 1992 1993 1994 1995 1996 1997 1998 1999 2000 2001 2002 2003 2004	Mark Schauer Pierre Amado Pierre Amado Derek Wallace Reed McMackin Brandon Nickens Jim DeBiase Jim DeBiase Fred Farzaneh Andrew Silver Ismael Marin Mike Kunes Mike Kunes Joe Guntz Sean Richards Joe Guntz Justin Cassel Jason Dominguez Jake Norton		14 11 16 13 15 8 12 15 14 8 10 11 13 12 12 12 13 12 15 13 12 12 13
2002 2003 2004 2005 <b>STRIKEOUT</b> 1980 1981 1982 1983 1984 1985 1986 1987 1990 1991 1992 1993 1994 1995 1996 1997	Joe Guntz Justin Cassel Jason Dominguez Darren Norris  Gene Lambert Glen Braybrooks Brian Wood Keith Nicholson Bill Berry Bill Berry Mark Schauer Pierre Amado Pierre Amado Derek Wallace Reed McMackin Anthony Moreno Brandon Nickens Jim DeBiase Jim DeBiase Harry Kenoi Greg Wold Greg Wold	85 99 81.1 67 86 95 106 100 75 95 53 53 66 78 73 39 53 58 88 56 50 57	1999 2000 2001 2002 2003 2004 2005 <b>SHUTOUTS</b> 1980 1981 1982 1983 1984 1985 1986 1987 1988 1989	Mike Kunes Joe Guntz Joe Guntz Joe Guntz Justin Cassel Jason Dominguez Darren Norris  None Glen Braybrooks Brian Wood Keith Nicholson Steve Reed Bill Berry Darrin Dotson Bill Berry Mark Schauer Shawn Bowen Pierre Amado Derek Wallace Reed McMackin Brandon Nickens Eric Holliday	11 11 12 9 13 10 5	1986 1987 1988 1989 1990 1991 1992 1993 1994 1995 1996 1997 1998 1999 2000 2001 2002 2003 2004	Mark Schauer Pierre Amado Pierre Amado Derek Wallace Reed McMackin Brandon Nickens Brandon Nickens Jim DeBiase Jim DeBiase Fred Farzaneh Andrew Silver Ismael Marin Mike Kunes Mike Kunes Joe Guntz Sean Richards Joe Guntz Joe Guntz Joe Guntz Joe Guntz Justin Cassel Jason Dominguez Jake Norton Darren Norris		14 11 16 13 15 8 12 15 14 8 10 11 13 12 12 12 13 12 15 13
2002 2003 2004 2005 <b>STRIKEOUT</b> 1980 1981 1982 1983 1984 1985 1986 1987 1988 1989 1990 1991 1992 1993 1994 1995 1996 1997 1998	Joe Guntz Justin Cassel Jason Dominguez Darren Norris  Gene Lambert Glen Braybrooks Brian Wood Keith Nicholson Bill Berry Bill Berry Bill Berry Mark Schauer Pierre Amado Pierre Amado Derek Wallace Reed McMackin Anthony Moreno Brandon Nickens Jim DeBiase Jim DeBiase Harry Kenoi Greg Wold Greg Wold Mike Kunes	85 99 81.1 67 86 95 106 100 75 95 53 53 66 78 73 39 53 58 88 56 50 57 82	1999 2000 2001 2002 2003 2004 2005 <b>SHUTOUTS</b> 1980 1981 1982 1983 1984 1985 1986 1987 1988 1989 1990 1991	Mike Kunes Joe Guntz Joe Guntz Joe Guntz Joe Guntz Justin Cassel Jason Dominguez Darren Norris  None Glen Braybrooks Brian Wood Keith Nicholson Steve Reed Bill Berry Darrin Dotson Bill Berry Mark Schauer Shawn Bowen Pierre Amado Derek Wallace Reed McMackin Brandon Nickens Eric Holliday Brandon Nickens	11 11 12 9 13 10 5	1986 1987 1988 1989 1990 1991 1992 1993 1994 1995 1996 1997 1998 1999 2000  2001 2002 2003 2004  2005	Mark Schauer Pierre Amado Pierre Amado Derek Wallace Reed McMackin Brandon Nickens Brandon Nickens Jim DeBiase Fred Farzaneh Andrew Silver Ismael Marin Mike Kunes Mike Kunes Joe Guntz Sean Richards Joe Guntz Justin Cassel Jason Dominguez Jake Norton Darren Norris	ing Recor	14 11 16 13 15 8 12 15 14 8 10 11 13 12 12 12 13 12 15 13 12
2002 2003 2004 2005 <b>STRIKEOUT</b> 1980 1981 1982 1983 1984 1985 1986 1987 1988 1989 1990 1991 1992 1993 1994 1995 1996 1997	Joe Guntz Justin Cassel Jason Dominguez Darren Norris  Gene Lambert Glen Braybrooks Brian Wood Keith Nicholson Bill Berry Bill Berry Mark Schauer Pierre Amado Pierre Amado Pierre Amado Derek Wallace Reed McMackin Anthony Moreno Brandon Nickens Jim DeBiase Jim DeBiase Jim DeBiase Harry Kenoi Greg Wold Greg Wold Mike Kunes Mike Kunes	85 99 81.1 67 86 95 106 100 75 95 53 66 78 73 39 53 58 88 56 50 57 82 70	1999 2000 2001 2001 2002 2003 2004 2005  SHUTOUTS 1980 1981 1982 1983 1984  1985 1986 1987 1988 1989 1990 1991 1990 1991 1992	Mike Kunes Joe Guntz Joe Guntz Joe Guntz Joe Guntz Justin Cassel Jason Dominguez Darren Norris  None Glen Braybrooks Brian Wood Keith Nicholson Steve Reed Bill Berry Darrin Dotson Bill Berry Mark Schauer Shawn Bowen Pierre Amado Derek Wallace Reed McMackin Brandon Nickens Eric Holliday Brandon Nickens Harry Kenoi	11 11 12 9 13 10 5	1986 1987 1988 1989 1990 1991 1992 1993 1994 1995 1996 1997 1998 1999 2000 2001 2002 2003 2004 2005	Mark Schauer Pierre Amado Pierre Amado Derek Wallace Reed McMackin Brandon Nickens Brandon Nickens Jim DeBiase Jim DeBiase Fred Farzaneh Andrew Silver Ismael Marin Mike Kunes Mike Kunes Joe Guntz Sean Richards Joe Guntz Justin Cassel Jason Dominguez Jake Norton Darren Norris  dividual Season Batt	ing Recor	14 11 16 13 15 8 12 15 14 8 10 11 13 12 12 12 13 12 15 13 12
2002 2003 2004 2005 <b>STRIKEOUT</b> 1980 1981 1982 1983 1984 1985 1986 1987 1988 1989 1990 1991 1992 1993 1994 1995 1996 1997 1998	Joe Guntz Justin Cassel Jason Dominguez Darren Norris  Gene Lambert Glen Braybrooks Brian Wood Keith Nicholson Bill Berry Bill Berry Mark Schauer Pierre Amado Pierre Amado Pierre Amado Derek Wallace Reed McMackin Anthony Moreno Brandon Nickens Jim DeBiase Jim DeBiase Jim DeBiase Harry Kenoi Greg Wold Greg Wold Mike Kunes Mike Kunes Joe Guntz	85 99 81.1 67 86 95 106 100 75 95 53 53 53 66 78 73 39 53 58 88 56 50 57 82 70 67	1999 2000 2001 2001 2002 2003 2004 2005  SHUTOUTS 1980 1981 1982 1983 1984 1985 1986 1987 1988 1989 1990 1991 1992 1993 1994	Mike Kunes Joe Guntz Joe Guntz Joe Guntz Joe Guntz Justin Cassel Jason Dominguez Darren Norris  None Glen Braybrooks Brian Wood Keith Nicholson Steve Reed Bill Berry Darrin Dotson Bill Berry Darrin Dotson Bill Berry Darrin Mark Schauer Shawn Bowen Pierre Amado Derek Wallace Reed McMackin Brandon Nickens Eric Holliday Brandon Nickens Harry Kenoi Jim DeBiase	11 11 12 9 13 10 5	1986 1987 1988 1989 1990 1991 1992 1993 1994 1995 1996 1997 1998 1999 2000 2001 2002 2003 2004 2005 Inc AT BATS Rank 1.	Mark Schauer Pierre Amado Pierre Amado Derek Wallace Reed McMackin Brandon Nickens Jim DeBiase Jim DeBiase Fred Farzaneh Andrew Silver Ismael Marin Mike Kunes Mike Kunes Joe Guntz Joe Guntz Joe Guntz Justin Cassel Jason Dominguez Jake Norton Darren Norris  dividual Season Batt	ing Recor	14 11 16 13 15 8 12 15 14 8 10 11 13 12 12 12 12 13 12 15 13 12 15 13
2002 2003 2004 2005 <b>STRIKEOUT</b> 1980 1981 1982 1983 1984 1985 1986 1987 1988 1989 1990 1991 1992 1993 1994 1995 1996 1997 1998 1999 2000 2001	Joe Guntz Justin Cassel Jason Dominguez Darren Norris  Gene Lambert Glen Braybrooks Brian Wood Keith Nicholson Bill Berry Bill Berry Mark Schauer Pierre Amado Pierre Amado Derek Wallace Reed McMackin Anthony Moreno Brandon Nickens Jim DeBiase Jim DeBiase Harry Kenoi Greg Wold Greg Wold Mike Kunes Mike Kunes Joe Guntz Joe Guntz	85 99 81.1 67 86 95 106 100 75 95 53 53 53 53 58 88 56 50 57 82 70 67 80	1999 2000 2001 2002 2003 2004 2005  SHUTOUTS 1980 1981 1982 1983  1984  1985 1986 1987 1988 1989 1990 1991 1992 1993 1994 1995	Mike Kunes Joe Guntz Joe Guntz Joe Guntz Justin Cassel Jason Dominguez Darren Norris  None Glen Braybrooks Brian Wood Keith Nicholson Steve Reed Bill Berry Darrin Dotson Bill Berry Mark Schauer Shawn Bowen Pierre Amado Derek Wallace Reed McMackin Brandon Nickens Eric Holliday Brandon Nickens Harry Kenoi Jim DeBiase Fred Farzaneh	11 11 12 9 13 10 5	1986 1987 1988 1989 1990 1991 1992 1993 1994 1995 1996 1997 1998 1999 2000 2001 2002 2003 2004 2005 Inc AT BATS Rank 1. 2.	Mark Schauer Pierre Amado Pierre Amado Pierre Amado Derek Wallace Reed McMackin Brandon Nickens Jim DeBiase Jim DeBiase Fred Farzaneh Andrew Silver Ismael Marin Mike Kunes Mike Kunes Joe Guntz Sean Richards Joe Guntz Joe Guntz Justin Cassel Jason Dominguez Jake Norton Darren Norris   Bividual Season Batt  Player Willie Cabrera Gregg Wallis	Year 2004 2001	14 11 16 13 15 8 12 15 14 8 10 11 13 12 12 12 13 12 12 13 12 15 13 13 12 15 18
2002 2003 2004 2005 STRIKEOUT 1980 1981 1982 1983 1984 1985 1986 1987 1988 1989 1990 1991 1992 1993 1994 1995 1996 1997 1998 1999 2000 2001 2002	Joe Guntz Justin Cassel Jason Dominguez Darren Norris  Gene Lambert Glen Braybrooks Brian Wood Keith Nicholson Bill Berry Bill Berry Bill Berry Mark Schauer Pierre Amado Pierre Amado Derek Wallace Reed McMackin Anthony Moreno Brandon Nickens Jim DeBiase Jim DeBiase Jim DeBiase Harry Kenoi Greg Wold Greg Wold Greg Wold Mike Kunes Mike Kunes Joe Guntz Joe Guntz Joe Guntz Justin Cassel	85 99 81.1 67 86 95 106 100 75 95 53 53 66 78 73 39 53 58 88 56 50 57 82 70 67 80 80 80	1999 2000 2001 2001 2002 2003 2004 2005  SHUTOUTS 1980 1981 1982 1983 1984  1985 1986 1987 1988 1989 1990 1991 1992 1993 1994 1995 1996	Mike Kunes Joe Guntz Joe Guntz Joe Guntz Joe Guntz Justin Cassel Jason Dominguez Darren Norris  None Glen Braybrooks Brian Wood Keith Nicholson Steve Reed Bill Berry Darrin Dotson Bill Berry Mark Schauer Shawn Bowen Pierre Amado Derek Wallace Reed McMackin Brandon Nickens Eric Holliday Brandon Nickens Harry Kenoi Jim DeBiase Fred Farzaneh Greg Wold	11 11 12 9 13 10 5	1986 1987 1988 1989 1990 1991 1992 1993 1994 1995 1996 1997 1998 1999 2000 2001 2002 2003 2004 2005 Inc AT BATS Rank 1.	Mark Schauer Pierre Amado Pierre Amado Derek Wallace Reed McMackin Brandon Nickens Jim DeBiase Fred Farzaneh Andrew Silver Ismael Marin Mike Kunes Mike Kunes Joe Guntz Sean Richards Joe Guntz Justin Cassel Jason Dominguez Jake Norton Darren Norris  Sividual Season Batt  Player Willie Cabrera Gregg Wallis Ray Daryabigi	Year 2004 2001 1994	14 11 16 13 15 8 12 15 14 8 10 11 13 12 12 13 12 15 11 13 12 12 13 13 12 15 15 11 11 11 11 12 12 13 14 14 15 15 16 17 17 18 18 18 18 18 18 18 18 18 18 18 18 18
2002 2003 2004 2005 <b>STRIKEOUT</b> 1980 1981 1982 1983 1984 1985 1986 1987 1988 1989 1990 1991 1992 1993 1994 1995 1996 1997 1998 1999 2000 2001	Joe Guntz Justin Cassel Jason Dominguez Darren Norris  Gene Lambert Glen Braybrooks Brian Wood Keith Nicholson Bill Berry Bill Berry Mark Schauer Pierre Amado Pierre Amado Derek Wallace Reed McMackin Anthony Moreno Brandon Nickens Jim DeBiase Jim DeBiase Harry Kenoi Greg Wold Greg Wold Mike Kunes Mike Kunes Joe Guntz Joe Guntz	85 99 81.1 67 86 95 106 100 75 95 53 53 53 53 58 88 56 50 57 82 70 67 80	1999 2000 2001 2002 2003 2004 2005  SHUTOUTS 1980 1981 1982 1983  1984  1985 1986 1987 1988 1989 1990 1991 1992 1993 1994 1995	Mike Kunes Joe Guntz Joe Guntz Joe Guntz Justin Cassel Jason Dominguez Darren Norris  None Glen Braybrooks Brian Wood Keith Nicholson Steve Reed Bill Berry Darrin Dotson Bill Berry Mark Schauer Shawn Bowen Pierre Amado Derek Wallace Reed McMackin Brandon Nickens Eric Holliday Brandon Nickens Harry Kenoi Jim DeBiase Fred Farzaneh	11 11 12 9 13 10 5	1986 1987 1988 1989 1990 1991 1992 1993 1994 1995 1996 1997 1998 1999 2000 2001 2002 2003 2004 2005 Inc AT BATS Rank 1. 2.	Mark Schauer Pierre Amado Pierre Amado Pierre Amado Derek Wallace Reed McMackin Brandon Nickens Jim DeBiase Jim DeBiase Fred Farzaneh Andrew Silver Ismael Marin Mike Kunes Mike Kunes Joe Guntz Sean Richards Joe Guntz Joe Guntz Justin Cassel Jason Dominguez Jake Norton Darren Norris   Bividual Season Batt  Player Willie Cabrera Gregg Wallis	Year 2004 2001	14 11 16 16 13 15 8 12 15 14 8 10 11 13 12 12 12 13 12 12 13 12 12 15 13 12 12 15 13 13 12 12 18
2002 2003 2004 2005 <b>STRIKEOUT</b> 1980 1981 1982 1983 1984 1985 1986 1987 1990 1991 1992 1993 1994 1995 1996 1997 1998 1999 2000 2001 2002 2003	Joe Guntz Justin Cassel Jason Dominguez Darren Norris  Gene Lambert Glen Braybrooks Brian Wood Keith Nicholson Bill Berry Bill Berry Mark Schauer Pierre Amado Pierre Amado Pierre Amado Derek Wallace Reed McMackin Anthony Moreno Brandon Nickens Jim DeBiase Jim DeBiase Jim DeBiase Jim DeBiase Harry Kenoi Greg Wold Greg Wold Greg Wold Mike Kunes Joe Guntz Joe Guntz Justin Cassel Justin Cassel	85 99 81.1 67 86 95 106 100 75 95 53 66 78 73 39 53 58 88 56 50 57 82 70 67 80 80 80	1999 2000 2001 2001 2002 2003 2004 2005  SHUTOUTS 1980 1981 1982 1983 1984  1985 1986 1987 1988 1989 1990 1991 1992 1993 1994 1995 1996 1997	Mike Kunes Joe Guntz Joe Guntz Joe Guntz Joe Guntz Justin Cassel Jason Dominguez Darren Norris  None Glen Braybrooks Brian Wood Keith Nicholson Steve Reed Bill Berry Darrin Dotson Bill Berry Mark Schauer Shawn Bowen Pierre Amado Derek Wallace Reed McMackin Brandon Nickens Eric Holliday Brandon Nickens Eric Holliday Brandon Nickens Farry Kenoi Jim DeBiase Fred Farzaneh Greg Wold Ismael Marin	11 11 12 9 13 10 5	1986 1987 1988 1989 1990 1991 1992 1993 1994 1995 1996 1997 1998 1999 2000 2001 2002 2003 2004 2005 Inc AT BATS Rank 1. 2.	Mark Schauer Pierre Amado Pierre Amado Derek Wallace Reed McMackin Brandon Nickens Jim DeBiase Fred Farzaneh Andrew Silver Ismael Marin Mike Kunes Mike Kunes Joe Guntz Sean Richards Joe Guntz Justin Cassel Jason Dominguez Jake Norton Darren Norris  Sividual Season Batt  Player Willie Cabrera Gregg Wallis Ray Daryabigi	Year 2004 2001 1994	14 11 16 13 15 8 12 15 14 8 10 11 13 12 12 12 13 12 15 13 12 15 13 12 15 13 11 11 13 12 11 11 13 11 11 13 11 11 11 13 11 11 11
2002 2003 2004 2005 <b>STRIKEOUT</b> 1980 1981 1982 1983 1984 1985 1986 1987 1988 1989 1990 1991 1992 1993 1994 1995 1996 1997 1998 1999 2000 2001 2002 2003 2004	Joe Guntz Justin Cassel Jason Dominguez Darren Norris  Gene Lambert Glen Braybrooks Brian Wood Keith Nicholson Bill Berry Bill Berry Mark Schauer Pierre Amado Pierre Amado Pierre Amado Derek Wallace Reed McMackin Anthony Moreno Brandon Nickens Jim DeBiase Jim DeBiase Harry Kenoi Greg Wold Greg Wold Mike Kunes Mike Kunes Mike Kunes Joe Guntz Justin Cassel Justin Cassel Jason Dominguez	85 99 81.1 67 86 95 106 100 75 95 53 53 66 78 73 39 53 58 88 56 50 57 82 70 67 80 80 119 93	1999 2000 2001 2001 2002 2003 2004 2005  SHUTOUTS 1980 1981 1982 1983 1984 1985 1986 1987 1988 1989 1990 1991 1992 1993 1994 1995 1996 1997 1998	Mike Kunes Joe Guntz Joe Guntz Joe Guntz Joe Guntz Justin Cassel Jason Dominguez Darren Norris  None Glen Braybrooks Brian Wood Keith Nicholson Steve Reed Bill Berry Darrin Dotson Bill Berry Mark Schauer Shawn Bowen Pierre Amado Derek Wallace Reed McMackin Brandon Nickens Eric Holliday Brandon Nickens Harry Kenoi Jim DeBiase Fred Farzaneh Greg Wold Ismael Marin Mike Kunes	11 11 12 9 13 10 5	1986 1987 1988 1989 1990 1991 1992 1993 1994 1995 1996 1997 1998 1999 2000 2001 2002 2003 2004 2005 Inc AT BATS Rank 1. 2.	Mark Schauer Pierre Amado Pierre Amado Derek Wallace Reed McMackin Brandon Nickens Brandon Nickens Jim DeBiase Jim DeBiase Fred Farzaneh Andrew Silver Ismael Marin Mike Kunes Joe Guntz Sean Richards Joe Guntz Joe Guntz Joe Guntz Justin Cassel Jason Dominguez Jake Norton Darren Norris  ### Auten Auten  ### A	Year 2004 2001 1994 2004 2003	14 11 16 13 15 8 12 15 14 8 10 11 13 12 12 12 12 13 12 15 13 12 15 13 11 11 13 11 11 11 11 11 11 11 11 11
2002 2003 2004 2005 <b>STRIKEOUT</b> 1980 1981 1982 1983 1984 1985 1986 1987 1990 1991 1992 1993 1994 1995 1996 1997 1998 1999 2000 2001 2002 2003	Joe Guntz Justin Cassel Jason Dominguez Darren Norris  Gene Lambert Glen Braybrooks Brian Wood Keith Nicholson Bill Berry Bill Berry Mark Schauer Pierre Amado Pierre Amado Pierre Amado Derek Wallace Reed McMackin Anthony Moreno Brandon Nickens Jim DeBiase Jim DeBiase Jim DeBiase Jim DeBiase Harry Kenoi Greg Wold Greg Wold Greg Wold Mike Kunes Joe Guntz Joe Guntz Justin Cassel Justin Cassel	85 99 81.1 67 86 95 106 100 75 95 53 66 78 73 39 53 58 88 56 50 57 82 70 67 80 80 80	1999 2000 2001 2001 2002 2003 2004 2005  SHUTOUTS 1980 1981 1982 1983 1984  1985 1986 1987 1988 1989 1990 1991 1992 1993 1994 1995 1996 1997	Mike Kunes Joe Guntz Joe Guntz Joe Guntz Joe Guntz Justin Cassel Jason Dominguez Darren Norris  None Glen Braybrooks Brian Wood Keith Nicholson Steve Reed Bill Berry Darrin Dotson Bill Berry Darrin Dotson Bill Berry Darrin Dotson Bill Berry Erre Amado Derek Wallace Reed McMackin Brandon Nickens Eric Holliday Brandon Nickens Harry Kenoi Jim DeBiase Fred Farzaneh Greg Wold Ismael Marin Mike Kunes Mike Kunes	11 11 12 9 13 10 5	1986 1987 1988 1989 1990 1991 1992 1993 1994 1995 1996 1997 1998 1999 2000 2001 2002 2003 2004 2005 Int AT BATS Rank 1. 2. 3.	Mark Schauer Pierre Amado Pierre Amado Pierre Amado Derek Wallace Reed McMackin Brandon Nickens Brandon Nickens Jim DeBiase Fred Farzaneh Andrew Silver Ismael Marin Mike Kunes Mike Kunes Joe Guntz Sean Richards Joe Guntz Justin Cassel Jason Dominguez Jake Norton Darren Norris  ### Player Willie Cabrera Gregg Wallis Ray Daryabigi Mike Fernandez Keith Renno Jordan Sisson	Year 2004 2001 1994 2004 2003 2004	14 11 16 13 15 8 12 15 14 8 10 11 13 12 12 12 13 12 12 13 12 15 13 13 12 15 13 11 17 117 117
2002 2003 2004 2005 STRIKEOUT 1980 1981 1982 1983 1984 1985 1986 1987 1988 1990 1991 1992 1993 1994 1995 1996 1997 1998 1999 2000 2001 2002 2003 2004 2005	Joe Guntz Justin Cassel Jason Dominguez Darren Norris  Gene Lambert Glen Braybrooks Brian Wood Keith Nicholson Bill Berry Bill Berry Bill Berry Mark Schauer Pierre Amado Pierre Amado Derek Wallace Reed McMackin Anthony Moreno Brandon Nickens Jim DeBiase Jim DeBiase Harry Kenoi Greg Wold Greg Wold Mike Kunes Joe Guntz Joe Guntz Justin Cassel Justin Cassel Jason Dominguez Darren Norris	85 99 81.1 67 86 95 106 100 75 95 53 53 66 78 73 39 53 58 88 56 50 57 82 70 67 80 80 119 93	1999 2000 2001 2001 2002 2003 2004 2005  SHUTOUTS 1980 1981 1982 1983 1984  1985 1986 1987 1988 1989 1990 1991 1992 1993 1994 1995 1996 1997 1998 1999	Mike Kunes Joe Guntz Joe Guntz Joe Guntz Joe Guntz Justin Cassel Jason Dominguez Darren Norris  None Glen Braybrooks Brian Wood Keith Nicholson Steve Reed Bill Berry Darrin Dotson Bill Berry Mark Schauer Shawn Bowen Pierre Amado Derek Wallace Reed McMackin Brandon Nickens Eric Holliday Brandon Nickens Harry Kenoi Jim DeBiase Fred Farzaneh Greg Wold Ismael Marin Mike Kunes Scott Sellz	11 11 12 9 13 10 5 3 3 2 2 2 1 1 1 2 2 4 3 1 1 2 2 2 1 1 2 2 3 1 1 1 2 2 3 1 1 1 1	1986 1987 1988 1989 1990 1991 1992 1993 1994 1995 1996 1997 1998 1999 2000  2001 2002 2003 2004 2005  Inc AT BATS Rank 1. 2. 3.	Mark Schauer Pierre Amado Pierre Amado Pierre Amado Derek Wallace Reed McMackin Brandon Nickens Jim DeBiase Jim DeBiase Fred Farzaneh Andrew Silver Ismael Marin Mike Kunes Mike Kunes Joe Guntz Sean Richards Joe Guntz Justin Cassel Jason Dominguez Jake Norton Darren Norris  Sividual Season Batt  Player Willie Cabrera Gregg Wallis Ray Daryabigi Mike Fernandez Keith Renno Jordan Sisson Matt Dominguez	Year 2004 2001 1994 2004 2003 2004 2004 2004	14 11 16 13 15 8 12 15 14 8 10 11 13 12 12 12 13 12 12 15 13 12 15 13 11 13 11 13 11 11 13 11 11 13 11 11
2002 2003 2004 2005 STRIKEOUT 1980 1981 1982 1983 1984 1985 1986 1987 1988 1990 1991 1992 1993 1994 1995 1996 1997 1998 1999 2000 2001 2002 2003 2004 2005	Joe Guntz Justin Cassel Jason Dominguez Darren Norris  Gene Lambert Glen Braybrooks Brian Wood Keith Nicholson Bill Berry Bill Berry Mark Schauer Pierre Amado Pierre Amado Pierre Amado Derek Wallace Reed McMackin Anthony Moreno Brandon Nickens Jim DeBiase Jim DeBiase Harry Kenoi Greg Wold Greg Wold Mike Kunes Mike Kunes Mike Kunes Joe Guntz Justin Cassel Justin Cassel Jason Dominguez	85 99 81.1 67 86 95 106 100 75 95 53 53 66 78 73 39 53 58 88 56 50 57 82 70 67 80 80 119 93	1999 2000 2001 2001 2002 2003 2004 2005  SHUTOUTS 1980 1981 1982 1983 1984  1985 1986 1987 1988 1989 1990 1991 1992 1993 1994 1995 1996 1997 1998 1999 2000	Mike Kunes Joe Guntz Joe Guntz Joe Guntz Joe Guntz Justin Cassel Jason Dominguez Darren Norris  None Glen Braybrooks Brian Wood Keith Nicholson Steve Reed Bill Berry Darrin Dotson Bill Berry Mark Schauer Shawn Bowen Pierre Amado Derek Wallace Reed McMackin Brandon Nickens Eric Holliday Brandon Nickens Eric Holliday Brandon Nickens Fred Farzaneh Greg Wold Ismael Marin Mike Kunes Scott Sellz Joe Guntz	11 11 12 9 13 10 5	1986 1987 1988 1989 1990 1991 1992 1993 1994 1995 1996 1997 1998 1999 2000 2001 2002 2003 2004 2005 Inc AT BATS Rank 1. 2. 3.	Mark Schauer Pierre Amado Pierre Amado Pierre Amado Derek Wallace Reed McMackin Brandon Nickens Jim DeBiase Jim DeBiase Fred Farzaneh Andrew Silver Ismael Marin Mike Kunes Mike Kunes Joe Guntz Joe Guntz Joe Guntz Joe Guntz Justin Cassel Jason Dominguez Jake Norton Darren Norris   Tividual Season Batt  Player Willie Cabrera Gregg Wallis Ray Daryabigi Mike Fernandez Keith Renno Jordan Sisson Matt Dominguez Mike Moustakas	Year 2004 2001 1994 2004 2003 2004 2004 2005	14 11 16 13 15 8 12 15 14 8 10 11 13 12 12 12 13 12 15 13 12 15 13 11 11 13 12 15 11 11 13 12 11 11 13 12 11 11 13 12 11 11 13 12 11 11 13 12 11 11 13 12 11 11 11 11 11 11 11 11 11 11 11 11
2002 2003 2004 2005 STRIKEOUT 1980 1981 1982 1983 1984 1985 1986 1987 1988 1989 1990 1991 1992 1993 1994 1995 1996 1997 1998 1999 2000 2001 2002 2003 2004 2005	Joe Guntz Justin Cassel Jason Dominguez Darren Norris  Gene Lambert Glen Braybrooks Brian Wood Keith Nicholson Bill Berry Bill Berry Bill Berry Mark Schauer Pierre Amado Pierre Amado Derek Wallace Reed McMackin Anthony Moreno Brandon Nickens Jim DeBiase Jim DeBiase Jim DeBiase Jim DeBiase Jim DeBiase Jim DeBiase Jim Cassel Joe Guntz Joe Guntz Joe Guntz Joe Guntz Justin Cassel Justin Cassel Justin Cassel Jason Dominguez Darren Norris	85 99 81.1 67 86 95 106 100 75 95 53 53 66 78 73 39 53 58 88 56 50 57 82 70 67 80 80 119 93	1999 2000 2001 2001 2002 2003 2004 2005  SHUTOUTS 1980 1981 1982 1983  1984  1985 1986 1987 1988 1989 1990 1991 1992  1993 1994 1995 1996 1997 1998 1999 2000 2001	Mike Kunes Joe Guntz Joe Guntz Joe Guntz Joe Guntz Justin Cassel Jason Dominguez Darren Norris  None Glen Braybrooks Brian Wood Keith Nicholson Steve Reed Bill Berry Darrin Dotson Bill Berry Mark Schauer Shawn Bowen Pierre Amado Derek Wallace Reed McMackin Brandon Nickens Eric Holliday Brandon Nickens Fric Holliday Brandon Nickens Harry Kenoi Jim DeBiase Fred Farzaneh Greg Wold Ismael Marin Mike Kunes Mike Kunes Mike Kunes Scott Sellz Joe Guntz	11 11 12 9 13 10 5	1986 1987 1988 1989 1990 1991 1992 1993 1994 1995 1996 1997 1998 1999 2000 2001 2002 2003 2004 2005 Int AT BATS Rank 1. 2. 3.	Mark Schauer Pierre Amado Pierre Amado Pierre Amado Derek Wallace Reed McMackin Brandon Nickens Brandon Nickens Jim DeBiase Jim DeBiase Fred Farzaneh Andrew Silver Ismael Marin Mike Kunes Joe Guntz Sean Richards Joe Guntz Joe Guntz Joe Guntz Jostin Cassel Jason Dominguez Jake Norton Darren Norris  ### Willie Cabrera Gregg Wallis Ray Daryabigi Mike Fernandez Keith Renno Jordan Sisson Matt Dominguez Mike Moustakas Bryan Gant	Year 2004 2001 1994 2004 2003 2004 2004 2005 1998	14 11 16 13 15 8 12 15 14 8 10 11 13 12 12 12 12 13 12 15 13 12 15 13 11 11 11 117 117 117 117 117 117 117
2002 2003 2004 2005 <b>STRIKEOUT</b> 1980 1981 1982 1983 1984 1985 1986 1987 1998 1990 1991 1992 1993 1994 1995 1996 1997 1998 1999 2000 2001 2002 2003 2004 2005	Joe Guntz Justin Cassel Jason Dominguez Darren Norris  Gene Lambert Glen Braybrooks Brian Wood Keith Nicholson Bill Berry Bill Berry Mark Schauer Pierre Amado Pierre Amado Pierre Amado Derek Wallace Reed McMackin Anthony Moreno Brandon Nickens Jim DeBiase Jim Cassel Joe Guntz Joe Guntz Joe Guntz Joe Guntz Joe Guntz Joe Justin Cassel Justin Cassel Jason Dominguez Darren Norris	85 99 81.1 67 86 95 106 100 75 95 53 66 78 73 39 53 58 88 56 50 57 82 70 67 80 80 80 119 93 44	1999 2000 2001 2001 2002 2003 2004 2005  SHUTOUTS 1980 1981 1982 1983  1984  1985 1986 1987 1988 1989 1990 1991 1992 1993 1994 1995 1996 1997 1998 1999 2000 2001 2002	Mike Kunes Joe Guntz Joe Guntz Joe Guntz Joe Guntz Justin Cassel Jason Dominguez Darren Norris  None Glen Braybrooks Brian Wood Keith Nicholson Steve Reed Bill Berry Darrin Dotson Bill Berry Mark Schauer Shawn Bowen Pierre Amado Derek Wallace Reed McMackin Brandon Nickens Eric Holliday Brandon Nickens Harry Kenoi Jim DeBiase Fred Farzaneh Greg Wold Ismael Marin Mike Kunes Scott Sellz Joe Guntz Joe Guntz Justin Cassel	11 11 12 9 13 10 5 3 3 2 2 2 1 1 1 2 2 4 3 1 1 2 2 2 1 1 2 2 3 3 3 3 3 3 3 3 3 1 1 2 2 3 3 3 3	1986 1987 1988 1989 1990 1991 1992 1993 1994 1995 1996 1997 1998 1999 2000 2001 2002 2003 2004 2005 Inc AT BATS Rank 1. 2. 3.	Mark Schauer Pierre Amado Pierre Amado Pierre Amado Derek Wallace Reed McMackin Brandon Nickens Jim DeBiase Jim DeBiase Fred Farzaneh Andrew Silver Ismael Marin Mike Kunes Mike Kunes Joe Guntz Joe Guntz Joe Guntz Joe Guntz Justin Cassel Jason Dominguez Jake Norton Darren Norris   Tividual Season Batt  Player Willie Cabrera Gregg Wallis Ray Daryabigi Mike Fernandez Keith Renno Jordan Sisson Matt Dominguez Mike Moustakas	Year 2004 2001 1994 2004 2003 2004 2004 2005	14 11 16 13 15 8 12 15 14 8 10 11 13 12 12 12 13 12 15 13 12 15 13 11 11 13 12 15 11 11 13 12 11 11 13 12 11 11 13 12 11 11 13 12 11 11 13 12 11 11 13 12 11 11 11 11 11 11 11 11 11 11 11 11
2002 2003 2004 2005 STRIKEOUT 1980 1981 1982 1983 1984 1985 1986 1987 1988 1989 1990 1991 1992 1993 1994 1995 1996 1997 1998 1999 2000 2001 2002 2003 2004 2005	Joe Guntz Justin Cassel Jason Dominguez Darren Norris  Gene Lambert Glen Braybrooks Brian Wood Keith Nicholson Bill Berry Bill Berry Mark Schauer Pierre Amado Pierre Amado Pierre Amado Derek Wallace Reed McMackin Anthony Moreno Brandon Nickens Jim DeBiase Jim DeBiase Jim DeBiase Harry Kenoi Greg Wold Greg Wold Mike Kunes Mike Kunes Mike Kunes Joe Guntz Joe Guntz Justin Cassel Justin Cassel Jason Dominguez Darren Norris  JIN AVERAGE bitched or more) Glen Braybrooks	85 99 81.1 67 86 95 106 100 75 95 53 53 66 78 73 39 53 58 88 56 50 57 82 70 67 80 80 119 93 44	1999 2000 2001 2001 2002 2003 2004 2005  SHUTOUTS 1980 1981 1982 1983 1984 1985 1986 1987 1988 1989 1990 1991 1992 1993 1994 1995 1996 1997 1998 1999 2000 2001	Mike Kunes Joe Guntz Joe Guntz Joe Guntz Joe Guntz Justin Cassel Jason Dominguez Darren Norris  None Glen Braybrooks Brian Wood Keith Nicholson Steve Reed Bill Berry Darrin Dotson Bill Berry Mark Schauer Shawn Bowen Pierre Amado Derek Wallace Reed McMackin Brandon Nickens Eric Holliday Brandon Nickens Fric Holliday Brandon Nickens Harry Kenoi Jim DeBiase Fred Farzaneh Greg Wold Ismael Marin Mike Kunes Mike Kunes Mike Kunes Scott Sellz Joe Guntz	11 11 12 9 13 10 5	1986 1987 1988 1989 1990 1991 1992 1993 1994 1995 1996 1997 1998 1999 2000 2001 2002 2003 2004 2005 Int AT BATS Rank 1. 2. 3.	Mark Schauer Pierre Amado Pierre Amado Pierre Amado Derek Wallace Reed McMackin Brandon Nickens Brandon Nickens Jim DeBiase Jim DeBiase Fred Farzaneh Andrew Silver Ismael Marin Mike Kunes Joe Guntz Sean Richards Joe Guntz Joe Guntz Joe Guntz Jostin Cassel Jason Dominguez Jake Norton Darren Norris  ### Willie Cabrera Gregg Wallis Ray Daryabigi Mike Fernandez Keith Renno Jordan Sisson Matt Dominguez Mike Moustakas Bryan Gant	Year 2004 2001 1994 2004 2003 2004 2004 2005 1998	14 11 16 13 15 8 12 15 14 8 10 11 13 12 12 12 12 13 12 15 13 12 15 13 11 11 11 117 117 117 117 117 117 117
2002 2003 2004 2005 STRIKEOUT 1980 1981 1982 1983 1984 1985 1986 1987 1998 1990 1991 1992 1993 1994 1995 1996 1997 1998 1999 2000 2001 2002 2003 2004 2005 EARNED-RU (50 innings )	Joe Guntz Justin Cassel Jason Dominguez Darren Norris  Gene Lambert Glen Braybrooks Brian Wood Keith Nicholson Bill Berry Bill Berry Bill Berry Mark Schauer Pierre Amado Pierre Amado Derek Wallace Reed McMackin Anthony Moreno Brandon Nickens Jim DeBiase Jim DeBiase Harry Kenoi Greg Wold Greg Wold Greg Wold Mike Kunes Joe Guntz Joe Guntz Justin Cassel Justin Cassel Jason Dominguez Darren Norris  JIN AVERAGE oilched or more) Glen Braybrooks Glen Braybrooks	85 99 81.1 67 86 95 106 100 75 95 53 53 66 78 73 39 53 58 88 56 50 57 82 70 67 80 80 80 119 93 44	1999 2000 2001 2001 2002 2003 2004 2005  SHUTOUTS 1980 1981 1982 1983  1984  1985 1986 1987 1988 1989 1990 1991 1992 1993 1994 1995 1996 1997 1998 1999 2000 2001 2002	Mike Kunes Joe Guntz Joe Guntz Joe Guntz Joe Guntz Justin Cassel Jason Dominguez Darren Norris  None Glen Braybrooks Brian Wood Keith Nicholson Steve Reed Bill Berry Darrin Dotson Bill Berry Mark Schauer Shawn Bowen Pierre Amado Derek Wallace Reed McMackin Brandon Nickens Eric Holliday Brandon Nickens Harry Kenoi Jim DeBiase Fred Farzaneh Greg Wold Ismael Marin Mike Kunes Scott Sellz Joe Guntz Joe Guntz Justin Cassel	11 11 12 9 13 10 5 3 3 2 2 2 1 1 1 2 2 4 3 1 1 2 2 2 1 1 2 2 3 3 3 3 3 3 3 3 3 1 1 2 2 3 3 3 3	1986 1987 1988 1989 1990 1991 1992 1993 1994 1995 1996 1997 1998 1999 2000 2001 2002 2003 2004 2005 Int AT BATS Rank 1. 2. 3.	Mark Schauer Pierre Amado Pierre Amado Pierre Amado Derek Wallace Reed McMackin Brandon Nickens Brandon Nickens Jim DeBiase Jim DeBiase Fred Farzaneh Andrew Silver Ismael Marin Mike Kunes Joe Guntz Sean Richards Joe Guntz Joe Guntz Joe Guntz Jostin Cassel Jason Dominguez Jake Norton Darren Norris  ### Willie Cabrera Gregg Wallis Ray Daryabigi Mike Fernandez Keith Renno Jordan Sisson Matt Dominguez Mike Moustakas Bryan Gant	Year 2004 2001 1994 2004 2003 2004 2004 2005 1998	14 11 16 13 15 8 12 15 14 8 10 11 13 12 12 12 12 13 12 15 13 12 15 13 11 11 11 117 117 117 117 117 117 117
2002 2003 2004 2005 STRIKEOUT 1980 1981 1982 1983 1984 1985 1986 1987 1988 1989 1990 1991 1992 1993 1994 1995 1996 1997 1998 1999 2000 2001 2002 2003 2004 2005 EARNED-RL (50 innings p	Joe Guntz Justin Cassel Jason Dominguez Darren Norris  Gene Lambert Glen Braybrooks Brian Wood Keith Nicholson Bill Berry Bill Berry Bill Berry Mark Schauer Pierre Amado Pierre Amado Derek Wallace Reed McMackin Anthony Moreno Brandon Nickens Jim DeBiase Jim DeBiase Jim DeBiase Jim DeBiase Jim DeBiase Jim Cassel Joe Guntz Joe Guntz Joe Guntz Joe Guntz Joe Guntz Joentre Cassel Justin Cassel Justin Cassel Justin Cassel Justin Cassel Justin Cassel Jason Dominguez Darren Norris  JN AVERAGE oitched or more) Glen Braybrooks Glen Braybrooks Glen Braybrooks Brian Wood	85 99 81.1 67 86 95 106 100 75 95 53 53 66 78 73 39 53 58 88 85 50 67 80 80 119 93 44	1999 2000 2001 2001 2002 2003 2004 2005  SHUTOUTS 1980 1981 1982 1983 1984  1985 1986 1987 1988 1989 1990 1991 1992 1993 1994 1995 1996 1997 1998 1999 2000 2001 2000 2001 2002 2003 2004	Mike Kunes Joe Guntz Joe Guntz Joe Guntz Joe Guntz Justin Cassel Jason Dominguez Darren Norris  None Glen Braybrooks Brian Wood Keith Nicholson Steve Reed Bill Berry Darrin Dotson Bill Berry Mark Schauer Shawn Bowen Pierre Amado Derek Wallace Reed McMackin Brandon Nickens Eric Holliday Brandon Nickens Harry Kenoi Jim DeBiase Fred Farzaneh Greg Wold Ismael Marin Mike Kunes Scott Sellz Joe Guntz Joe Guntz Joe Guntz Joe Guntz Justin Cassel Justin Cassel Justin Cassel Jason Dominguez	11 11 12 9 13 10 5	1986 1987 1988 1989 1990 1991 1992 1993 1994 1995 1996 1997 1998 1999 2000 2001 2002 2003 2004 2005 Inc AT BATS Rank 1. 2. 3. 7. 8. 9. 10. RUNS	Mark Schauer Pierre Amado Pierre Amado Pierre Amado Derek Wallace Reed McMackin Brandon Nickens Jim DeBiase Fred Farzaneh Andrew Silver Ismael Marin Mike Kunes Mike Kunes Mike Kunes Joe Guntz Sean Richards Joe Guntz Justin Cassel Jason Dominguez Jake Norton Darren Norris  Sividual Season Batt  Player Willie Cabrera Gregg Wallis Ray Daryabigi Mike Fernandez Keith Renno Jordan Sisson Matt Dominguez Mike Moustakas Bryan Gant Rod Daryabigi	Year 2004 2001 1994 2004 2003 2004 2004 2005 1998 1994	14 11 16 13 15 8 12 15 14 8 10 11 13 12 12 12 13 12 12 13 12 15 13 12 17 117 117 117 117 117 117 117 117 1
2002 2003 2004 2005 STRIKEOUT 1980 1981 1982 1983 1984 1985 1986 1987 1988 1989 1990 1991 1992 1993 1994 1995 1996 1997 1998 1999 2000 2001 2002 2003 2004 2005 EARNED-RL (50 innings ) 1980 1981 1982 1983	Joe Guntz Justin Cassel Jason Dominguez Darren Norris  Gene Lambert Glen Braybrooks Brian Wood Keith Nicholson Bill Berry Bill Berry Mark Schauer Pierre Amado Pierre Amado Pierre Amado Derek Wallace Reed McMackin Anthony Moreno Brandon Nickens Jim DeBiase Jim DeBiase Jim DeBiase Jim DeBiase Jim DeBiase Jim DeBiase Jim Cassel Joe Guntz Joe Guntz Joe Guntz Joe Guntz Joe Guntz Joe Guntz Joe Joen Staybrooks Glen Braybrooks Glen Braybrooks Glen Braybrooks Brian Wood Steve Reed	85 99 81.1 67 86 95 106 100 75 95 53 66 78 73 39 53 58 88 56 50 57 82 70 67 80 80 80 119 93 44	1999 2000 2001 2001 2002 2003 2004 2005  SHUTOUTS 1980 1981 1982 1983 1984  1985 1986 1987 1988 1989 1990 1991 1992 1993 1994 1995 1996 1997 1998 1999 2000 2001 2002 2003	Mike Kunes Joe Guntz Joe Guntz Joe Guntz Joe Guntz Justin Cassel Jason Dominguez Darren Norris  None Glen Braybrooks Brian Wood Keith Nicholson Steve Reed Bill Berry Darrin Dotson Bill Berry Mark Schauer Shawn Bowen Pierre Amado Derek Wallace Reed McMackin Brandon Nickens Eric Holliday Brandon Nickens Harry Kenoi Jim DeBiase Fred Farzaneh Greg Wold Ismael Marin Mike Kunes Mike Kunes Scott Sellz Joe Guntz Justin Cassel Justin Cassel Justin Cassel	11 11 12 9 13 10 5 3 3 2 2 2 1 1 1 2 2 4 3 1 1 2 2 2 1 1 2 2 3 3 8 8 1 1 2 2 3 8 1 1 2 2 3 8 1 1 2 2 3 3 8 3 8 3 8 3 8 3 8 3 8 3 8 3 8 3	1986 1987 1988 1989 1990 1991 1992 1993 1994 1995 1996 1997 1998 1999 2000 2001 2002 2003 2004 2005 Inc AT BATS Rank 1. 2. 3. 7. 8. 9. 10. RUNS Rank	Mark Schauer Pierre Amado Pierre Amado Pierre Amado Derek Wallace Reed McMackin Brandon Nickens Jim DeBiase Fred Farzaneh Andrew Silver Ismael Marin Mike Kunes Mike Kunes Joe Guntz Joe Guntz Joe Guntz Justin Cassel Jason Dominguez Jake Norton Darren Norris  dividual Season Batt  Player Willie Cabrera Gregg Wallis Ray Daryabigi Mike Fernandez Keith Renno Jordan Sisson Matt Dominguez Mike Moustakas Bryan Gant Rod Daryabigi	Year 2004 2001 1994 2004 2003 2004 2005 1998 1994	14 11 16 13 15 8 12 15 14 8 10 11 13 12 12 12 13 12 15 13 12 15 13 12 17 117 117 117 117 117 117 117 117 1
2002 2003 2004 2005 STRIKEOUT 1980 1981 1982 1983 1984 1985 1986 1987 1988 1989 1990 1991 1992 1993 1994 1995 1996 1997 1998 1999 2000 2001 2002 2003 2004 2005 EARNED-RL (50 innings in 1980 1981 1983 1983 1984	Joe Guntz Justin Cassel Jason Dominguez Darren Norris  Gene Lambert Glen Braybrooks Brian Wood Keith Nicholson Bill Berry Bill Berry Mark Schauer Pierre Amado Pierre Amado Pierre Amado Derek Wallace Reed McMackin Anthony Moreno Brandon Nickens Jim DeBiase Jim DeBiase Jim DeBiase Jim DeBiase Harry Kenoi Greg Wold Greg Wold Greg Wold Mike Kunes Mike Kunes Mike Kunes Joe Guntz Justin Cassel Justin Cassel Justin Cassel Jason Dominguez Darren Norris  JN AVERAGE bitched or more) Glen Braybrooks Glen Braybrooks Brian Wood Steve Reed Bill Berry	85 99 81.1 67 86 95 106 100 75 95 53 53 66 78 73 39 53 58 88 56 50 57 82 70 67 80 80 119 93 44	1999 2000 2001 2001 2002 2003 2004 2005  SHUTOUTS 1980 1981 1982 1983  1984  1985 1986 1987 1988 1989 1990 1991 1992  1993 1994 1995 1996 1997 1998 1999  2000 2001 2002 2003 2004 2005	Mike Kunes Joe Guntz Joe Guntz Joe Guntz Joe Guntz Justin Cassel Jason Dominguez Darren Norris  None Glen Braybrooks Brian Wood Keith Nicholson Steve Reed Bill Berry Darrin Dotson Bill Berry Mark Schauer Shawn Bowen Pierre Amado Derek Wallace Reed McMackin Brandon Nickens Eric Holliday Brandon Nickens Eric Holliday Brandon Nickens Harry Kenoi Jim DeBiase Fred Farzaneh Greg Wold Ismael Marin Mike Kunes Mike Kunes Mike Kunes Scott Sellz Joe Guntz Justin Cassel Justin Cassel Jason Dominguez Darren Norris	11 11 12 9 13 10 5	1986 1987 1988 1989 1990 1991 1992 1993 1994 1995 1996 1997 1998 1999 2000 2001 2002 2003 2004 2005 Inc AT BATS Rank 1. 2. 3. 7. 8. 9. 10.  RUNS Rank 1.	Mark Schauer Pierre Amado Pierre Amado Pierre Amado Derek Wallace Reed McMackin Brandon Nickens Jim DeBiase Jim DeBiase Fred Farzaneh Andrew Silver Ismael Marin Mike Kunes Mike Kunes Joe Guntz Joe Guntz Joe Guntz Joe Guntz Justin Cassel Jason Dominguez Jake Norton Darren Norris  ### Willie Cabrera Gregg Wallis Ray Daryabigi Mike Fernandez Keith Renno Jordan Sisson Matt Dominguez Mike Moustakas Bryan Gant Rod Daryabigi  Player Willie Cabrera	Year 2004 2004 2004 2004 2005 1998 1994 Year 2004	14 11 16 13 15 8 12 15 14 8 10 11 13 12 12 12 13 12 15 13 12 15 13 12 15 13 11 11 117 117 117 117 117 117 117 11
2002 2003 2004 2005 STRIKEOUT 1980 1981 1982 1983 1984 1985 1986 1987 1988 1989 1990 1991 1992 1993 1994 1995 1996 1997 1998 1999 2000 2001 2002 2003 2004 2005 EARNED-RL (50 innings in 1982 1982 1982 1983 1980 1981 1980	Joe Guntz Justin Cassel Jason Dominguez Darren Norris  Gene Lambert Glen Braybrooks Brian Wood Keith Nicholson Bill Berry Bill Berry Bill Berry Mark Schauer Pierre Amado Pierre Amado Derek Wallace Reed McMackin Anthony Moreno Brandon Nickens Jim DeBiase Jim DeBiase Harry Kenoi Greg Wold Greg Wold Greg Wold Greg Wold Mike Kunes Joe Guntz Joe Guntz Joe Guntz Joe Guntz Justin Cassel Jason Dominguez Darren Norris  JIN AVERAGE olitched or more) Glen Braybrooks Glen Braybrooks Brian Wood Steve Reed Bill Berry Bill Berry Bill Berry	85 99 81.1 67 86 95 106 100 75 95 53 53 66 78 73 39 53 58 88 56 50 67 80 80 119 93 44	1999 2000 2001 2001 2002 2003 2004 2005  SHUTOUTS 1980 1981 1982 1983  1984  1985 1986 1987 1988 1989 1990 1991 1992 1993 1994 1995 1996 1997 1998 1999 2000 2001 2002 2003 2004 2005  GAMES PITCHE	Mike Kunes Joe Guntz Joe Guntz Joe Guntz Joe Guntz Justin Cassel Jason Dominguez Darren Norris  None Glen Braybrooks Brian Wood Keith Nicholson Steve Reed Bill Berry Darrin Dotson Bill Berry Mark Schauer Shawn Bowen Pierre Amado Derek Wallace Reed McMackin Brandon Nickens Eric Holliday Brandon Nickens Harry Kenoi Jim DeBiase Fred Farzaneh Greg Wold Ismael Marin Mike Kunes Mike Kunes Scott Sellz Joe Guntz Justin Cassel Justin Cassel Jason Dominguez Darren Norris	11 11 12 9 13 10 5 3 3 2 2 2 1 1 1 2 2 4 3 1 1 2 2 2 1 1 2 2 3 3 3 8 4 3 3 1 2 2 3 3 3 3 3 3 3 3 3 3 3 3 3 3 3	1986 1987 1988 1989 1990 1991 1992 1993 1994 1995 1996 1997 1998 1999 2000 2001 2002 2003 2004 2005 Int AT BATS Rank 1. 2. 3.  7. 8. 9. 10.  RUNS Rank 1. 2.	Mark Schauer Pierre Amado Pierre Amado Pierre Amado Derek Wallace Reed McMackin Brandon Nickens Jim DeBiase Fred Farzaneh Andrew Silver Ismael Marin Mike Kunes Mike Kunes Joe Guntz Sean Richards Joe Guntz Justin Cassel Jason Dominguez Jake Norton Darren Norris  ### Willie Cabrera Gregg Wallis Ray Daryabigi Mike Fernandez Keith Renno Jordan Sisson Matt Dominguez Mike Moustakas Bryan Gant Rod Daryabigi  Player Willie Cabrera Mike Moustakas Bryan Gant Rod Daryabigi	Year 2004 2001 1994 2004 2005 1998 1994	14 11 16 13 15 8 12 15 14 8 10 11 13 12 12 12 13 12 12 13 12 15 13 12 17 117 117 117 117 117 117 117 117 1
2002 2003 2004 2005 STRIKEOUT 1980 1981 1982 1983 1984 1985 1986 1987 1988 1989 1990 1991 1992 1993 1994 1995 1996 1997 1998 1999 2000 2001 2002 2003 2004 2005 EARNED-RL (50 innings in 1980 1981 1983 1983 1984	Joe Guntz Justin Cassel Jason Dominguez Darren Norris  Gene Lambert Glen Braybrooks Brian Wood Keith Nicholson Bill Berry Bill Berry Mark Schauer Pierre Amado Pierre Amado Pierre Amado Derek Wallace Reed McMackin Anthony Moreno Brandon Nickens Jim DeBiase Jim DeBiase Jim DeBiase Jim DeBiase Harry Kenoi Greg Wold Greg Wold Greg Wold Mike Kunes Mike Kunes Mike Kunes Joe Guntz Justin Cassel Justin Cassel Justin Cassel Jason Dominguez Darren Norris  JN AVERAGE bitched or more) Glen Braybrooks Glen Braybrooks Brian Wood Steve Reed Bill Berry	85 99 81.1 67 86 95 106 100 75 95 53 53 66 78 73 39 53 58 88 56 50 57 82 70 67 80 80 119 93 44	1999 2000 2001 2001 2002 2003 2004 2005  SHUTOUTS 1980 1981 1982 1983  1984  1985 1986 1987 1988 1989 1990 1991 1992  1993 1994 1995 1996 1997 1998 1999  2000 2001 2002 2003 2004 2005	Mike Kunes Joe Guntz Joe Guntz Joe Guntz Joe Guntz Justin Cassel Jason Dominguez Darren Norris  None Glen Braybrooks Brian Wood Keith Nicholson Steve Reed Bill Berry Darrin Dotson Bill Berry Mark Schauer Shawn Bowen Pierre Amado Derek Wallace Reed McMackin Brandon Nickens Eric Holliday Brandon Nickens Eric Holliday Brandon Nickens Harry Kenoi Jim DeBiase Fred Farzaneh Greg Wold Ismael Marin Mike Kunes Mike Kunes Mike Kunes Scott Sellz Joe Guntz Justin Cassel Justin Cassel Jason Dominguez Darren Norris	11 11 12 9 13 10 5	1986 1987 1988 1989 1990 1991 1992 1993 1994 1995 1996 1997 1998 1999 2000 2001 2002 2003 2004 2005 Inc AT BATS Rank 1. 2. 3. 7. 8. 9. 10.  RUNS Rank 1.	Mark Schauer Pierre Amado Pierre Amado Pierre Amado Derek Wallace Reed McMackin Brandon Nickens Jim DeBiase Jim DeBiase Fred Farzaneh Andrew Silver Ismael Marin Mike Kunes Mike Kunes Joe Guntz Joe Guntz Joe Guntz Joe Guntz Justin Cassel Jason Dominguez Jake Norton Darren Norris  ### Willie Cabrera Gregg Wallis Ray Daryabigi Mike Fernandez Keith Renno Jordan Sisson Matt Dominguez Mike Moustakas Bryan Gant Rod Daryabigi  Player Willie Cabrera	Year 2004 2004 2004 2004 2005 1998 1994 Year 2004	14 11 16 13 15 8 12 15 14 8 10 11 13 12 12 12 13 12 15 13 12 15 13 12 15 13 11 11 117 117 117 117 117 117 117 11

# $Record\,Book$ by the Numbers

4.	Jason Dominguez	2004	49	8.	Mike Fernandez	2004	43	4.	Danny Phillips	1996	.604
5. 6.	Keith Renno Matt Cassel	2003 1998	48 44	9.	Matt Cassel Jordan Sisson	1998 2003	42 42	5. 6.	Willie Cabrera Jason Dominguez	2004 2004	.591 .590
0.	Jason Evans	1989	44		301ddi1 3133011	2003	42	7.	Bryan LaCour	1994	.586
	Tom Morefield	1998	44	BASES (	ON BALLS			8.	Charles Kenny	1999	.580
9.	Mitch Root	1991	41	Rank	Player	Year	BB	9.	Oliver Padre	2004	.580 .562
	Tim Weigand	1997	41	1.	Mike Mancuso	1990	32	9. 10.	Carlos Najar Bryan Gant	2005 1997	.558
HITS				2. 3.	Rodney Bloom Scott Carpenter	1990 1990	28 27	10.	Di yan Gan	1,,,,	.000
Rank	Player	Year	н	3. 4.	Jason Evans	1989	26	SACRIFIC			
1.	Willie Cabrera	2004	72		Reed McMackin	1990	26		3 not available)	Voor	Coo
2.	Mike Moustakas	2005	54	_	Rex McMackin	1987	26	Rank 1.	Player Tom Cassidy	<b>Year</b> 2004	<b>Sac</b> 7
3.	Matt Dominguez	2004	53	5.	Tom Cassidy	2004	25 25	1.	Brett Munster	2001	7
5.	Gregg Wallis Keith Renno	2001 2003	53 52		Tony Montiel Tom Morefield	1993 1998	25	3.	J.C. Barker	2004	6
6.	Bryan LaCour	1994	51	8.	Bill Berry	1985	24		Ray Daryabigi	1994	6
7.	Jason Dominguez	2004	50		Danny Eisenberg	1998	24		Danny Dominguez Jason Dominguez	2000 2004	6 6
8.	Jason Dominguez	2003	48		Bryan LaCour Dave Maine	1994 1986	24 24		Fred Farzaneh	1995	6
9. 10.	Mike Fernandez Rod Daryabigi	2004 1994	47 46		Dave Maine	1900	24		Bryan Petersen	2004	6
10.	Jason Dominguez	2002	46	STOLEN	RASES			Ind	ividual Season Pitchi	ina Rec	ords
	Bryan Gant	1998	46	Rank	Player	Year	SB	WINS	rriadar Godson i Rom	ng noo	oras
				1.	Chae-Ho Chong	1985	29	Rank	Player	Year	W
DOUBLES				0	Leo Lambert	1983	29	1.	Justin Cassel	2003	15
Rank	Player	<b>Year</b> 2004	<b>2B</b> 18	3.	Jason Evans Bryan Gant	1989 1998	27 27	2.	Glen Braybrooks	1981	14
1.	Jason Dominguez Mike Moustakas	2004	18		Glen Stevenson	1985	24	4	Joe Guntz	2001	14
3.	Bryan Gant	1998	17	6.	Jason Watt	1984	25	4.	Jason Dominguez Mike Kunes	2004 1999	13 13
4.	Bryan LaCour	1993	16	7.	Glen Stevenson	1984	24		Brian Wood	1982	13
5.	Matt Fisher	1999	15	8. 9.	Joel Wolfe Bruce Ketring	1988 1982	22 21	7.	Jim DeBiase	1993	12
6. 7.	Danny Eisenberg Matt Dominguez	1998 2004	14 13	9.	Marc Pfeiffer	1985	21		Mike Kunes	1998	12
7.	Keith Nicholson	1983	13		Brent Ruedy	1986	21	10.	Reed McMackin Jason Dominguez	1990 2003	12 11
	Adam Pearlman	1991	13		Richard Simen	1982	21	10.	Joe Guntz	2000	11
10.	Matt Dominguez	2005	12		Joel Wolfe	1987	21		Keith Nicholson	1983	11
	Mike Fernandez Matt Fisher	2004 1998	12 12	TOTAL D	ACEC				Darren Norris	2005	11
	Nestor Martinez	1990	12	TOTAL E	Player	Year	ТВ		Jake Norton	2004	11
	Rex McMackin	1987	12	1.	Willie Cabrera	2004	122	WINNING	PERCENTAGE		
	Mike Wexler	1996	12	2.	Mike Moustakas	2005	112		8 decisions)		
	Greg Wold	1997	12	3.	Jason Dominguez	2003	94	Rank	Player	Year	Pct.
TDIDI FC				5.	Matt Dominguez Tom Morefield	2004 1998	94 90	1.	Justin Cassel (15-0)	2003	1.000
TRIPLES Rank	Player	Year	3B	6.	Jason Dominguez	2004	88		Joe Guntz (14-0)	2001	1.000
1.	Matt Fisher	1998	6	7.	Matt Dominguez	2005	85		Jason Dominguez (13-0) Jason Dominguez (11-0)	2004 2003	1.000 1.000
	Pete Kuld	1984	6	8.	Mike Fernandez	2004	83		Joe Guntz (11-0)	2000	1.000
3.	John Dunn	1987	5	10.	Matt Fisher Jordan Sisson	1998 2003	83 82		Jake Norton (11-0)	2004	1.000
	Steve Reed Mitch Root	1983 1990	5 5	10.	JUIUdii Sissuii	2003	02		Will L'Heureux (10-0)	1985	1.000
6.	Andrew Baslow	2005	4	RATTING	G AVERAGE				Glen Braybrooks (8-0) Ryan Robbins (8-0)	1980 1999	1.000 1.000
	Jason Dominguez	2003	4		m 60 plate appearances)			10.	Mike Kunes (13-1)	1999	.929
	Jared Halpert	2001	4	Rank	Player	Year	Avg.		, ,		
	Juan Hernandez Reggie Lambert	1985 1981	4 4	1. 2.	Willie Cabrera	2004	.545	SAVES			
	Tony Montiel	1993	4	2. 3.	Mitch Root Rex McMackin	1991 1987	.506 .494	Rank	Player	Year	SV
	Mike Muir	1991	4	Э.	Joel Wolfe	1987	.494	1.	Derek Wallace	1988	8
	Marc Pfeiffer	1985	4	5.	Steve Kracow	1999	.493	2. 3.	Bryan Petersen Eric Holliday	2004 1992	5 4
	Jason Spector Jon Tucker	1999 1995	4	6.	Jason Dominguez	2004	.490		Mitch Root	1990	4
	JUIT TUCKET	1775	4	7. 8.	Mike Moustakas Bryan LaCour	2005 1994	.482 .481		Greg Wold	1997	4
HOME RUN	IS			9.	Jason Dominguez	2002	.465	4. 5.	Sean Richards Justin Cassel	2001 2000	3
Rank	Player	Year	HR	10.	Matt Dominguez	2004	.461	J.	Gene Lambert	1980	2 2 2
1.	Mike Moustakas	2005	12						Reggie Lambert	1981	2
2.	Willie Cabrera	2004	11		NG PERCENTAGE		_		Mark Lopez	1993	2
4.	Tom Morefield Matt Dominguez	1998 2005	11 10	Rank 1.	Player Mike Moustakas	<b>Year</b> 2005	Pct. 1.000		Reed McMackin Mike Moustakas	1988	2
5.	Jason Dominguez	2003	9	1. 2.	Tom Morefield	1997	.945		Brandon Nickens	2005 1991	2 2
	Jordan Sisson	2003	9	3.	Willie Cabrera	2004	.924		Ricky Staves	1992	2
7.	Jason Dominguez	2002	8	4.	Tom Morefield	1998	.883		•		
	Matt Dominguez Mike Fernandez	2004 2003	8 8	5.	Matt Fisher	2000	.882	INNINGS	PITCHED		
	Danny Phillips	1996	8	6. 7.	Jason Dominguez Matt Fisher	2003 1998	.879 .874	Rank	Player	Year	IP
	- 3yp3	.,,,	ŭ	8.	Mitch Root	1991	.873	1. 2.	Glen Braybrooks Justin Cassel	1981 2003	104 99
RUNS BAT	TED IN			9.	Jason Dominguez	2004	.863	3.	Mike Kunes	1998	98.2
Rank	Player	Year	RBI	10.	Matt Dominguez	2005	.842	4.	Jim DeBiase	1993	96.2
1.	Matt Dominguez	2004	65	ON DAG	E DEDCENTACE			,	Brian Wood	1982	96.2
2.	Willie Cabrera Mike Moustakas	2004 2005	51 51		E PERCENTAGE 1993 not available)			6. 7.	Joe Guntz Joe Guntz	2001 2002	87.1 85
4.	Matt Dominguez	2005	49	(1980-19	Player	Year	Pct.	7. 8.	Reed McMackin	1990	84.2
5.	Jason Dominguez	2003	47	1.	Tom Morefield	1998	.636	9.	Keith Nicholson	1983	84
6.	Tom Morefield	1998	46	2.	Danny Eisenberg	1997	.621	10.	Jim DeBiase	1994	83.1
7.	Matt Fisher	1998	45		Greg Wold	1997	.621		Mike Kunes	1999	83.1

# $Record\,Book\,{\rm by\,the\,Numbers}$



STRIKEO Rank 1.	HITC				Mike Kunes 1998	3		Mike Moustakas	14
	Player	Year	S0		Brandon Nickens 1991	3	8.	Brian Lee	13
	Justin Cassel	2003	119		Darren Norris 2005	3	9.	Jared Halpert	12
2.	Brian Wood	1982	106				10.	Willie Cabrera	11
3.	Keith Nicholson	1983	100		Career Batting				
4.	Bill Berry	1985	95	AT-BATS			RUNS BA	ATTED IN	
	Glen Braybrooks	1981	95	Rank	Player	AB	Rank	Player	RBI
6.	Jason Dominguez	2004	93	1.	Jason Dominguez	392	1.	Jason Dominguez	135
7.	Mike Kunes	1999	91	2.	Matt Fisher	354	2.	Matt Fisher	129
8.	Jim DeBiase	1994	88	3.	Brian Lee	287	3.	Matt Dominguez	114
9. 10.	Gene Lambert Jason Dominguez	1980 2003	86 84	4.	Jared Halpert	274	4.	Jared Halpert	86
10.	Jason Dominguez	2003	04	5. 6.	Ryan Barba Jordan Sisson	248 245	5.	Brian Lee	83
FADNED	DUM AVEDAGE			7.	Ray Daryabigi	243	6. 7.	Jordan Sisson	77 73
	-RUN AVERAGE n 50 innings pitched)			8.	Brett Munster	241	/.	Bryan LaCour Tom Morefield	73
Rank	Player	Year	ERA	9.	Rod Daryabigi	240		Bryan Petersen	73
1.	Justin Cassel	2003	1.13	10.	Bryan LaCour	234	9.	Willie Cabrera	72
2.	Brandon Nickens	1991	1.21		•			Matt Cassel	72
3.	Joe Guntz	2001	1.28	RUNS				Thomas Cassidy	72
4.	Jason Dominguez	2004	1.38	Rank	Player	R			
5.	Bill Berry	1984	1.40	1.	Jason Dominguez	142	BASES C	ON BALLS	
6.	Steve Reed	1983	1.47	2.	Matt Fisher	117	Rank	Player	BB
7.	Brian Wood	1982	1.52	3.	Brian Lee	97	1.	Jason Dominguez	70
8.	Fred Farzaneh	1995	1.74	4. 5.	Willie Cabrera Bryan Gant	89 85	2.	Thomas Cassidy	54
9. 10.	Mike Kunes Darren Norris	1998 2005	1.77 1.78	6.	Bryan LaCour	84	3.	Rex McMackin	49
10.	Darrell Norts	2003	1.70	7.	Mike Moustakas	82	_	Bryan Petersen	49
				8.	Bryan Petersen	79	5.	Matt Fisher	47
GAMES F			0.0	9.	Keith Renno	78	6.	Danny Eisenberg Bryan LaCour	46 46
Rank	Player	Year	<b>GP</b> 19		Mitch Root	78	8.	Rvan Barba	44
1. 2.	Derek Wallace Glen Braybrooks	1998 1981	19				0.	Brian Lee	44
۷.	Brian Wood	1982	18	HITS			10.	Mark Lopez	42
4.	Justin Cassel	2003	17	Rank	Player	Н			
	Jason Dominguez	2004	17	1.	Jason Dominguez	173	STOLEN	BASES	
	Mike Moustakas	2005	17	2.	Matt Fisher	143	Rank	Player	SB
	Mark Schauer	1986	17	3.	Brian Lee	117	1.	Glenn Stevenson	57
8.	Pierre Amado	1988	16	4.	Bryan LaCour	106	2.	Jason Dominguez	44
	Jim DeBiase	1993	16	5.	Willie Cabrera	101	3.	Joel Wolfe	43
	Gene Lambert	1980	16	6.	Ryan Barba	95 95	4. 5.	Chae-Ho Chong Bryan Gant	40 38
	Mike Kunes	1999	16		Matt Dominguez Jared Halpert	95 95	6.	Richard Simen	33
				9.	Gregg Wallis	90	7.	John Dunn	32
	STARTED			10.	Bryan Gant	88	8.	Matt Fisher	30
Rank	Player	Year	GS		Jordan Sisson	88	1	Joe Giola	30
1.	Pierre Amado	1988	16				10.	Jason Evans	27
	Glen Braybrooks	1981	16	DOUBLES				Marc Pfeiffer	27
4.	Brian Wood Justin Cassel	1982 2003	16 15	Rank	Player	2B			
4.		2003					I TOTAL D	ASES	
	lim DeRiase	1003	15 1	1.	Jason Dominguez	46	IOIALB		
	Jim DeBiase Reed McMackin	1993 1990	15 15	2.	Matt Fisher	41	Rank	Player	TB
7.	Reed McMackin	1993 1990 1984	15 15 14		Matt Fisher Bryan LaCour	41 27	Rank 1.	<b>Player</b> Jason Dominguez	303
7.		1990	15	2. 3.	Matt Fisher Bryan LaCour Matt Moustakas	41 27 27	<b>Rank</b> 1. 2.	<b>Player</b> Jason Dominguez Matt Fisher	303 240
7.	Reed McMackin Bill Berry	1990 1984	15 14 14 14	2. 3. 5.	Matt Fisher Bryan LaCour Matt Moustakas Brian Lee	41 27 27 26	Rank 1. 2. 3.	<b>Player</b> Jason Dominguez Matt Fisher Brian Lee	303 240 192
7. 10.	Reed McMackin Bill Berry Jim DeBiase Mark Schauer Jason Dominguez	1990 1984 1994 1986 2004	15 14 14 14 13	2. 3. 5. 6.	Matt Fisher Bryan LaCour Matt Moustakas Brian Lee Bryan Gant	41 27 27 26 25	Rank 1. 2. 3. 4.	Player Jason Dominguez Matt Fisher Brian Lee Matt Dominguez	303 240 192 179
	Reed McMackin Bill Berry Jim DeBiase Mark Schauer Jason Dominguez Joe Guntz	1990 1984 1994 1986 2004 2001	15 14 14 14 13	2. 3. 5. 6. 7.	Matt Fisher Bryan LaCour Matt Moustakas Brian Lee Bryan Gant Thomas Cassidy	41 27 27 26 25 24	Rank 1. 2. 3. 4. 5.	Player Jason Dominguez Matt Fisher Brian Lee Matt Dominguez Jared Halpert	303 240 192 179 166
	Reed McMackin Bill Berry Jim DeBiase Mark Schauer Jason Dominguez Joe Guntz Mike Kunes	1990 1984 1994 1986 2004 2001 1998	15 14 14 14 13 13	2. 3. 5. 6.	Matt Fisher Bryan LaCour Matt Moustakas Brian Lee Bryan Gant Thomas Cassidy Jared Halpert	41 27 27 26 25 24 23	Rank 1. 2. 3. 4. 5.	Player Jason Dominguez Matt Fisher Brian Lee Matt Dominguez Jared Halpert Willie Cabrera	303 240 192 179 166 164
	Reed McMackin Bill Berry Jim DeBiase Mark Schauer Jason Dominguez Joe Guntz Mike Kunes Jake Norton	1990 1984 1994 1986 2004 2001 1998 2004	15 14 14 14 13 13 13	2. 3. 5. 6. 7. 8.	Matt Fisher Bryan LaCour Matt Moustakas Brian Lee Bryan Gant Thomas Cassidy Jared Halpert Bryan Petersen	41 27 27 26 25 24 23 23	Rank 1. 2. 3. 4. 5. 6. 7.	Player Jason Dominguez Matt Fisher Brian Lee Matt Dominguez Jared Halpert Willie Cabrera Jordan Sisson	303 240 192 179 166 164 159
	Reed McMackin Bill Berry Jim DeBiase Mark Schauer Jason Dominguez Joe Guntz Mike Kunes	1990 1984 1994 1986 2004 2001 1998	15 14 14 14 13 13	2. 3. 5. 6. 7.	Matt Fisher Bryan LaCour Matt Moustakas Brian Lee Bryan Gant Thomas Cassidy Jared Halpert Bryan Petersen Ryan Barba	41 27 27 26 25 24 23 23 22	Rank 1. 2. 3. 4. 5.	Player Jason Dominguez Matt Fisher Brian Lee Matt Dominguez Jared Halpert Willie Cabrera	303 240 192 179 166 164
10.	Reed McMackin Bill Berry Jim DeBiase Mark Schauer Jason Dominguez Joe Guntz Mike Kunes Jake Norton Derek Wallace	1990 1984 1994 1986 2004 2001 1998 2004	15 14 14 14 13 13 13	2. 3. 5. 6. 7. 8.	Matt Fisher Bryan LaCour Matt Moustakas Brian Lee Bryan Gant Thomas Cassidy Jared Halpert Bryan Petersen	41 27 27 26 25 24 23 23	Rank 1. 2. 3. 4. 5. 6. 7. 8.	Player Jason Dominguez Matt Fisher Brian Lee Matt Dominguez Jared Halpert Willie Cabrera Jordan Sisson Bryan LaCour	303 240 192 179 166 164 159
10.	Reed McMackin Bill Berry Jim DeBiase Mark Schauer Jason Dominguez Joe Guntz Mike Kunes Jake Norton Derek Wallace	1990 1984 1994 1986 2004 2001 1998 2004 1989	15 14 14 14 13 13 13 13	2. 3. 5. 6. 7. 8.	Matt Fisher Bryan LaCour Matt Moustakas Brian Lee Bryan Gant Thomas Cassidy Jared Halpert Bryan Petersen Ryan Barba Willie Cabrera	41 27 27 26 25 24 23 23 22 22	Rank 1. 2. 3. 4. 5. 6. 7. 8. 9.	Player Jason Dominguez Matt Fisher Brian Lee Matt Dominguez Jared Halpert Willie Cabrera Jordan Sisson Bryan LaCour Mike Fernandez	303 240 192 179 166 164 159 157
10.  COMPLE Rank	Reed McMackin Bill Berry Jim DeBiase Mark Schauer Jason Dominguez Joe Guntz Mike Kunes Jake Norton Derek Wallace  TE GAMES Player	1990 1984 1994 1986 2004 2001 1998 2004 1989	15 14 14 14 13 13 13 13 13	2. 3. 5. 6. 7. 8.	Matt Fisher Bryan LaCour Matt Moustakas Brian Lee Bryan Gant Thomas Cassidy Jared Halpert Bryan Petersen Ryan Barba Willie Cabrera Matt Dominguez	41 27 27 26 25 24 23 23 22 22 22	Rank 1. 2. 3. 4. 5. 6. 7. 8. 9.	Player Jason Dominguez Matt Fisher Brian Lee Matt Dominguez Jared Halpert Willie Cabrera Jordan Sisson Bryan LaCour Mike Fernandez	303 240 192 179 166 164 159 157
10.	Reed McMackin Bill Berry Jim DeBiase Mark Schauer Jason Dominguez Joe Guntz Mike Kunes Jake Norton Derek Wallace  TE GAMES Player Glen Braybrooks	1990 1984 1994 1986 2004 2001 1998 2004 1989 <b>Year</b> 1981	15 14 14 14 13 13 13 13 13 13	2. 3. 5. 6. 7. 8.	Matt Fisher Bryan LaCour Matt Moustakas Brian Lee Bryan Gant Thomas Cassidy Jared Halpert Bryan Petersen Ryan Barba Willie Cabrera Matt Dominguez	41 27 27 26 25 24 23 23 22 22 22	Rank 1. 2. 3. 4. 5. 6. 7. 8. 9. 10.	Player Jason Dominguez Matt Fisher Brian Lee Matt Dominguez Jared Halpert Willie Cabrera Jordan Sisson Bryan LaCour Mike Fernandez Mike Moustakas	303 240 192 179 166 164 159 157
COMPLE Rank 1.	Reed McMackin Bill Berry Jim DeBiase Mark Schauer Jason Dominguez Joe Guntz Mike Kunes Jake Norton Derek Wallace  TE GAMES Player Glen Braybrooks Justin Cassel	1990 1984 1994 1986 2004 2001 1998 2004 1989 <b>Year</b> 1981 2003	15 14 14 14 13 13 13 13 13 13 13	2. 3. 5. 6. 7. 8.	Matt Fisher Bryan LaCour Matt Moustakas Brian Lee Bryan Gant Thomas Cassidy Jared Halpert Bryan Petersen Ryan Barba Willie Cabrera Matt Dominguez Danny Phillips	41 27 27 26 25 24 23 23 22 22 22 22	Rank 1. 2. 3. 4. 5. 6. 7. 8. 9. 10.	Player Jason Dominguez Matt Fisher Brian Lee Matt Dominguez Jared Halpert Willie Cabrera Jordan Sisson Bryan LaCour Mike Fernandez Mike Moustakas  G AVERAGE In 100 plate appearances) Player	303 240 192 179 166 164 159 157 155 154
10.  COMPLE Rank	Reed McMackin Bill Berry Jim DeBiase Mark Schauer Jason Dominguez Joe Guntz Mike Kunes Jake Norton Derek Wallace  TE GAMES Player Glen Braybrooks Justin Cassel Joe Guntz	1990 1984 1994 1986 2004 2001 1998 2004 1989 <b>Year</b> 1981 2003 2001	15 14 14 14 13 13 13 13 13 13 13 13	2. 3. 5. 6. 7. 8. 10. TRIPLES Rank 1.	Matt Fisher Bryan LaCour Matt Moustakas Brian Lee Bryan Gant Thomas Cassidy Jared Halpert Bryan Petersen Ryan Barba Willie Cabrera Matt Dominguez Danny Phillips  Player Matt Fisher	41 27 27 26 25 24 23 23 22 22 22 22	Rank 1. 2. 3. 4. 5. 6. 7. 8. 9. 10.  BATTING (Minimur	Player Jason Dominguez Matt Fisher Brian Lee Matt Dominguez Jared Halpert Willie Cabrera Jordan Sisson Bryan LaCour Mike Fernandez Mike Moustakas  G AVERAGE In 100 plate appearances) Player Willie Cabrera	303 240 192 179 166 164 159 157 155 154
COMPLE Rank 1. 3.	Reed McMackin Bill Berry Jim DeBiase Mark Schauer Jason Dominguez Joe Guntz Mike Kunes Jake Norton Derek Wallace  TE GAMES Player Glen Braybrooks Justin Cassel Joe Guntz Mike Kunes	1990 1984 1994 1986 2004 2001 1998 2004 1989 <b>Year</b> 1981 2003 2001 1998	15 14 14 14 13 13 13 13 13 13 13 13 13 13 12 12 12	2. 3. 5. 6. 7. 8. 10. <b>TRIPLES Rank</b> 1. 2.	Matt Fisher Bryan LaCour Matt Moustakas Brian Lee Bryan Gant Thomas Cassidy Jared Halpert Bryan Petersen Ryan Barba Willie Cabrera Matt Dominguez Danny Phillips  Player Matt Fisher Mitch Root	41 27 27 26 25 24 23 23 22 22 22 22 22 22	Rank 1. 2. 3. 4. 5. 6. 7. 8. 9. 10.  BATTING (Minimur Rank 1.	Player Jason Dominguez Matt Fisher Brian Lee Matt Dominguez Jared Halpert Willie Cabrera Jordan Sisson Bryan LaCour Mike Fernandez Mike Moustakas  G AVERAGE m 100 plate appearances) Player Willie Cabrera Rex McMackin	303 240 192 179 166 164 159 157 155 154 <b>Avg.</b> .472 .472
COMPLE Rank 1.	Reed McMackin Bill Berry Jim DeBiase Mark Schauer Jason Dominguez Joe Guntz Mike Kunes Jake Norton Derek Wallace  TE GAMES Player Glen Braybrooks Justin Cassel Joe Guntz Mike Kunes Joe Guntz Mike Kunes	1990 1984 1994 1986 2004 2001 1998 2004 1989 <b>Year</b> 1981 2003 2001 1998 2000	15 14 14 14 13 13 13 13 13 CG 13 13 12 12 12	2. 3. 5. 6. 7. 8. 10. TRIPLES Rank 1.	Matt Fisher Bryan LaCour Matt Moustakas Brian Lee Bryan Gant Thomas Cassidy Jared Halpert Bryan Petersen Ryan Barba Willie Cabrera Matt Dominguez Danny Phillips  Player Matt Fisher Mitch Root John Dunn	41 27 27 26 25 24 23 23 22 22 22 22 22 22	Rank 1. 2. 3. 4. 5. 6. 7. 8. 9. 10.  BATTING (Minimur Rank 1. 3.	Player Jason Dominguez Matt Fisher Brian Lee Matt Dominguez Jared Halpert Willie Cabrera Jordan Sisson Bryan LaCour Mike Fernandez Mike Moustakas  G AVERAGE In 100 plate appearances) Player Willie Cabrera Rex McMackin Bryan LaCour	303 240 192 179 166 164 159 157 155 154 <b>Avg.</b> .472 .472 .453
COMPLE Rank 1. 3.	Reed McMackin Bill Berry Jim DeBiase Mark Schauer Jason Dominguez Joe Guntz Mike Kunes Jake Norton Derek Wallace  TE GAMES Player Glen Braybrooks Justin Cassel Joe Guntz Mike Kunes	1990 1984 1994 1986 2004 2001 1998 2004 1989 <b>Year</b> 1981 2003 2001 1998	15 14 14 14 13 13 13 13 13 13 13 13 13 13 12 12 12	2. 3. 5. 6. 7. 8. 10. <b>TRIPLES Rank</b> 1. 2.	Matt Fisher Bryan LaCour Matt Moustakas Brian Lee Bryan Gant Thomas Cassidy Jared Halpert Bryan Petersen Ryan Barba Willie Cabrera Matt Dominguez Danny Phillips  Player Matt Fisher Mitch Root John Dunn Mark Lopez	41 27 27 26 25 24 23 23 22 22 22 22 22 7 7	Rank 1. 2. 3. 4. 5. 6. 7. 8. 9. 10.  BATTING (Minimur Rank 1. 3. 4.	Player Jason Dominguez Matt Fisher Brian Lee Matt Dominguez Jared Halpert Willie Cabrera Jordan Sisson Bryan LaCour Mike Fernandez Mike Moustakas  G AVERAGE In 100 plate appearances) Player Willie Cabrera Rex McMackin Bryan LaCour Joel Wolfe	303 240 192 179 166 164 159 157 155 154 <b>Avg.</b> .472 .472 .453 .446
COMPLE Rank 1. 3.	Reed McMackin Bill Berry Jim DeBiase Mark Schauer Jason Dominguez Joe Guntz Mike Kunes Jake Norton Derek Wallace  TE GAMES Player Glen Braybrooks Justin Cassel Joe Guntz Mike Kunes Joe Guntz Mike Kunes Joe Guntz Mike Kunes Brian Wood Jason Dominguez	1990 1984 1994 1986 2004 2001 1998 2004 1989 <b>Year</b> 1981 2003 2001 1998 2000 1999 1982 2004	15 14 14 14 13 13 13 13 13 13 13 12 12 12 11 11 11	2. 3. 5. 6. 7. 8. 10. <b>TRIPLES Rank</b> 1. 2.	Matt Fisher Bryan LaCour Matt Moustakas Brian Lee Bryan Gant Thomas Cassidy Jared Halpert Bryan Petersen Ryan Barba Willie Cabrera Matt Dominguez Danny Phillips  Player Matt Fisher Mitch Root John Dunn Mark Lopez Nestor Martinez	41 27 26 25 24 23 23 22 22 22 22 22 7 7	Rank 1. 2. 3. 4. 5. 6. 7. 8. 9. 10.  BATTING (Minimur Rank 1. 3. 4. 5.	Player Jason Dominguez Matt Fisher Brian Lee Matt Dominguez Jared Halpert Willie Cabrera Jordan Sisson Bryan LaCour Mike Fernandez Mike Moustakas  G AVERAGE m 100 plate appearances) Player Willie Cabrera Rex McMackin Bryan LaCour Joel Wolfe Mitch Root	303 240 192 179 166 164 159 157 155 154 <b>Avg.</b> .472 .472 .453 .446
COMPLE Rank 1. 3. 5.	Reed McMackin Bill Berry Jim DeBiase Mark Schauer Jason Dominguez Joe Guntz Mike Kunes Jake Norton Derek Wallace  TE GAMES Player Glen Braybrooks Justin Cassel Joe Guntz Mike Kunes Joe Guntz Mike Kunes Brian Wood Jason Dominguez Keith Nicholson	1990 1984 1994 1986 2004 2001 1998 2004 1989 <b>Year</b> 1981 2003 2001 1998 2000 1999 1982 2004 1983	15 14 14 14 13 13 13 13 13 13 13 12 12 11 11 11 11 10 10	2. 3. 5. 6. 7. 8. 10. <b>TRIPLES Rank</b> 1. 2. 3.	Matt Fisher Bryan LaCour Matt Moustakas Brian Lee Bryan Gant Thomas Cassidy Jared Halpert Bryan Petersen Ryan Barba Willie Cabrera Matt Dominguez Danny Phillips  Player Matt Fisher Mitch Root John Dunn Mark Lopez Nestor Martinez Bryan Petersen	41 27 27 26 25 24 23 22 22 22 22 22 22 7 7	Rank 1. 2. 3. 4. 5. 6. 7. 8. 9. 10.  BATTING (Minimur Rank 1. 3. 4. 5. 6.	Player Jason Dominguez Matt Fisher Brian Lee Matt Dominguez Jared Halpert Willie Cabrera Jordan Sisson Bryan LaCour Mike Fernandez Mike Moustakas  G AVERAGE  m 100 plate appearances) Player Willie Cabrera Rex McMackin Bryan LaCour Joel Wolfe Mitch Root Tom Morefield	303 240 192 179 166 164 159 157 155 154 <b>Avg.</b> .472 .472 .473 .446 .443
COMPLE Rank 1. 3. 5.	Reed McMackin Bill Berry Jim DeBiase Mark Schauer Jason Dominguez Joe Guntz Mike Kunes Jake Norton Derek Wallace  TE GAMES Player Glen Braybrooks Justin Cassel Joe Guntz Mike Kunes Joe Guntz Mike Kunes Brian Wood Jason Dominguez Keith Nicholson Steve Reed	1990 1984 1994 1986 2004 2001 1998 2004 1989 <b>Year</b> 1981 2003 2001 1998 2000 1999 1982 2004 1983 1983	15 14 14 13 13 13 13 13 13 13 13 12 12 12 11 11 11 10 10	2. 3. 5. 6. 7. 8. 10. <b>TRIPLES Rank</b> 1. 2.	Matt Fisher Bryan LaCour Matt Moustakas Brian Lee Bryan Gant Thomas Cassidy Jared Halpert Bryan Petersen Ryan Barba Willie Cabrera Matt Dominguez Danny Phillips  Player Matt Fisher Mitch Root John Dunn Mark Lopez Nestor Martinez Bryan Petersen Jason Dominguez	41 27 27 26 25 24 23 22 22 22 22 22 7 7 7 7 7	Rank 1. 2. 3. 4. 5. 6. 7. 8. 9. 10.  BATTING (Minimur Rank 1. 3. 4. 5. 6. 7.	Player Jason Dominguez Matt Fisher Brian Lee Matt Dominguez Jared Halpert Willie Cabrera Jordan Sisson Bryan LaCour Mike Fernandez Mike Moustakas  G AVERAGE In 100 plate appearances) Player Willie Cabrera Rex McMackin Bryan LaCour Joel Wolfe Mitch Root Tom Morefield Jason Dominguez	303 240 192 179 166 164 159 157 155 154 <b>Avg.</b> .472 .472 .453 .446 .443 .442
COMPLE Rank 1. 3. 5.	Reed McMackin Bill Berry Jim DeBiase Mark Schauer Jason Dominguez Joe Guntz Mike Kunes Jake Norton Derek Wallace  TE GAMES Player Glen Braybrooks Justin Cassel Joe Guntz Mike Kunes Joe Guntz Mike Kunes Joe Guntz Mike Kunes Brian Wood Jason Dominguez Keith Nicholson Steve Reed Bill Berry	1990 1984 1994 1986 2004 2001 1998 2004 1989 <b>Year</b> 1981 2003 2001 1998 2000 1999 1982 2004 1983 1983 1983	15 14 14 14 13 13 13 13 13 13 13 12 12 12 11 11 11 10 10 9	2. 3. 5. 6. 7. 8. 10. <b>TRIPLES Rank</b> 1. 2. 3.	Matt Fisher Bryan LaCour Matt Moustakas Brian Lee Bryan Gant Thomas Cassidy Jared Halpert Bryan Petersen Ryan Barba Willie Cabrera Matt Dominguez Danny Phillips  Player Matt Fisher Mitch Root John Dunn Mark Lopez Restor Martinez Bryan Petersen Jason Dominguez Jared Halpert	41 27 26 25 24 23 23 22 22 22 22 22 7 7 7 7 7 6 6	Rank 1. 2. 3. 4. 5. 6. 7. 8. 9. 10.  BATTING (Minimur Rank 1. 3. 4. 5. 6. 7. 8.	Player Jason Dominguez Matt Fisher Brian Lee Matt Dominguez Jared Halpert Willie Cabrera Jordan Sisson Bryan LaCour Mike Fernandez Mike Moustakas  G AVERAGE In 100 plate appearances) Player Willie Cabrera Rex McMackin Bryan LaCour Joel Wolfe Mitch Root Tom Morefield Jason Dominguez Matt Dominguez	303 240 192 179 166 164 159 157 155 154 <b>Avg.</b> .472 .472 .472 .453 .446 .443 .442
COMPLE Rank 1. 3. 5.	Reed McMackin Bill Berry Jim DeBiase Mark Schauer Jason Dominguez Joe Guntz Mike Kunes Jake Norton Derek Wallace  TE GAMES Player Glen Braybrooks Justin Cassel Joe Guntz Mike Kunes Brian Wood Jason Dominguez Keith Nicholson Steve Reed Bill Berry Glen Braybrooks	1990 1984 1994 1986 2004 2001 1998 2004 1989 <b>Year</b> 1981 2003 2001 1998 2000 1999 1982 2004 1983 1983 1985 1981	15 14 14 14 13 13 13 13 13 13 13 12 12 11 11 11 10 10 10	2. 3. 5. 6. 7. 8. 10. <b>TRIPLES Rank</b> 1. 2. 3.	Matt Fisher Bryan LaCour Matt Moustakas Brian Lee Bryan Gant Thomas Cassidy Jared Halpert Bryan Petersen Ryan Barba Willie Cabrera Matt Dominguez Danny Phillips  Player Matt Fisher Mitch Root John Dunn Mark Lopez Nestor Martinez Bryan Petersen Jason Dominguez	41 27 27 26 25 24 23 22 22 22 22 22 7 7 7 7 7	Rank 1. 2. 3. 4. 5. 6. 7. 8. 9. 10.  BATTING (Minimur Rank 1. 3. 4. 5. 6. 7.	Player Jason Dominguez Matt Fisher Brian Lee Matt Dominguez Jared Halpert Willie Cabrera Jordan Sisson Bryan LaCour Mike Fernandez Mike Moustakas  G AVERAGE In 100 plate appearances) Player Willie Cabrera Rex McMackin Bryan LaCour Joel Wolfe Mitch Root Tom Morefield Jason Dominguez Matt Dominguez Tim Weigand	303 240 192 179 166 164 159 157 155 154 <b>Avg.</b> .472 .472 .453 .446 .443 .442
COMPLE Rank 1. 3. 5.	Reed McMackin Bill Berry Jim DeBiase Mark Schauer Jason Dominguez Joe Guntz Mike Kunes Jake Norton Derek Wallace  TE GAMES Player Glen Braybrooks Justin Cassel Joe Guntz Mike Kunes Joe Guntz Mike Kunes Joe Guntz Mike Kunes Brian Wood Jason Dominguez Keith Nicholson Steve Reed Bill Berry	1990 1984 1994 1986 2004 2001 1998 2004 1989 <b>Year</b> 1981 2003 2001 1998 2000 1999 1982 2004 1983 1983 1983	15 14 14 14 13 13 13 13 13 13 13 12 12 12 11 11 11 10 10 9	2. 3. 5. 6. 7. 8. 10. <b>TRIPLES Rank</b> 1. 2. 3.	Matt Fisher Bryan LaCour Matt Moustakas Brian Lee Bryan Gant Thomas Cassidy Jared Halpert Bryan Petersen Ryan Barba Willie Cabrera Matt Dominguez Danny Phillips  Player Matt Fisher Mitch Root John Dunn Mark Lopez Nestor Martinez Bryan Petersen Jason Dominguez Jared Halpert Pete Kuld	41 27 27 26 25 24 23 22 22 22 22 22 22 7 7 7 7 7 7 6 6 6	Rank 1. 2. 3. 4. 5. 6. 7. 8. 9. 10.  BATTING (Minimur Rank 1. 3. 4. 5. 6. 7. 8. 9.	Player Jason Dominguez Matt Fisher Brian Lee Matt Dominguez Jared Halpert Willie Cabrera Jordan Sisson Bryan LaCour Mike Fernandez Mike Moustakas  G AVERAGE In 100 plate appearances) Player Willie Cabrera Rex McMackin Bryan LaCour Joel Wolfe Mitch Root Tom Morefield Jason Dominguez Matt Dominguez	303 240 192 179 166 164 159 157 155 154 <b>Avg.</b> .472 .472 .472 .473 .444 .443 .442 .441
COMPLE Rank 1. 3. 5. 8.	Reed McMackin Bill Berry Jim DeBiase Mark Schauer Jason Dominguez Joe Guntz Mike Kunes Jake Norton Derek Wallace  TE GAMES Player Glen Braybrooks Justin Cassel Joe Guntz Mike Kunes Joe Guntz Mike Kunes Brian Wood Jason Dominguez Keith Nicholson Steve Reed Bill Berry Glen Braybrooks Joe Guntz	1990 1984 1994 1986 2004 2001 1998 2004 1989 <b>Year</b> 1981 2003 2001 1998 2000 1999 1982 2004 1983 1983 1985 1981	15 14 14 14 13 13 13 13 13 13 13 12 12 11 11 11 10 10 10	2. 3. 5. 6. 7. 8. 10. <b>TRIPLES Rank</b> 1. 2. 3.	Matt Fisher Bryan LaCour Matt Moustakas Brian Lee Bryan Gant Thomas Cassidy Jared Halpert Bryan Petersen Ryan Barba Willie Cabrera Matt Dominguez Danny Phillips  Player Matt Fisher Mitch Root John Dunn Mark Lopez Nestor Martinez Bryan Petersen Jason Dominguez Jared Halpert Pete Kuld Joel Wolfe	41 27 27 26 25 24 23 22 22 22 22 22 22 7 7 7 7 7 7 6 6 6	Rank 1. 2. 3. 4. 5. 6. 7. 8. 9. 10.  BATTING (Minimur Rank 1. 3. 4. 5. 6. 7. 8. 9. 10.	Player Jason Dominguez Matt Fisher Brian Lee Matt Dominguez Jared Halpert Willie Cabrera Jordan Sisson Bryan LaCour Mike Fernandez Mike Moustakas  G AVERAGE In 100 plate appearances) Player Willie Cabrera Rex McMackin Bryan LaCour Joel Wolfe Mitch Root Tom Morefield Jason Dominguez Matt Dominguez Tim Weigand Bryan Gant	303 240 192 179 166 164 159 157 155 154 <b>Avg.</b> .472 .472 .472 .473 .444 .443 .442 .441
COMPLE Rank 1. 3. 5. 8.	Reed McMackin Bill Berry Jim DeBiase Mark Schauer Jason Dominguez Joe Guntz Mike Kunes Jake Norton Derek Wallace  TE GAMES Player Glen Braybrooks Justin Cassel Joe Guntz Mike Kunes Joe Guntz Mike Kunes Brian Wood Jason Dominguez Keith Nicholson Steve Reed Bill Berry Glen Braybrooks Joe Guntz	1990 1984 1994 1986 2004 2001 1998 2004 1989 <b>Year</b> 1981 2003 2001 1998 2000 1999 1982 2004 1983 1983 1983 1985 1981 2002	15 14 14 14 13 13 13 13 13 13 13 12 12 12 11 11 11 10 10 9 9	2. 3. 5. 6. 7. 8. 10. <b>TRIPLES Rank</b> 1. 2. 3.	Matt Fisher Bryan LaCour Matt Moustakas Brian Lee Bryan Gant Thomas Cassidy Jared Halpert Bryan Petersen Ryan Barba Willie Cabrera Matt Dominguez Danny Phillips  Player Matt Fisher Mitch Root John Dunn Mark Lopez Nestor Martinez Bryan Petersen Jason Dominguez Jared Halpert Pete Kuld Joel Wolfe	41 27 27 26 25 24 23 22 22 22 22 22 22 7 7 7 7 7 7 6 6 6	Rank 1. 2. 3. 4. 5. 6. 7. 8. 9. 10.  BATTING (Minimur Rank 1. 3. 4. 5. 6. 7. 8. 9. 10.  SLUGGIN	Player Jason Dominguez Matt Fisher Brian Lee Matt Dominguez Jared Halpert Willie Cabrera Jordan Sisson Bryan LaCour Mike Fernandez Mike Moustakas  G AVERAGE In 100 plate appearances) Player Willie Cabrera Rex McMackin Bryan LaCour Joel Wolfe Mitch Root Tom Morefield Jason Dominguez Matt Dominguez Tim Weigand	303 240 192 179 166 164 159 157 155 154 <b>Avg.</b> .472 .472 .472 .473 .444 .443 .442 .441
COMPLE Rank 1. 3. 5. 8. 10.	Reed McMackin Bill Berry Jim DeBiase Mark Schauer Jason Dominguez Joe Guntz Mike Kunes Jake Norton Derek Wallace  TE GAMES Player Glen Braybrooks Justin Cassel Joe Guntz Mike Kunes Joe Guntz Mike Kunes Joe Guntz Mike Kunes Brian Wood Jason Dominguez Keith Nicholson Steve Reed Bill Berry Glen Braybrooks Joe Guntz	1990 1984 1994 1986 2004 2001 1998 2004 1989 Year 1981 2003 2001 1998 2000 1999 1982 2004 1983 1983 1985 1981 2002	15 14 14 14 13 13 13 13 13 13 13 12 12 12 11 11 11 10 10 9 9	2. 3. 5. 6. 7. 8. 10. <b>TRIPLES Rank</b> 1. 2. 3. <b>HOME RUI</b>	Matt Fisher Bryan LaCour Matt Moustakas Brian Lee Bryan Gant Thomas Cassidy Jared Halpert Bryan Petersen Ryan Barba Willie Cabrera Matt Dominguez Danny Phillips  Player Matt Fisher Mitch Root John Dunn Mark Lopez Nestor Martinez Bryan Petersen Jason Dominguez Jared Halpert Pete Kuld Joel Wolfe	41 27 27 26 25 24 23 22 22 22 22 22 22 7 7 7 7 7 6 6 6 6	Rank 1. 2. 3. 4. 5. 6. 7. 8. 9. 10.  BATTING (Minimur Rank 1. 3. 4. 5. 6. 7. 8. 9. 10.  SLUGGIN	Player Jason Dominguez Matt Fisher Brian Lee Matt Dominguez Jared Halpert Willie Cabrera Jordan Sisson Bryan LaCour Mike Fernandez Mike Moustakas  G AVERAGE In 100 plate appearances) Player Willie Cabrera Rex McMackin Bryan LaCour Joel Wolfe Mitch Root Tom Morefield Jason Dominguez Matt Dominguez Tim Weigand Bryan Gant  IG PERCENTAGE In 100 plate appearances) Player	303 240 192 179 166 164 159 157 155 154 <b>Avg.</b> .472 .472 .472 .473 .444 .443 .442 .441 .440 .423 .421
COMPLE Rank 1. 3. 5. 8. 10. SHUTOUT Rank 1.	Reed McMackin Bill Berry Jim DeBiase Mark Schauer Jason Dominguez Joe Guntz Mike Kunes Jake Norton Derek Wallace  TE GAMES Player Glen Braybrooks Justin Cassel Joe Guntz Mike Kunes Joe Guntz Mike Kunes Joe Guntz Mike Kunes Brian Wood Jason Dominguez Keith Nicholson Steve Reed Bill Berry Glen Braybrooks Joe Guntz TS Player Justin Cassel	1990 1984 1994 1986 2004 2001 1998 2004 1989 2004 1989 2001 1998 2000 1999 1982 2004 1983 1983 1985 1981 2002	15 14 14 14 13 13 13 13 13 13 13 12 12 12 11 11 10 10 9 9	2. 3. 5. 6. 7. 8. 10. TRIPLES Rank 1. 2. 3. 7. HOME RUI Rank	Matt Fisher Bryan LaCour Matt Moustakas Brian Lee Bryan Gant Thomas Cassidy Jared Halpert Bryan Petersen Ryan Barba Willie Cabrera Matt Dominguez Danny Phillips  Player Matt Fisher Mitch Root John Dunn Mark Lopez Nestor Martinez Bryan Petersen Jason Dominguez Jared Halpert Pete Kuld Joel Wolfe  NS Player Jason Dominguez Matt Dominguez Matt Dominguez Matt Dominguez Matt Dominguez Matt Dominguez Matt Dominguez	41 27 27 26 25 24 23 22 22 22 22 22 22 7 7 7 7 7 6 6 6 6 6	Rank 1. 2. 3. 4. 5. 6. 7. 8. 9. 10.  BATTING (Minimur Rank 1. 3. 4. 5. 6. 7. 8. 9. 10.  SLUGGIN (Minimur Rank 1.	Player Jason Dominguez Matt Fisher Brian Lee Matt Dominguez Jared Halpert Willie Cabrera Jordan Sisson Bryan LaCour Mike Fernandez Mike Moustakas  B AVERAGE In 100 plate appearances) Player Willie Cabrera Rex McMackin Bryan LaCour Joel Wolfe Mitch Root Tom Morefield Jason Dominguez Matt Dominguez Tim Weigand Bryan Gant B C PERCENTAGE In 100 plate appearances) Player Tom Morefield	303 240 192 179 166 164 159 157 155 154 <b>Avg.</b> .472 .472 .473 .444 .441 .441 .442 .441 .442 .441 .442
COMPLE Rank 1. 3. 5. 8. 10.	Reed McMackin Bill Berry Jim DeBiase Mark Schauer Jason Dominguez Joe Guntz Mike Kunes Jake Norton Derek Wallace  TE GAMES Player Glen Braybrooks Justin Cassel Joe Guntz Mike Kunes Joe Guntz Mike Kunes Brian Wood Jason Dominguez Keith Nicholson Steve Reed Bill Berry Glen Braybrooks Joe Guntz TS Player Justin Cassel Joe Guntz	1990 1984 1994 1986 2004 2001 1998 2004 1989 <b>Year</b> 1981 2003 2001 1998 2000 1999 1982 2004 1983 1983 1985 1981 2002 <b>Year</b> 2003	15 14 14 14 13 13 13 13 13 13 13 12 12 12 11 11 10 10 9 9	2. 3. 5. 6. 7. 8. 10. TRIPLES Rank 1. 2. 3. HOME RUI Rank 1. 2. 2.	Matt Fisher Bryan LaCour Matt Moustakas Brian Lee Bryan Gant Thomas Cassidy Jared Halpert Bryan Petersen Ryan Barba Willie Cabrera Matt Dominguez Danny Phillips  Player Matt Fisher Mitch Root John Dunn Mark Lopez Nestor Martinez Bryan Petersen Jason Dominguez Jared Halpert Pete Kuld Joel Wolfe  VS Player Jason Dominguez Matt Dominguez Tom Morefield	41 27 27 26 25 24 23 22 22 22 22 22 22 22 6 6 6 6 6 6 6 6	Rank 1. 2. 3. 4. 5. 6. 7. 8. 9. 10.  BATTING (Minimur Rank 1. 3. 4. 5. 6. 7. 8. 9. 10.  SLUGGIN (Minimur Rank 1. 2.	Player Jason Dominguez Matt Fisher Brian Lee Matt Dominguez Jared Halpert Willie Cabrera Jordan Sisson Bryan LaCour Mike Fernandez Mike Moustakas  6 AVERAGE In 100 plate appearances) Player Willie Cabrera Rex McMackin Bryan LaCour Joel Wolfe Mitch Root Tom Morefield Jason Dominguez Matt Dominguez Tim Weigand Bryan Gant  IG PERCENTAGE In 100 plate appearances) Player Tom Morefield Willie Cabrera	303 240 192 179 166 164 159 157 155 154 <b>Avg.</b> .472 .472 .473 .446 .443 .444 .441 .440 .423 .421
COMPLE Rank 1. 3. 5. 8. 10. SHUTOUT Rank 1. 2.	Reed McMackin Bill Berry Jim DeBiase Mark Schauer Jason Dominguez Joe Guntz Mike Kunes Jake Norton Derek Wallace  TE GAMES Player Glen Braybrooks Justin Cassel Joe Guntz Mike Kunes Joe Guntz Mike Kunes Brian Wood Jason Dominguez Keith Nicholson Steve Reed Bill Berry Glen Braybrooks Joe Guntz TS Player Justin Cassel Joe Guntz Steve Reed Bill Berry Glen Braybrooks Joe Guntz  TS Player Justin Cassel Jason Dominguez Reed McMackin	1990 1984 1994 1986 2004 2001 1998 2004 1989 2003 2001 1998 2000 1999 1982 2004 1983 1983 1983 1985 1981 2002 Vear 2004 2004	15 14 14 13 13 13 13 13 13 13 13 12 12 12 12 11 11 10 10 9 9 9	2. 3. 5. 6. 7. 8. 10. TRIPLES Rank 1. 2. 3. 7. HOME RUI Rank 1. 2. 4.	Matt Fisher Bryan LaCour Matt Moustakas Brian Lee Bryan Gant Thomas Cassidy Jared Halpert Bryan Petersen Ryan Barba Willie Cabrera Matt Dominguez Danny Phillips  Player Matt Fisher Mitch Root John Dunn Mark Lopez Nestor Martinez Bryan Petersen Jason Dominguez Jared Halpert Pete Kuld Joel Wolfe  WS Player Jason Dominguez Matt Dominguez Matt Dominguez Tom Morefield Matt Fisher	41 27 27 26 25 24 23 23 22 22 22 22 22 22 26 6 6 6 6 6 6	Rank 1. 2. 3. 4. 5. 6. 7. 8. 9. 10.  BATTING (Minimur Rank 1. 3. 4. 5. 6. 7. 8. 9. 10.  SLUGGIN (Minimur Rank 1. 2. 3.	Player Jason Dominguez Matt Fisher Brian Lee Matt Dominguez Jared Halpert Willie Cabrera Jordan Sisson Bryan LaCour Mike Fernandez Mike Moustakas  GAVERAGE In 100 plate appearances) Player Willie Cabrera Rex McMackin Bryan LaCour Joel Wolfe Mitch Root Tom Morefield Jason Dominguez Matt Dominguez Tim Weigand Bryan Gant  IG PERCENTAGE In 100 plate appearances) Player Tom Morefield Willie Cabrera Matt Dominguez	303 240 192 179 166 164 159 157 155 154 <b>Avg.</b> .472 .472 .453 .446 .443 .442 .441 .440 .423 .421
COMPLE Rank 1. 3. 5. 8. 10. SHUTOUT Rank 1.	Reed McMackin Bill Berry Jim DeBiase Mark Schauer Jason Dominguez Joe Guntz Mike Kunes Jake Norton Derek Wallace  TE GAMES Player Glen Braybrooks Justin Cassel Joe Guntz Mike Kunes Joe Guntz Mike Kunes Brian Wood Jason Dominguez Keith Nicholson Steve Reed Bill Berry Glen Braybrooks Joe Guntz TS Player Justin Cassel Joe Guntz	1990 1984 1994 1986 2004 2001 1998 2004 1989 <b>Year</b> 1981 2003 2001 1998 2000 1999 1982 2004 1983 1983 1985 1981 2002 <b>Year</b> 2003	15 14 14 14 13 13 13 13 13 13 13 12 12 12 11 11 10 10 10 9 9 9  SHO  8 4 4 4 3 3 3	2. 3. 5. 6. 7. 8. 10. <b>TRIPLES Rank</b> 1. 2. 3. 7. <b>HOME RUI Rank</b> 1. 2. 4. 5.	Matt Fisher Bryan LaCour Matt Moustakas Brian Lee Bryan Gant Thomas Cassidy Jared Halpert Bryan Petersen Ryan Barba Willie Cabrera Matt Dominguez Danny Phillips  Player Matt Fisher Mitch Root John Dunn Mark Lopez Nestor Martinez Bryan Petersen Jason Dominguez Jared Halpert Pete Kuld Joel Wolfe  VS Player Jason Dominguez Matt Dominguez Matt Dominguez Matt Dominguez Matt Mitch Root John Morefield Matt Fisher Jordan Sisson	41 27 27 26 25 24 23 22 22 22 22 22 22 22 27 7 7 7 7 6 6 6 6	Rank 1. 2. 3. 4. 5. 6. 7. 8. 9. 10.  BATTING (Minimur Rank 1. 3. 4. 5. 6. 7. 8. 9. 10.  SLUGGIN (Minimur Rank 1. 2. 3. 4.	Player Jason Dominguez Matt Fisher Brian Lee Matt Dominguez Jared Halpert Willie Cabrera Jordan Sisson Bryan LaCour Mike Fernandez Mike Moustakas  6 AVERAGE In 100 plate appearances) Player Willie Cabrera Rex McMackin Bryan LaCour Joel Wolfe Mitch Root Tom Morefield Jason Dominguez Matt Dominguez Tim Weigand Bryan Gant  IG PERCENTAGE In 100 plate appearances) Player Tom Morefield Willie Cabrera Matt Dominguez Mike Moustakas	303 240 192 179 166 164 159 157 155 154 <b>Avg.</b> .472 .472 .472 .453 .446 .443 .442 .441 .440 .423 .421 <b>Pct.</b> .906 .894 .829 .786
COMPLE Rank 1. 3. 5. 8. 10. SHUTOUT Rank 1. 2.	Reed McMackin Bill Berry Jim DeBiase Mark Schauer Jason Dominguez Joe Guntz Mike Kunes Jake Norton Derek Wallace  TE GAMES Player Glen Braybrooks Justin Cassel Joe Guntz Mike Kunes Joe Guntz Mike Kunes Brian Wood Jason Dominguez Keith Nicholson Steve Reed Bill Berry Glen Braybrooks Joe Guntz TS Player Justin Cassel Jason Dominguez Reed McMackin Glen Braybrooks	1990 1984 1994 1986 2004 2001 1998 2004 1989 <b>Year</b> 1981 2003 2001 1998 2000 1999 1982 2004 1983 1983 1985 1981 2002 <b>Year</b> 2003 2001 1998	15 14 14 14 13 13 13 13 13 13 13 13 10 10 10 10 10 10 9 9 9  SHO 8 4 4 3	2. 3. 5. 6. 7. 8. 10. TRIPLES Rank 1. 2. 3. 7. HOME RUI Rank 1. 2. 4.	Matt Fisher Bryan LaCour Matt Moustakas Brian Lee Bryan Gant Thomas Cassidy Jared Halpert Bryan Petersen Ryan Barba Willie Cabrera Matt Dominguez Danny Phillips  Player Matt Fisher Mitch Root John Dunn Mark Lopez Nestor Martinez Bryan Petersen Jason Dominguez Jared Halpert Pete Kuld Joel Wolfe  WS Player Jason Dominguez Matt Dominguez Matt Dominguez Tom Morefield Matt Fisher	41 27 27 26 25 24 23 23 22 22 22 22 22 22 26 6 6 6 6 6 6	Rank 1. 2. 3. 4. 5. 6. 7. 8. 9. 10.  BATTING (Minimur Rank 1. 3. 4. 5. 6. 7. 8. 9. 10.  SLUGGIN (Minimur Rank 1. 2. 3.	Player Jason Dominguez Matt Fisher Brian Lee Matt Dominguez Jared Halpert Willie Cabrera Jordan Sisson Bryan LaCour Mike Fernandez Mike Moustakas  GAVERAGE In 100 plate appearances) Player Willie Cabrera Rex McMackin Bryan LaCour Joel Wolfe Mitch Root Tom Morefield Jason Dominguez Matt Dominguez Tim Weigand Bryan Gant  IG PERCENTAGE In 100 plate appearances) Player Tom Morefield Willie Cabrera Matt Dominguez	303 240 192 179 166 164 159 157 155 154 <b>Avg.</b> .472 .472 .453 .446 .443 .442 .441 .440 .423 .421

# Record Book by the Numbers

6.	Mitch Root	.740
7.	Mike Fernandez	.724
8. 9.	Joel Wolfe	.703 .701
9. 10.	Jason Spector Jon Tucker	.699
	PERCENTAGE	
(Minimum Rank	100 plate appearances) Player	Pct.
1.	Willie Cabrera	.579
2.	Tom Morefield	.537
3.	Jason Dominguez	.524
4. 5.	Mike Moustakas Matt Dominguez	.520 .519
6.	Matt Cassel	.511
7.	Danny Eisenberg	.506
8.	Tim Weigand	.505
9. 10.	Bryan Gant Joe Tillmon	.502 .491
10.	Joe Hillion	. 471
SACRIFIC		
Rank 1.	Player Jason Dominguez	<b>Sac</b> 16
1.	Brett Munster	16
3.	Bryan Petersen	13
4.	Matt Fisher	12
5.	Thomas Cassidy Jared Halpert	10 10
7.	Rod Daryabigi	9
	Danny Dominguez	9
8.	Ryan Barba	8
	Career Pitching Records	5
WINS	-	
Rank	Player	W
1.	Jason Dominguez	35
2.	Justin Cassel Joe Guntz	33 33
4.	Mike Kunes	25
5.	Glen Braybrooks	22
	Jim DeBiase	22
8.	Reed McMackin Bill Berry	22 19
0.	Ismael Marin	19
10.	Pierre Amado	17
	PERCENTAGE	
(IVIINIMUM Rank	16 decisions) Player	Pct.
1.	Jason Dominguez (35-1)	.972
2.	Joe Guntz (33-3)	.917
3. 4.	Mike Kunes (25-3)	.893
4. 5.	Justin Cassel (33-4) Glen Braybrooks (22-3)	.891 .880
6.	Ismael Marin (19-3)	.864
7.	Reed McMackin (22-4)	.846
8.	Steve Reed (16-3)	.842 .842
10.	Derek Wallace (16-3) Jim DeBiase (22-5)	.815
	5 265.1350 (EE 0)	.0.0
SAVES		
Rank	Player	SV
1. 2.	Derek Wallace	8 5
3.	Bryan Petersen Eric Holliday	4
0.	Mitch Root	4
,	Greg Wold	4
6.	Justin Cassel Sean Richards	3
	Seall Richards	3
INNINGS	PITCHED	
Rank	Player	IP
1.	Justin Cassel	254
2. 3.	Joe Guntz Jason Dominguez	253.1 217.2
3. 4.	Mike Kunes	188
5.	Bill Berry	185
6.	Jim DeBiase	179.2
7. 8.	Reed McMackin Brian Wood	170.1 157
8. 9.	Glen Braybrooks	157 155.1
40		

10.

Greg Wold

STRIKEOU	те	
		00
Rank	Player	S0
1. 2.	Justin Cassel	260 239
2. 3.	Jason Dominguez	239
3. 4.	Joe Guntz Bill Berry	191
4. 5.	Brian Wood	179
6.	Mike Kunes	177
7.	Reed McMackin	153
8.	Glen Braybrooks	149
9.	Jim DeBiase	146
10.	Pierre Amado	119
EARNED-R	UN AVERAGE	
(Minimum a	80 innings pitched)	
Rank	Player	ERA
1.	Steve Reed	1.62
2.	Bill Berry	1.67
	Glen Braybrooks	1.67
4.	Derek Wallace	1.85
5.	Pierre Amado	2.04
6.	Brandon Nickens	2.12
7. 8.	Joe Guntz Keith Nicholson	2.16 2.17
o. 9.	Justin Cassel	2.17
7. 10.	Jason Dominguez	2.19
10.	Jason Dominguez	2.17
GAMES PI	TCHED	
Rank	Player	GP
1.	Justin Cassel	49
2.	Jason Dominguez	47
3.	Joe Guntz	41
4.	Derek Wallace	38
5.	Reed McMackin	36
6.	Mike Kunes	33
	Greg Wold	33
8.	Bill Berry	32
10	Glen Braybrooks	32
10.	Jim DeBiase Brian Wood	30 30
	Bilaii Woou	30
GAMES ST	ADTEN	
Rank	Player	
		CS
		<b>GS</b>
1.	Justin Cassel	38
1. 2.	Justin Cassel Joe Guntz	38 37
1.	Justin Cassel Joe Guntz Jason Dominguez	38
1. 2. 3.	Justin Cassel Joe Guntz Jason Dominguez Jim DeBiase	38 37 35
1. 2. 3.	Justin Cassel Joe Guntz Jason Dominguez Jim DeBiase Reed McMackin	38 37 35 29
1. 2. 3. 4.	Justin Cassel Joe Guntz Jason Dominguez Jim DeBiase	38 37 35 29 29
1. 2. 3. 4.	Justin Cassel Joe Guntz Jason Dominguez Jim DeBiase Reed McMackin Bill Berry	38 37 35 29 29 28
1. 2. 3. 4.	Justin Cassel Joe Guntz Jason Dominguez Jim DeBiase Reed McMackin Bill Berry Pierre Amado	38 37 35 29 29 28 27
1. 2. 3. 4. 6. 7.	Justin Cassel Joe Guntz Jason Dominguez Jim DeBiase Reed McMackin Bill Berry Pierre Amado Brian Wood	38 37 35 29 29 28 27 27
1. 2. 3. 4. 6. 7.	Justin Cassel Joe Guntz Jason Dominguez Jim DeBiase Reed McMackin Bill Berry Pierre Amado Brian Wood Mike Kunes	38 37 35 29 29 28 27 27 26
1. 2. 3. 4. 6. 7. 9.	Justin Cassel Joe Guntz Jason Dominguez Jim DeBiase Reed McMackin Bill Berry Pierre Amado Brian Wood Mike Kunes Glen Braybrooks Ismael Marin	38 37 35 29 29 28 27 27 26 23
1. 2. 3. 4. 6. 7. 9. 10.	Justin Cassel Joe Guntz Jason Dominguez Jim DeBiase Reed McMackin Bill Berry Pierre Amado Brian Wood Mike Kunes Glen Braybrooks Ismael Marin	38 37 35 29 29 28 27 27 26 23 23
1. 2. 3. 4. 6. 7. 9. 10. COMPLET (Rank	Justin Cassel Joe Guntz Jason Dominguez Jim DeBiase Reed McMackin Bill Berry Pierre Amado Brian Wood Mike Kunes Glen Braybrooks Ismael Marin  E GAMES Player	38 37 35 29 29 28 27 27 26 23 23
1. 2. 3. 4. 6. 7. 9. 10. COMPLETI Rank 1.	Justin Cassel Joe Guntz Jason Dominguez Jim DeBiase Reed McMackin Bill Berry Pierre Amado Brian Wood Mike Kunes Glen Braybrooks Ismael Marin  E GAMES Player Joe Guntz	38 37 35 29 29 28 27 27 26 23 23
1. 2. 3. 4. 6. 7. 9. 10. COMPLET Rank 1. 2.	Justin Cassel Joe Guntz Jason Dominguez Jim DeBiase Reed McMackin Bill Berry Pierre Amado Brian Wood Mike Kunes Glen Braybrooks Ismael Marin  E GAMES Player Joe Guntz Justin Cassel	38 37 35 29 29 28 27 27 26 23 23
1. 2. 3. 4. 6. 7. 9. 10. COMPLETI Rank 1. 2. 3.	Justin Cassel Joe Guntz Jason Dominguez Jim DeBiase Reed McMackin Bill Berry Pierre Amado Brian Wood Mike Kunes Glen Braybrooks Ismael Marin  E GAMES Player Joe Guntz Justin Cassel Mike Kunes	38 37 35 29 29 28 27 27 26 23 23 23
1. 2. 3. 4. 6. 7. 9. 10. COMPLET Rank 1. 2. 3. 4. 4.	Justin Cassel Joe Guntz Jason Dominguez Jim DeBiase Reed McMackin Bill Berry Pierre Amado Brian Wood Mike Kunes Glen Braybrooks Ismael Marin  E GAMES Player Joe Guntz Justin Cassel Mike Kunes Jason Dominguez	38 37 35 29 29 28 27 27 26 23 23 23
1. 2. 3. 4. 6. 7. 9. 10. COMPLETI Rank 1. 2. 3.	Justin Cassel Joe Guntz Jason Dominguez Jim DeBiase Reed McMackin Bill Berry Pierre Amado Brian Wood Mike Kunes Glen Braybrooks Ismael Marin  E GAMES Player Joe Guntz Justin Cassel Mike Kunes	38 37 35 29 29 28 27 27 26 23 23 23
1. 2. 3. 4. 6. 7. 9. 10. <b>COMPLET</b> ( <b>Rank</b> 1. 2. 3. 4. 5.	Justin Cassel Joe Guntz Jason Dominguez Jim DeBiase Reed McMackin Bill Berry Pierre Amado Brian Wood Mike Kunes Glen Braybrooks Ismael Marin  E GAMES Player Joe Guntz Justin Cassel Mike Kunes Jason Dominguez Bill Berry Jim DeBiase	38 37 35 29 29 28 27 27 26 23 23 23 <b>CG</b> 32 25 23
1. 2. 3. 4. 6. 7. 9. 10. <b>COMPLET! Rank</b> 1. 2. 3. 4. 5. 6.	Justin Cassel Joe Guntz Jason Dominguez Jim DeBiase Reed McMackin Bill Berry Pierre Amado Brian Wood Mike Kunes Glen Braybrooks Ismael Marin  E GAMES Player Joe Guntz Justin Cassel Mike Kunes Jason Dominguez Bill Berry	38 37 35 29 29 28 27 27 26 23 23 <b>CG</b> 32 25 23 22 29
1. 2. 3. 4. 6. 7. 9. 10. <b>COMPLET! Rank</b> 1. 2. 3. 4. 5. 6.	Justin Cassel Joe Guntz Jason Dominguez Jim DeBiase Reed McMackin Bill Berry Pierre Amado Brian Wood Mike Kunes Glen Braybrooks Ismael Marin  E GAMES Player Joe Guntz Justin Cassel Mike Kunes Jason Dominguez Bill Berry Jim DeBiase Glen Braybrooks	38 37 35 29 29 28 27 27 26 23 23 23 <b>CG</b> 32 25 25 23 22 19 16
1. 2. 3. 4. 6. 7. 9. 10. <b>COMPLET! Rank</b> 1. 2. 3. 4. 5. 6. 7.	Justin Cassel Joe Guntz Jason Dominguez Jim DeBiase Reed McMackin Bill Berry Pierre Amado Brian Wood Mike Kunes Glen Braybrooks Ismael Marin  E GAMES Player Joe Guntz Justin Cassel Mike Kunes Jason Dominguez Bill Berry Jim DeBiase Glen Braybrooks Brian Wood	38 37 35 29 29 28 27 27 26 23 23 23 <b>CG</b> 32 25 23 22 19 16
1. 2. 3. 4. 6. 7. 9. 10. <b>COMPLET!</b> Rank 1. 2. 3. 4. 5. 6. 7. 9. 10.	Justin Cassel Joe Guntz Jason Dominguez Jim DeBiase Reed McMackin Bill Berry Pierre Amado Brian Wood Mike Kunes Glen Braybrooks Ismael Marin  E GAMES Player Joe Guntz Justin Cassel Mike Kunes Jason Dominguez Bill Berry Jim DeBiase Glen Braybrooks Brian Wood Steve Reed Reed McMackin	38 37 35 29 29 28 27 27 26 23 23 23 <b>CG</b> 32 25 23 22 19 16 15
1. 2. 3. 4. 6. 7. 9. 10. COMPLETI Rank 1. 2. 3. 4. 5. 6. 7. 9. 10. SHUTOUTS	Justin Cassel Joe Guntz Jason Dominguez Jim DeBiase Reed McMackin Bill Berry Pierre Amado Brian Wood Mike Kunes Glen Braybrooks Ismael Marin  E GAMES Player Joe Guntz Justin Cassel Mike Kunes Jason Dominguez Bill Berry Jim DeBiase Glen Braybrooks Brian Wood Steve Reed Reed McMackin	38 37 35 29 29 28 27 27 26 23 23 23 22 25 25 23 22 19 16 15 15
1. 2. 3. 4. 6. 7. 9. 10. COMPLET Rank 1. 2. 3. 4. 5. 6. 7. 9. 10. SHUTOUTS Rank	Justin Cassel Joe Guntz Jason Dominguez Jim DeBiase Reed McMackin Bill Berry Pierre Amado Brian Wood Mike Kunes Glen Braybrooks Ismael Marin  E GAMES Player Joe Guntz Justin Cassel Mike Kunes Jason Dominguez Bill Berry Jim DeBiase Glen Braybrooks Brian Wood Steve Reed Reed McMackin	38 37 35 29 29 28 27 27 26 23 23 23 25 25 23 22 19 16 15 15 14 13
1. 2. 3. 4. 6. 7. 9. 10. COMPLET Rank 1. 2. 3. 4. 5. 6. 7. 9. 10. SHUTOUTS Rank 1.	Justin Cassel Joe Guntz Jason Dominguez Jim DeBiase Reed McMackin Bill Berry Pierre Amado Brian Wood Mike Kunes Glen Braybrooks Ismael Marin  E GAMES Player Joe Guntz Justin Cassel Mike Kunes Jason Dominguez Bill Berry Jim DeBiase Glen Braybrooks Brian Wood Steve Reed Reed McMackin	38 37 35 29 29 29 28 27 27 26 23 23 23 25 25 23 22 19 16 15 15 15
1. 2. 3. 4. 6. 7. 9. 10. COMPLET Rank 1. 2. 3. 4. 5. 6. 7. 9. 10. SHUTOUTS Rank	Justin Cassel Joe Guntz Jason Dominguez Jim DeBiase Reed McMackin Bill Berry Pierre Amado Brian Wood Mike Kunes Glen Braybrooks Ismael Marin  E GAMES Player Joe Guntz Justin Cassel Mike Kunes Jason Dominguez Bill Berry Jim DeBiase Glen Braybrooks Brian Wood Steve Reed Reed McMackin  Player Justin Cassel Jason Dominguez Bill Baryy Jim DeBiase Jim DeBiase Jim DeBiase Jim DeBiase Jim Wood Steve Reed Reed McMackin	38 37 35 29 29 28 27 27 26 23 23 22 25 23 22 19 16 15 15 15 14 13
1. 2. 3. 4. 6. 7. 9. 10. COMPLETI Rank 1. 2. 4. 5. 6. 7. 9. 10. SHUTOUTS Rank 1. 2.	Justin Cassel Joe Guntz Jason Dominguez Jim DeBiase Reed McMackin Bill Berry Pierre Amado Brian Wood Mike Kunes Glen Braybrooks Ismael Marin  E GAMES Player Joe Guntz Justin Cassel Mike Kunes Jason Dominguez Bill Berry Jim DeBiase Glen Braybrooks Brian Wood Steve Reed Reed McMackin  Player Justin Cassel Jason Dominguez Boe Glen Braybrooks Brian Wood Steve Reed Reed McMackin	38 37 35 29 29 28 27 27 26 23 23 25 5 23 22 19 16 15 15 14 13
1. 2. 3. 4. 6. 7. 9. 10. COMPLET Rank 1. 2. 3. 4. 5. 6. 7. 9. 10. SHUTOUTS Rank 1.	Justin Cassel Joe Guntz Jason Dominguez Jim DeBiase Reed McMackin Bill Berry Pierre Amado Brian Wood Mike Kunes Glen Braybrooks Ismael Marin  E GAMES Player Joe Guntz Justin Cassel Mike Kunes Jason Dominguez Bill Berry Jim DeBiase Glen Braybrooks Brian Wood Steve Reed Reed McMackin  S Player Justin Cassel Jason Dominguez Bill Berry Jim DeBiase Glen Braybrooks Brian Wood Steve Reed Reed McMackin	38 37 35 29 29 29 28 27 27 26 23 23 23 25 23 22 19 16 15 15 14 13
1. 2. 3. 4. 6. 7. 9. 10. COMPLETI Rank 1. 2. 4. 5. 6. 7. 9. 10. SHUTOUTS Rank 1. 2.	Justin Cassel Joe Guntz Jason Dominguez Jim DeBiase Reed McMackin Bill Berry Pierre Amado Brian Wood Mike Kunes Glen Braybrooks Ismael Marin  E GAMES Player Joe Guntz Justin Cassel Mike Kunes Jason Dominguez Bill Berry Jim DeBiase Glen Braybrooks Brian Wood Steve Reed Reed McMackin  Player Justin Cassel Jason Dominguez Bill Berry Jim DeBiase Glen Braybrooks Brian Wood Steve Reed Reed McMackin	38 37 35 29 29 28 27 27 26 23 23 25 5 23 22 19 16 15 15 14 13
1. 2. 3. 4. 6. 7. 9. 10. COMPLETI Rank 1. 2. 4. 5. 6. 7. 9. 10. SHUTOUTS Rank 1. 2.	Justin Cassel Joe Guntz Jason Dominguez Jim DeBiase Reed McMackin Bill Berry Pierre Amado Brian Wood Mike Kunes Glen Braybrooks Ismael Marin  E GAMES Player Joe Guntz Justin Cassel Mike Kunes Jason Dominguez Bill Berry Jim DeBiase Glen Braybrooks Brian Wood Steve Reed Reed McMackin	38 37 35 29 29 28 27 27 26 23 23 23 25 25 23 22 19 16 15 15 14 13
1. 2. 3. 4. 6. 7. 9. 10. COMPLETI Rank 1. 2. 4. 5. 6. 7. 9. 10. SHUTOUTS Rank 1. 2.	Justin Cassel Joe Guntz Jason Dominguez Jim DeBiase Reed McMackin Bill Berry Pierre Amado Brian Wood Mike Kunes Glen Braybrooks Ismael Marin  E GAMES Player Joe Guntz Justin Cassel Mike Kunes Jason Dominguez Bill Berry Jim DeBiase Glen Braybrooks Brian Wood Steve Reed Reed McMackin  Player Justin Cassel Jason Dominguez Bill Berry Jim DeBiase Glen Braybrooks Brian Wood Steve Reed Reed McMackin Bright Berry Mike Kunes Jason Dominguez Jason Dominguez Jason Reed McMackin Brandon Nickens	38 37 35 29 29 28 27 27 26 23 22 25 23 22 19 16 15 15 14 13 <b>SHO</b>
1. 2. 3. 4. 6. 7. 9. 10. COMPLETI Rank 1. 2. 4. 5. 6. 7. 9. 10. SHUTOUTS Rank 1. 2. 4.	Justin Cassel Joe Guntz Jason Dominguez Jim DeBiase Reed McMackin Bill Berry Pierre Amado Brian Wood Mike Kunes Glen Braybrooks Ismael Marin  E GAMES Player Joe Guntz Justin Cassel Mike Kunes Jason Dominguez Bill Berry Jim DeBiase Glen Braybrooks Brian Wood Steve Reed Reed McMackin	38 37 35 29 29 28 27 27 26 23 22 25 23 22 19 16 15 15 14 13 <b>SHO</b>
1. 2. 3. 4. 6. 7. 9. 10. COMPLETI Rank 1. 2. 4. 5. 6. 7. 9. 10. SHUTOUTS Rank 1. 2. 4.	Justin Cassel Joe Guntz Jason Dominguez Jim DeBiase Reed McMackin Bill Berry Pierre Amado Brian Wood Mike Kunes Glen Braybrooks Ismael Marin  E GAMES Player Joe Guntz Justin Cassel Mike Kunes Jason Dominguez Bill Berry Jim DeBiase Glen Braybrooks Brian Wood Steve Reed Reed McMackin  Player Justin Cassel Mike Kunes Jason Dominguez Bill Berry Jim DeBiase Glen Braybrooks Brian Wood Steve Reed Reed McMackin  Player Justin Cassel Jason Dominguez Joe Guntz Bill Berry Mike Kunes Reed McMackin Brandon Nickens Glen Braybrooks	38 37 35 29 29 28 27 27 26 23 22 25 23 22 19 16 15 15 14 13 <b>SHO</b>
1. 2. 3. 4. 6. 7. 9. 10. COMPLETI Rank 1. 2. 4. 5. 6. 7. 9. 10. SHUTOUTS Rank 1. 2. 4.	Justin Cassel Joe Guntz Jason Dominguez Jim DeBiase Reed McMackin Bill Berry Pierre Amado Brian Wood Mike Kunes Glen Braybrooks Ismael Marin  E GAMES Player Joe Guntz Justin Cassel Mike Kunes Jason Dominguez Bill Berry Jim DeBiase Glen Braybrooks Brian Wood Steve Reed Reed McMackin  S Player Justin Cassel Mike Kunes Jason Dominguez Bill Berry Jim DeBiase Glen Braybrooks Brian Wood Steve Reed Reed McMackin  S Player Justin Cassel Jason Dominguez Joe Guntz Bill Berry Mike Kunes Reed McMackin Brandon Nickens Glen Braybrooks Jim DeBiase Ismael Marin Darren Norris	38 37 35 29 29 28 27 27 26 23 22 25 23 22 19 16 15 15 14 13 <b>SHO</b>
1. 2. 3. 4. 6. 7. 9. 10. COMPLETI Rank 1. 2. 4. 5. 6. 7. 9. 10. SHUTOUTS Rank 1. 2. 4.	Justin Cassel Joe Guntz Jason Dominguez Jim DeBiase Reed McMackin Bill Berry Pierre Amado Brian Wood Mike Kunes Glen Braybrooks Ismael Marin  E GAMES Player Joe Guntz Justin Cassel Mike Kunes Jason Dominguez Bill Berry Jim DeBiase Glen Braybrooks Brian Wood Steve Reed Reed McMackin  Player Justin Cassel Mike Kunes Jason Dominguez Bill Berry Jim DeBiase Glen Braybrooks Brian Wood Steve Reed Reed McMackin  Player Justin Cassel Jason Dominguez Joe Guntz Bill Berry Mike Kunes Reed McMackin Brandon Nickens Glen Braybrooks Jim DeBiase Ismael Marin Darren Norris Steve Reed	38 37 35 29 29 28 27 27 26 23 22 25 23 22 19 16 15 15 14 13 <b>SHO</b>
1. 2. 3. 4. 6. 7. 9. 10. COMPLETI Rank 1. 2. 4. 5. 6. 7. 9. 10. SHUTOUTS Rank 1. 2. 4.	Justin Cassel Joe Guntz Jason Dominguez Jim DeBiase Reed McMackin Bill Berry Pierre Amado Brian Wood Mike Kunes Glen Braybrooks Ismael Marin  E GAMES Player Joe Guntz Justin Cassel Mike Kunes Jason Dominguez Bill Berry Jim DeBiase Glen Braybrooks Brian Wood Steve Reed Reed McMackin  S Player Justin Cassel Mike Kunes Jason Dominguez Bill Berry Jim DeBiase Glen Braybrooks Brian Wood Steve Reed Reed McMackin  S Player Justin Cassel Jason Dominguez Joe Guntz Bill Berry Mike Kunes Reed McMackin Brandon Nickens Glen Braybrooks Jim DeBiase Ismael Marin Darren Norris	38 37 35 29 29 28 27 27 27 26 23 23 23 25 25 23 22 19 16 15 15 14 13 3

# **Year by Year**

1980	15-9-1, 7-7-1	l F	OURTH
Date	Opponent	Win/Loss	Score
2/22	North Hollywood	W	5-3
2/23	San Fernando	W	4-1
2/26	at Birmingham	W	3-1
2/27	Crenshaw	W	6-0
2/29	San Fernando	W	16-2
3/4	Kennedy	L	4-3
3/7	at Granada Hills	W	5-3
3/11	at Cleveland *	L	2-1
3/13	Canoga Park *	W	7-1
3/20	El Camino Real *	L	6-4
3/24	at Reseda *	L	9-7
3/26	Taft *	W	15-4
3/29	San Pedro ^	W	8-5
3/31	Poly ^	W	11-3
4/1	Granada Hills ^	L	9-1
4/10	Cleveland *	W	9-8
4/15	at Canoga Park *	L	7-6
4/17	Reseda *	W	9-8 (9)
4/24	at Taft *	L	4-2
4/29	at Cleveland *	W	2-1
5/1	Canoga Park *	T	4-4
5/5	at El Camino Real *	L	9-8
5/6	at Reseda *	L	4-0
5/8	El Camino Real *	W	5-3
5/13	Taft *	W	5-4
*	West Valley League		

\* West Valley League ^ Monroe Easter Tournament

	MONTO Easter Tournament		
19	81 19-9, 11-4		FIRST
Date	Opponent	Win/Loss	Score
2/24	North Hollywood	W	3-0
2/26	Granada Hills	L	6-3
3/4	at Crenshaw	W	6-1
3/9	at San Fernando	W	9-3
3/10	at Kennedy	L	2-1
3/12	Granada Hills	W	6-5
3/17	at Canoga Park *	W	17-2
3/23	Reseda *	L	13-2
3/24	at El Camino Real *	W	11-5
3/26	at Taft *	L (f)	
3/31	Cleveland *	W	7-5
4/6	Canoga Park *	W	6-5
4/8	at Reseda *	W	1-0
4/11	San Fernando ^	W	6-1
4/13	Venice ^	W	3-0
4/14	Kearney (San Diego) ^	L	5-0
4/23	El Camino Real *	W	9-7
4/28	Taft *	W	11-3
5/1	at Cleveland *	W	1-0
5/5	at Canoga Park *	L	11-5
5/7	Reseda *	W	8-7
5/12	at El Camino Real *	W	17-4
5/14	at Taft *	W	3-2
5/19	Cleveland *	L	4-0
5/27	Huntington Park +	W	10-2
6/2	vs. Grant +	W	6-3
6/5	vs. Banning +	L	5-1
6/9	vs. Sylmar +	L	1-0
	* West Valley League		
	(f) forfeit loss		
	^ Monroe tournament		
	vs. San Fernando at Cal State N	orthridge	

vs. Van Ferhaldou at cal state Northinge vs. Venice at Monroe High vs. Kearney at Monroe High + City Section playoffs vs. Grant at West L.A. College vs. Banning at West L.A. College vs. Sylmar at Dodger Stadium (third place) FIRST 1982 24-5, 13-2 Opponent North Hollywood Date Win/Loss Score 7-1 8-7 (8) 10-3 16-7 8-3 3-1 2/23 2/25 at Poly at Birmingham W W W L 3/4 3/9 San Fernando Kennedy at Granada Hills at Reseda \* 3/12 3/22 3/23 at Cleveland \*

# Record Book by the Numbers

3/31	Canoga Park *	W	5-2
4/3	vs. North Hollywood ^	W	5-3
4/5	vs. Locke ^	W	5-1
4/6	vs. Simi Valley ^	W	3-0
4/6	vs. Cleveland ^	L	14-11
4/13	El Camino Real *	W	11-1
4/15	Reseda *	L	2-0
4/20	at El Camino Real *	W	6-4
4/22	at Taft *	W	8-4
4/27	Cleveland *	W	9-0
4/29	at Canoga Park *	W	3-1
5/4	at Reseda *	W	7-0
5/6	El Camino Real *	W	4-3
5/13	at Cleveland *	L	3-2
5/17	Taft *	W	9-5
5/18	Canoga Park *	W	6-0
6/3	vs. Fremont +	W	4-1
6/8	vs. Franklin +	W	13-0
6/10	vs. Palisades +	L	9-7
6/14	vs. Banning +	W	5-3
	* West Valley League		
	^ Monroe tournament		
	vs. North Hollywood at Rirmingh	am Hinh	

- Monroe tournament
  vs. North Hollywood at Birmingham High
  vs. Locke at Granada Hills High
  vs. Simi Valley at Granada Hills High
  vs. Cleveland at Cal State Northridge
  City Section playoffs
  vs. Fremont at Cal State Northridge
  vs. Franklin at Birmingham High
  vs. Palisades at Cal State Northridge
  vs. Banning at Dodger Stadium (third place)

		( - 1 7	
19	83 24-5, 11-4		FIRST
Date	Opponent	Win/Loss	Score
2/22	North Hollywood	L	4-3
2/25	Poly	W	7-6
3/8	at Kennedy	W	3-1
3/9	Birmingham	W	8-5
3/10	Granada Hills	W	3-0
3/11	at San Fernando	W	1-0
3/15	at El Camino Real *	L	2-1
3/23	Cleveland *	W	2-1
3/26	vs. Eagle Rock ^	W	8-1
3/28	vs. Reseda ^	W	6-2
3/29	vs. Monroe ^	W	2-1
3/29	vs. Simi Valley ^	W	3-2
4/6	at Taft *	W	16-5
4/7	at Canoga Park *	L	11-8
4/12	Reseda *	L	8-3
4/14	El Camino Real *	W	6-4
4/19	Taft *	W	8-1
4/21	at Cleveland *	W	6-1
4/26	Canoga Park *	L	4-3
5/3	at El Camino Real *	W	3-1
5/5	at Taft *	W	7-5
5/10	Cleveland *	W	3-0
5/12	at Canoga Park *	W	4-1
5/16	at Reseda *	W	6-2
5/17	Reseda *	W	3-1
5/25	Fairfax +	W	9-0
5/31	San Pedro +	W	7-0
6/3	vs. Granada Hills +	W	7-2
6/9	vs. Sylmar +	W	8-7
	* West Valley League		
	^ Monroe tournament		
	+ City Section playoffs		

	vs. Granada Hills at College of th vs. Sylmar at Dodger Stadium	e Canyon:
984	19-7, 12-3	
te	Opponent	Win/Lo

1984	19-7, 12-3		FIRST
Date	Opponent	Win/Loss	Score
2/22	North Hollywood	W	2-1
2/24	at Poly	W	6-4
2/28	at Birmingham	L	6-5
3/2	San Fernando	L	12-1
3/6	Kennedy	W	10-6
3/8	at Granada Hills	W	2-1
3/13	Taft *	W	10-0
3/15	at Cleveland *	L	6-2
3/20	Canoga Park *	W	9-4
3/22	at Reseda *	W	10-0
3/27	El Camino Real *	W	7-6
3/29	at Taft *	W	6-2
4/3	Cleveland *	L	6-0
4/6	at Canoga Park *	W	10-1
4/11	Reseda *	W	7-2
4/14	Hollywood ^	W	12-0

4/16	Simi Valley ^	W	7-2
4/17	Poly ^	L	1-0
4/26	at El Camino Real *	W	6-1
5/1	Taft *	W	12-6
5/3	at Cleveland *	W	3-1
5/8	Canoga Park *	L	9-6
5/10	at Reseda *	W	10-7
5/15	El Camino Real *	W	8-2
5/22	San Pedro +	W	19-5
5/24	at Banning +	L	3-0
	* West Valley League		
	A Manroe tournament		

- Monroe tournament vs. Poly at Birmingham High + City Section playoffs

1985	23-4, 14-1		FIRST
Date	Opponent	Win/Loss	Score
2/26	North Hollywood	T	4-4
2/28	Poly	W	9-4
3/5	Birmingham	W	5-2
3/11	at Notre Dame	W	20-3
3/12	at Kennedy	L	12-8
3/14	Granada Hills	W	8-7
3/19	Cleveland *	W	8-4
3/21	at Canoga Park *	W	18-5
3/30	San Fernando ^	W	3-1
4/1	vs. San Pedro ^	W	12-2
4/1	vs. Venice ^	W	7-1
4/2	vs. Simi Valley ^	L	7-6
4/9	Reseda *	W	9-2
4/11	at El Camino Real *	L	7-2
4/16	at Taft *	W	7-3
4/18	at Cleveland *	W	10-4
4/23	Canoga Park *	W	10-1
4/25	at Reseda *	W	16-10
4/30	El Camino Real *	W	4-0
5/2	Taft *	W	8-4
5/7	Cleveland *	W	11-8
5/9	at Canoga Park *	W	6-1
5/14	Reseda *	W	6-5
5/16	at El Camino Real *	W	5-1
5/21	at Taft *	W	13-1
5/30	Gardena +	W	4-3
6/4	North Hollywood +	W	4-1
6/7	vs. Kennedy +	L	4-2
	West Valley League Monroe tournament		

vs. San Pedro at Granada Hills High vs. Venice at Granada Hills High vs. Simi Valley at Birmingham High

+ City Section playoffs vs. Kennedy at Cal State Northridge

198	6 17-10, 11-4		FIRST
Date	Opponent	Win/Loss	Score
2/25	North Hollywood	W	4-3
2/27	at Poly	L	9-5
3/4	San Fernando	W	13-6
3/14	at Granada Hills	L	13-8
3/16	Granada Hills	L	8-5
3/19	Canoga Park *	W	8-4
3/22	vs. San Pedro ^	W	8-3
3/24	Notre Dame ^	W	17-16
3/25	Granada Hills ^	L	3-2
3/25	Hart ^	L	12-4
4/4	at Reseda *	W	12-4
4/8	El Camino Real *	W	9-4
4/10	Taft *	W	9-3
4/15	at Cleveland *	W	8-2
4/17	at Canoga Park *	L	12-7
4/22	Reseda *	W	4-2
4/24	at El Camino Real *	L	8-6
4/29	at Taft *	W	12-3
5/1	Cleveland *	W	10-1
5/6	Canoga Park *	W	12-0
5/8	at Reseda *	L	5-0
5/13	El Camino Real *	W	7-6
5/16	Taft *	W	13-1
5/20	at Cleveland *	L	11-8
5/30	Sylmar +	W	9-5
6/3	San Fernando +	L	10-4
1	West Valley League		
<i>'</i>	Monroe tournament	idao	
	vs. San Pedro at Cal State Northri City Section playoffs	iuge	

198	37 19-7, 11-4		FIRST
Date	Opponent	Win/Loss	Score
3/6	St. Bernard's #	W	2-1
3/7	at Alemany #	L	12-4
3/10	Westchester #	W	5-1
3/12	at Loyola #	W	11-4
3/17	Reseda *	W	7-6
3/19	at El Camino Real *	L	3-2
3/24	at Taft *	W	9-6
3/26	Cleveland *	W	1-0
3/31	at Canoga Park *	W	8-6
4/2	at Reseďa *	W	7-6
4/7	El Camino Real *	W	8-2
4/11	North Hollywood ~	W	11-5
4/11	Cleveland ~	L	22-14
4/13	Granada Hills ~	W	17-2
4/14	vs. Poly ~	W	5-2
4/23	Taft *	W	12-0
4/28	at Cleveland *	W	15-4
4/30	Canoga Park *	L	3-2
5/5	Reseda *	W	3-2
5/7	at El Camino Real *	L	5-3
5/12	at Taft *	W	18-2
5/14	Cleveland *	W	5-1
5/19	at Canoga Park *	L	4-1
5/27	North Hollywood +	W	16-5
5/29	Kennedy +	W	5-1
6/2	vs. Poly +	L	6-4
	# Westside tournament * West Valley League		

- \* West Valley League ~ Holt Goodman tournament
- vs. Poly at Sylmar High
  + City Section playoffs
  vs. Poly at Birmingham High

	vs. Poly at Birmingnam High		
19	88 29-2, 15-0		FIRST
Date	Opponent	Win/Loss	Score
2/16	at Granada Hills	W	8-3
2/23	North Hollywood	W	6-2
2/25	at Poly	W	2-1
3/2	San Fernando	W	6-1
3/4	Serra #	W	9-1
3/5	at Alemany #	L	7-3
3/8	Ventura #	W	6-5
3/10	Santa Monica #	W	9-3
3/11	at Palisades #	W	14-4
3/14	El Camino Real *	W	9-8
3/16	Taft *	W	14-5
3/23	at Cleveland *	W	8-0
3/29	vs. Oakridge (Fla.) ~	W	7-3
3/30	vs. Winter Park (Fla.) ~	W	5-2
3/31	vs. Saugus ~	W	4-3
4/2	vs. Kaiser (Hawaii) ~	W	5-2
4/6	Canoga Park *	W	5-4
4/11	at Reseda *	W	18-2
4/13	at El Camino Real *	W	13-1
4/18	at Taft *	W	3-1
4/25	at Canoga Park *	W	10-8
4/27	Reseda *	W	9-6
4/28	Cleveland *	W	7-3
5/2	El Camino Real *	W	7-2
5/4	Taft *	W	6-5 (8)
5/9	at Cleveland *	W	5-0
5/11	Canoga Park *	W	5-2
5/18	at Reseda *	W	6-5
5/25	Gardena +	W	28-5
5/27	Sylmar +	W	7-3
5/31	vs. San Fernando +	L	5-2
	# Westside tournament * West Valley League		

- Colonial Classic, Orlando, Fla.
   City Section playoffs
   vs. San Fernando at Cal State Northridge

1989	21-7, 12-4		FIRST
Date	Opponent	Win/Loss	Score
3/4	at Ventura #	W	19-2
3/6	Notre Dame #	L	6-5
3/8	Canyon #	L	9-6
3/9	at Rio Mesa #	W	13-5
3/11	Hueneme #	W	12-2
3/14	Canoga Park *	W	7-0
3/16	at Canoga Park *	W	8-1
3/21	El Camino Real *	W	14-2
3/23	at El Camino Real *	W	18-6
3/28	Taft *	W	5-4

# $Record\,Book$ by the Numbers

0.100		141	
3/30	at Taft *	W	10-1
4/4	at Granada Hills **	W	7-1
4/5	Granada Hills **	W	9-5
4/8	Verdugo Hills ~	W	19-6
4/8	Poly ~	W	8-2
4/10	vs. Monroe ~	W	12-2
4/11	vs. Sylmar ~	W	14-1
4/19	at Cleveland **	W	4-2
4/20	Cleveland **	W	5-4
4/25	at San Fernando **	L	3-1
4/27	San Fernando **	L	7-4
5/2	Kennedy **	W	6-0
5/5	at Kennedy **	L	15-12
5/9	at Taft *	L	3-2 (8)
5/11	Canoga Park *	W	8-6
5/26	Gardena +	W	9-1
5/30	Grant +	W	11-6
5/31	vs. Palisades +	L	9-8
	# Westside tournament		

- # Westside tournament

  \* West Valley League

  \*\* Northwest Valley Conference

   Holf-Goodman tournament
  vs. Monroe at Birmingham High
  vs. Sylmar at Birmingham High

   City Section playoffs

  \* Polisieche at Cell State Northein

200		2	4	г .	1	1	2	1	
990			4-	ວ-	Ι,	Ш	۷-،	4-´	

1990	24-5-1, 12-4-1	5	SECOND
Date		Win/Loss	Score
3/2	Rio Mesa #	W	6-5
3/3	Venice #	W	22-5
3/6	at Loyola #	W	9-8
3/8	at Canoga Park *	W	11-2
3/9	at University #	W	6-4
3/10	vs. Camarillo #	W (f)	
3/13	El Camino Real *	L	6-2
3/15	Taft *	W	6-0
3/20	Cleveland %	W	19-0
3/22	at Cleveland %	L	5-1
3/27	San Fernando %	L	9-2
3/29	at San Fernando %	T	8-8
4/3	Kennedy %	W	14-4
4/5	at Kennedy %	W	4-0
4/9	W. Springfield (Va.) ^	W	18-0
4/10	El Dorado ^	W	6-4
4/10	Fountain Valley ^	L	2-1
4/12	Mt. Carmel ^	W	6-5
4/18	Granada Hills %	W	5-0
4/19	at Granada Hills %	W	12-8
4/24	at El Camino Real *	W	9-3
4/26	El Camino Real *	L	11-8
5/1	at Taft *	W	12-0
5/4	Taft *	W	12-11
5/8	at Canoga Park *	W	13-3
5/10	Canoga Park *	W	5-2
5/18	Carson+	W	6-1
5/23	Palisades +	W	11-0
5/25	vs. Taft +	W	6-1
5/31	vs. El Camino Real +	W	3-2
#	Westside tournament vs. Camarillo at UCLA		
(f) %	Northwest Valley Conference		
۸ *	Far West Classic in Orange Count	ty	
+	West Valley League City Section playoffs		
,	vs. Taft at Birmingham High		
	vs. El Camino Real at Dodger Sta	dium	
	=		

1991	18-7-1, 13-3-1		FIRST
Date	Opponent	Win/Loss	Score
3/5	Canyon #	L	7-6
3/7	at El Camino Real *	W	10-4
3/9	at Ventura #	W	15-6
3/11	Bell-Jeff #	W	10-2
3/12	at Taft *	W	11-6
3/14	Reseda *	W	17-0
3/16	Camarillo #	L	7-2
3/21	San Fernando %	W	5-4
3/25	at San Fernando %	W	5-4
3/28	at Kennedy %	L	4-3
4/2	at Granada Hills %	L	3-1
4/4	Granada Hills %	T	11-11
4/6	at Cleveland #	W	5-0
4/6	Birmingham #	W	7-2
4/8	Poly #	L	9-1
4/15	Kennedy %	L	9-6
4/17	at Cleveland %	W	7-4

10 7 1 12 2 1

4/19	Cleveland %	W	6-5
4/23	Taft *	W	13-0
4/25	at Taft *	W	14-0
4/30	Reseda *	W	13-3
5/3	at Reseda *	W	19-0
5/7	El Camino Real *	W	7-5
5/9	at El Camino Real *	W	2-0
5/15	Carson +	W	11-0
5/17	Poly +	L	17-1
	# Holt-Willis tournament % Northwest Valley Conference * West Valley League		
	* West Valley League + City Section playoffs		

т	City Section playons		
1992	17-11, 11-6		FIRST
Date	Opponent	Win/Loss	Score
3/7	Canyon #	W	4-3 (8)
3/9	at Notre Dame #	W	3-2 (8)
3/11	Hueneme #	L	3-1
3/13	at Hart #	L	6-5
3/14	at University #	L	4-3
3/17	University ^	L	9-5
3/19	Sylmar ^	W	5-3
3/24	at Kennedy %	W	9-1
3/25	Kennedy %	L	10-8
3/30	Granada Hills %	W	4-1
4/2	at Granada Hills %	L	3-2 (8)
4/6	Cleveland %	L	8-3
4/8	at Cleveland %	L (f)	
4/13	San Fernando %	W	2-0
4/15	at San Fernando %	L	3-2 (9)
4/20	at Reseda *	W	7-3
4/22	Reseda *	W	14-1
4/24	at Banning ^	W	8-0
4/27	at El Camíno Real *	W	3-2
4/29	El Camino Real *	W	9-4
5/4	Taft *	W	11-4
5/6	at Taft *	L	11-8
5/11	at Reseda *	W	9-1
5/13	El Camino Real *	W	4-3
5/18	Taft *	W	5-3
5/26	Sylmar +	W	4-2
5/28	Venice +	W	7-4

- Westside tournament Westside fournament
   University High tournament
   Northwest Valley Conference
   forfeit loss
   West Valley League
   City Section playoffs

at Poly +

199	93 22-8, 12	!-5 S	ECOND
Date	Opponent	Win/Loss	Score
3/5	at Alemany #	W	12-7
3/6	at Montclair Prep #	L	10-8
3/9	Channel Islands #	W	13-2
3/11	Beverly Hills #	W	6-5
3/13	vs. Taft #	L	9-2
3/16	at Granada Hills %	W	12-2
3/18	Granada Hills %	W	10-9
3/23	at Cleveland %	W	12-1
3/30	at San Fernando %	W	13-3
3/31	San Fernando %	W	10-0
4/1	Cleveland %	W	6-4
4/3	vs. St. Francis ^	W	14-0
4/5	vs. Alemany ^	W	3-1
4/6	vs. Irvine University	^ W	5-1
4/7	vs. Newbury Park ^	W	8-3
4/13	Kennedy %	L	7-4
4/15	at Kennedy %	L	2-1 (11)
4/20	El Camino Real *	L	10-3
4/22	at El Camino Real *	L	6-0
4/27	Taft *	W	5-4
4/29	at Taft *	W	6-4
5/4	Reseda *	W	6-1
5/6	at Reseda *	W	6-0
5/11	at El Camino Real *	L	7-2
5/14	at Taft *	W	4-3 (10)
5/18	Reseda *	W	13-2
5/25	Venice +	W	10-0
5/27	at Sylmar +	W	4-1
6/1	vs. Taft +	W	17-1
6/3	vs. El Camino Real +	L	7-6
	# Westside tournament		
	vs. Taft at UCLA % Northwest Valley Confere		
	% Northwest Valley Confere ^ Babe Herman tournamen	rice t in Glendale	
	* West Valley League	Cicildale	

City Section playoffs vs. Taft at Pierce College vs. El Camino Real at Dodger Stadium

vs. El Camino Real at Dodger Stadium			
199	4 28-5, 16-1		FIRST
Date	Opponent	Win/Loss	Score
3/4	NotreDame #	W	4-3
3/5	at Ventura #	W	8-1
3/8	at Canyon #	L	7-5
3/10	Buena #	L	5-3
3/12	Chaminade #	W	6-5
3/15	University ^	W	9-0
3/17	Bell ^	W	8-7
3/18	Roosevelt ^	W	14-5
3/22	Cleveland %	W	2-1
3/31	vs. Boulder City (NV) \$	W	4-0
4/1	vs. Sylmar \$	L	7-6
4/1	vs. West Jordan (Utah) \$	W	10-9
4/2	vs. Olympus (Utah) \$	W	10-1
4/5	San Fernando %	W	11-5
4/7	at San Fernando %	W	9-3
4/8	at Cleveland %	W	4-2 (8)
4/12	at Kennedy %	W	7-5
4/14	Kennedy %	W	6-5
4/19	Granada Hills %	W	3-2 (8)
4/21	at Granada Hills %	W	8-6 (10)
4/28	at Taft *	W	10-3
4/29	Taft *	W	12-1
5/3	at Reseda *	W	18-6
5/5	Reseda *	W	7-2
5/10	at El Camino Real *	W	4-3
5/12	El Camino Real *	L	2-0
5/19	at Reseda *	W	16-5
5/20	Taft *	W	8-7 (8)
5/24	El Camino Real *	W	9-2
5/27	Grant +	W	3-0
6/1	Birmingham +	W	11-10
6/3	vs. Taft +	W	5-0
6/6	vs. El Camino Real +	L	7-6 (9)
	# Westside tournament ^ Sylmar tournament ^ Sylmar tournament % Northwest Valley Conference \$ Las Vegas Bishop Gorman tour * West Valley League + City Section playoffs vs. Taft at Pierce College vs. El Camino Real at Dodger S		

vs. El Camino Real at Dodger Stadium			
1995	17-10, 11-6		FIRST
Date	Opponent	Win/Loss	Score
3/4	at Rio Mesa #	L	8-7
3/8	Camarillo #	W	8-7
3/9	at Montclair Prep	W	11-2
3/14	at San Fernando %	W	13-1
3/16	San Fernando %	W	12-3
3/27	Kennedy %	W	8-2
3/28	at Granada Hills %	L	8-4
3/30	Granada Hills %	W	5-2
4/1	Calabasas #	L	14-4
4/3	at Kennedy %	L	16-12
4/4	at Cleveland %	W	6-4
4/6	Cleveland %	W	2-1
4/13	vs. Western (Las Vegas) ^	W	7-3
4/13	vs. Lehi ^	W	8-3
4/14	Calabasas #	L	6-2
4/15	Little Rock #	W	4-2
4/18	Birmingham *	L	3-2
4/20	at Birmingham *	L	4-3
4/25	El Camino Real *	L	6-2
4/27	at El Camino Real *	L	4-3 (8)
5/2	Taft *	W	8-0
5/4	at Taft *	W	6-3
5/9	Birmingham *	W	10-3
5/11	at El Camino Real *	W	3-0 (9)
5/16	at Taft *	W	7-1
5/23	San Pedro +	W	4-1
5/25	Banning +	L	6-3
# % ^ *	Northwest Valley Conference	nament	
1996	22-7 11-6		FIRST

1996	22-7, 11-6		FIRST
Date	Opponent	Win/Loss	Score
3/1	at St. Monica #	W	7-1
3/2	at Camarillo #	W	6-1
3/6	Rio Mesa #	W	19-0

# $Record\,Book$ by the Numbers

3/7		Channel Islands #	W	11-1
3/9		at Buena #	W	4-1
3/11		at Kennedy %	L	8-7
3/15		Kennedy %	L	12-4
3/18		Granada Hills %	L	4-1
3/20		at Granada Hills %	W	10-0
3/25		Cleveland %	W	9-0
3/27		at Cleveland %	W	5-4
4/2		San Fernando %	W	7-4 (9)
4/3		at San Fernando %	L	5-3
4/4		St. Joseph's ^	W	8-2
4/5		Viewmont ^	W	15-9
4/6		Wood River (Utah) ^	W	13-0
4/6		San Gorgonio ^	W	13-1
4/15		at El Camino Real *	L	5-2
4/17		El Camino Real *	W	5-1
4/22		at Taft *	W	16-4
4/24		Taft *	W	19-0
4/29		at Birmingham *	W	15-3
5/1		Birmingham *	W	10-0
5/6		El Camino Real *	L	3-1
5/8		Taft *	W	7-1
5/13		at Birmingham *	W	7-1
5/21		University +	W	6-5
5/23		at Carson +	W	6-4
5/28		vs. Poly +	L	6-4
	#	Mostsida taurnamant		

- # Westside tournament
  Northwest Valley Conference
  Las Vegas Bishop Gorman tournament
  West Valley League
  City Section playoffs
  vs. Poly at Pierce College

199	97	20-9, 13-4		FIRST
Date		Opponent	Win/Loss	Score
3/7		at Buena #	L	8-2
3/7		Loyola #	L	11-4
3/11		at University #	L	4-3 (8)
3/13		at Hueneme #	W	10-1
3/15		Hawthorne #	W	11-7
3/18		at Granada Hills %	W	17-4
3/20		Granada Hills %	W	7-2
3/27		East (Las Vegas) ^	W	18-4
3/27		Ramona ^	W	11-0
3/28		Rancho (Las Vegas) ^	W	3-2
3/29		Loara ^	L	6-2
4/1		at Cleveland %	L	12-0
4/3		Cleveland %	W	7-3
4/8		at San Fernando %	W	5-4
4/10		San Fernando %	W	21-5
4/15		Kennedy %	W	12-1
4/16		at El Camino Real *	L	13-4
4/17		at Kennedy %	L	4-3
4/22		Taft *	W	8-2
4/24		at Taft *	W	10-2
4/29		Birmingham *	W	8-0
5/1		at Birmingham *	W	7-0
5/6		El Camino Real *	W	9-4
5/8		at El Camino Real *	L	12-11
5/13		at Taft *	W	18-10
5/15		Birmingham *	W	11-1
5/20		Reseda +	W	16-9
5/22		Cleveland +	W	9-5
5/27		vs. El Camino Real +	L	9-6
	#	Westeide tournament		

- Westside tournament
- # Westside tournament
  Northwest Valley Conference
  Las Vegas Bishop Gorman tournament
  West Valley League
  City Section playoffs
  vs. El Camino Real at Pierce College

1998	29-4, 15-2		FIRST
Date	Opponent	Win/Loss	Score
3/5	Rio Mesa #	W	6-0
3/9	at Saugus #	W	9-3
3/10	Alemany #	W	11-5
3/12	at Camarillo #	W	13-6
3/14	vs. Sylmar #	W	10-0
3/17	Cleveland %	W	7-1
3/19	at Cleveland %	W	8-2
3/24	San Fernando %	W	13-5
3/26	at San Fernando %	W	15-3
4/2	Kennedy %	L	11-8
4/3	at Kennedy %	W	14-4
4/4	Culver City \$	W	11-1
4/6	vs. University \$	W	14-4
4/7	at Grant \$	W	23-0
4/9	Notre Dame ^	L	6-5

4/10	Olympus (Utah) ^	W	11-2
4/11	Bonanza (Las Vegas) ^	W	5-4
4/11	Ramona ^	W	13-2
4/14	Granada Hills %	W	7-2
4/16	at Granada Hills %	W	3-0
4/21	at Birmingham *	W	9-1
4/23	Birmingham *	W	13-1
4/28	at El Camino Real *	W	8-6
4/30	El Camino Real *	W	8-0
5/7	Taft *	W	10-2
5/8	at Taft *	L	2-0
5/18	at Birmingham *	W	16-0
5/20	El Camino Real *	W	14-4
5/21	Taft *	W	16-5
5/29	Van Nuys +	W	8-0
6/2	Monroe +	W	9-7
6/4	vs. Kennedy +	W	5-2
6/11	vs. El Camino Real +	L	5-2
	# Westside tournament		

- Westside tournament
  Northwest Valley Conference
  Kennedy tournament
  vs. University at Loyda Marymount
  Las Vegas Bishop Gorman tournament
  West Valley League
  City Section playoffs
  vs. Kennedy at Pierce College
  vs. El Camino Real at Dodger Stadium

1999	27-3, 16-1		FIRST
Date	Opponent	Win/Loss	Score
3/5	at Palisades #	W	13-1
3/6	Bishop Montgomery #	W	6-1
3/9	at Camarillo #	W	5-2
3/11	Rio Mesa #	L	13-1
3/13	at Saugus #	W	16-3
3/16	at San Fernando %	W	9-0
3/18	San Fernando %	W	5-2
3/23	Kennedy %	W	10-8
4/1	Hillcrest (Utah) ^	W	12-10
4/1	Eldorado (Las Vegas) ^	W	13-0
4/2	Bonanza (Las Vegas) ^	L	15-3
4/3	Sylmar ^	W	12-3
4/8	Granada Hills %	W	6-5
4/14	at Cleveland %	W	4-3
4/15	Cleveland %	W	7-3
4/19	Kennedy %	W	4-1
4/20	El Camino Real *	W	8-4
4/22	at El Camino Real *	L	9-6
4/27	Taft *	W	12-2
4/29	at Taft *	W	10-1
4/30	at Granada Hills %	W	9-1
5/4	Birmingham *	W	8-1
5/6	at Birmingham *	W	9-2
5/11	at El Camino Real *	W	17-3
5/13	at Taft *	W	9-1
5/18	Birmingham *	W	12-2
5/25	San Pedro +	W	13-1
5/27	Roosevelt +	W	5-4
6/1	vs. South Gate +	W	12-2
6/3	vs. Poly +	W	17-7
# % ^	Westside tournament Northwest Valley Conference Las Vegas Bishop Gorman tour	rnament	

- West Valley League
- City Section playoffs vs. South Gate at Birmingham High vs. Poly at Dodger Stadium

2000	25-2-1, 15-0		FIRST
Date	Opponent	Win/Loss	Score
3/3	Hueneme #	W	4-2
3/4	at Hart #	W	8-3
3/7	Beverly Hills #	W	5-1
3/9	Newbury Park #	W	12-1
3/11	vs. Calabasas #	W	9-5
3/14	at Carson	L	12-3
3/16	Kennedy	T	5-5
3/21	Birmingham *	W	11-3
3/23	at Birmingham *	W	8-1
3/28	Cleveland *	W	11-4
3/30	at Cleveland *	W	5-1
4/4	at Granada Hills *	W	12-1
4/6	Granada Hills *	W	10-0
4/11	Taft *	W	23-7
4/13	at Taft *	W	13-0
4/20	Santa Monica ^	W	8-6
4/21	Bishop Gorman (LV) ^	W	11-5
4/22	Pleasant Grove (Utah) ^	W	15-9
4/22	San Fernando ^	W	8-4

4/25		at El Camino Real *	W	7-3
4/27		El Camino Real *	W	7-4
5/2		Birmingham *	W	7-3
5/4		Cleveland *	W	3-0
5/9		at Granada Hills *	W	9-6
5/11		Taft *	W	13-3
5/16		at El Camino Real *	W	3-1
5/26		Grant +	W	4-2
5/31		Kennedy +	L	11-4
	#	Westside tournament vs. Calabasas at Redondo High		

Las Vegas Bishop Gorman tournament West Valley League City Section playoffs

	+	City Section playons		
20	01	31-2, 13-2		FIRST
Date		Opponent	Win/Loss	Score
3/2		Oxnard #	W	7-6
3/3		Palisades #	W	22-1
3/7		at Santa Monica #	W	6-3
3/9		at Royal #	W	4-2
3/10		vs. Sylmar #	W	8-5
3/13		at Carson	W	5-4
3/15		at Kennedy	W	6-4
3/17		at Verdugo Hills ~	W	17-3
3/20		at Cleveland *	W	3-2
3/22		Cleveland *	W	6-0
3/24		Grant ~	W	8-0
3/27		Granada Hills *	W	6-2
3/29		at Granada Hills *	W	10-3
4/3		at Taft *	W	15-3
4/5		Taft *	W	16-2
4/6		Marshall ~	W	12-1
4/12		Jordan (Utah) ^	W	1-0
4/13		Chaparral (Las Vegas) ^	W	5-4 (11)
4/14		Orange ^	W	6-0
4/14		Arapahoe (Colo.) ^	W	6-0
4/17		El Camino Real *	W	5-1
4/19		at El Camino Real *	W	9-8
4/24		Birmingham *	W	6-5
4/27		at Birmingham *	L	5-1
5/1		at Cleveland *	W	3-2
5/3		Granada Hills *	L	11-2
5/8		at Taft *	W	14-9
5/10		El Camino Real *	W	12-2
5/15		Birmingham *	W	11-1
5/25		University +	W	4-0
5/29		Narbonne +	W	2-1
5/31		vs. Banning +	W	4-0
6/5		vs. Roosevelt +	W	2-1
	#	Westside tournament		
		vs. Sylmar at Redondo High		
	*	Chatsworth High tournament		
	^	West Valley League Las Vegas Bishop Gorman tour	nament	
	+	City Section playoffs	Harriett	
		vs. Banning at Birmingham Hig	ıh	
		The December of the December Of the Unit		

	vs. Roosevelt at Dodger Stadiur	m	
2002	25-6, 8-5		THIRD
Date	Opponent	Win/Loss	Score
3/1	vs. Chaminade #	W	6-3
3/2	at Channel Islands #	W	6-0
3/5	Culver City #	W	11-1
3/7	Hart #	W	3-2
3/9	vs. Saugus #	W	5-0
3/13	Carson	W	3-2
3/14	Kennedy	W	6-1
3/16	San Fernando ~	W	6-3
3/18	at Granada Hills *	W	10-4
3/20	Granada Hills *	W	12-2
3/27	Brighton (Utah) ^	W	4-0
3/28	Cimarron (Las Vegas) ^	W	7-1
3/28	Bishop Gorman (LV) ^	W	18-5
3/29	Palo Verde (Las Vegas) ^	W	13-10
4/1	Taft *	W	28-0
4/6	Granada Hills ~	W	11-1
4/13	Marshall ~	W	9-2
4/15	Birmingham *	W	5-3
4/17	at Taft *	W	15-1
4/19	at Birmingham *	L	5-4
4/22	Cleveland *	L	4-3
4/25	at Cleveland *	L10-8	
4/27	Cleveland ~	W	12-4
4/29	at Granada Hills *	W	3-2
5/1	Taft *	W	13-0
5/6	at El Camino Real *	L	4-3
5/9	Birmingham *	W	10-4

# Record Book by the Numbers

5/15 5/24 5/28 5/30		Cleveland * Kennedy + at El Camino Real + vs. Cleveland +	L W W L	4-3 2-1 13-6 4-0
	#	Westside tournament vs. Chaminade at Pierce College vs. Saugus at Loyola Marymount Chatsworth High tournament		

- West Valley League
  Las Vegas Bishop Gorman tournament
  City Section playoffs
  vs. Cleveland at Pierce College

	vs. Cieveland at Pierce College		
20	03 33-1, 15-0		FIRST
Date	Opponent	Win/Loss	Score
3/7	Bishop Montgomery #	W	9-0
3/8	at Brentwood #	W	12-1
3/11	Camarillo #	W	11-4
3/13	at Saugus #	W	11-5
3/18	at Carson	W	5-4 (8)
3/20	at Kennedy	W	14-1
3/22	Chaminade ~	W	10-8
3/25	at Taft *	W	8-0
3/27	Taft *	W	12-0
3/29	Notre Dame ~	W	11-7
3/31	El Camino Real *	W	13-3
4/3	at El Camino Real *	W	10-5
4/5	Highland ~	W	5-1
4/8	at Birmingham *	W	7-0
4/10	Birmingham *	W	3-2
4/12	at Moorpark #	W	4-3
4/14	vs. Mt. Carmel (San Dieg		2-1
4/15	vs. Coronado (Las Vegas)		11-5 (9)
4/15	vs. Sabino (Tucson, AZ) /		3-0
4/16	vs. Durango (Las Vegas)		11-0
4/21	at Cleveland *	W	9-8
4/24	Cleveland *	W	3-0
4/26	Marshall ~	W	13-1
4/29	Granada Hills *	W	9-0
5/1	at Granada Hills *	W	7-5
5/5	at Taft*	W	4-0
5/8	FI Camino Real *	W	9-4
5/13	at Birmingham *	W	10-0
5/15	at Cleveland *	W	8-3
5/20	Granada Hills *	W	8-1
5/30	Fremont +	W	12-0
6/4	Kennedy +	W	2-0
6/6	vs. Banning +	W	4-3
6/10	vs. Carson +	W	3-0
0/10	# Westside tournament	VV	3-0
	- Chatsworth tournament		
	* West Valley League		
	Las Vegas Durango tournament		
	+ City Section playoffs		
	vs. Banning at Birmingham High	1	
Date	vs. Carson at Dodger Stadium	Win/Loss	Coore
Date	Opponent	WIII/LUSS	Score

2004	35-0, 15-0		FIRST
3/5	at San Fernando #	W	5-2
3/6	Saugus #	W	3-2
3/9	at Channel Islands #	W	14-1
3/11	Royal #	W	4-1
3/13	vs. Ventura #	W	13-2
3/16	Carson	W	9-2
3/18	Kennedy	W	6-1
3/20	Chaminade ~	W	3-1
3/23	at El Camino Real *	W	6-4 (8)
3/25	El Camino Real *	W	2-1
3/27	Grant ~	W	24-0
3/29	Birmingham *	W	13-0
4/2	at Birmingham *	W	11-6
4/5	vs. Centennial (Bakersfield) ^	W	6-4
4/5	vs. Durango (Las Vegas) ^	W	6-3
4/6	vs. Christian Bros. (Sac.) ^	W	20-4
4/7	vs. Cheyenne (Las Vegas) ^	W	6-5
4/7	vs. Coronado (Las Vegas) ^	W	12-0
4/13	Cleveland *	W	12-2
4/15	at Cleveland *	W	6-2
4/17	Highland ~	W	10-0
4/19	at Granada Hills *	W	15-0
4/22	Granada Hills *	W	14-1
4/24	Westlake ~	W	23-4
4/27	Taft *	W	20-0
4/29	at Taft *	W	11-1
5/3	at El Camino Real *	W	24-3
5/6	Birmingham *	W	14-0
5/11	Cleveland *	W	14-0

5/13	at Granada Hills *	W	6-0
5/18	Taft *	W	10-0
5/28	Narbonne +	W	7-3
6/2	Sylmar +	W	6-4
6/4	vs. Kennedy +	W	10-7
6/8	vs. San Pedro +	W	7-1
	# Westside tournament	t	
	vs. Ventura at Cal Sta	ate Dominguez Hills	
	* West Valley League	3	

- West Valley League
   Las Vegas Durango tournament
- City Section playoffs
   vs. Kennedy at Birmingham High
   vs. San Pedro at Dodger Stadium

2005	29-4, 13-2		FIRST
Date	Opponent	Win/Loss	Score
3/5	Canyon #	W	10-2
3/7	at Lancaster #	W	8-2
3/9	Agoura #	W	6-1
3/10	Crespi #	W	5-2
3/12	Hart #	L	4-3
3/21	vs. Centennial (Bakersfield)		11-4
3/21	vs. Durango (Las Vegas) ^	W	5-4
3/22	vs. Tucson ^	W	12-0
3/23	vs. Sabino (Tucson, AZ) ^	W	16-2
3/23	vs. Sylmar ^	W	6-5 (8)
3/28	at Birmingham *	W	11-0
3/30	Birmingham *	W	10-0
4/2	Sylmar~	W	15-0
4/4	at Cleveland *	W	14-2
4/6	Cleveland *	W	10-21
4/9	Reseda ~	W	18-0
4/11	Granada Hills *	W	13-3
4/13	at Granada Hills *	W	7-3
4/16	Westlake ~	W	15-5
4/20	Taft *	W	10-0
4/21	at Taft *	W	6-1
4/23	San Fernando ~	W	6-1
4/25	El Camino Real *	W	1-0
4/27	at El Camino Real *	L	8-3
5/2	at Birmingham *	W	14-1
5/4	at Cleveland *	W	3-0
5/6	Granada Hills *	W	11-0
5/10	at Taft *	W	15-0
5/11	El Camino Real *	L W	11-5
5/18 5/20	Fremont +	W	11-0
	Palisades + South Gate +		5-4
5/24		W	15-5
5/28	vs. El Camino Real +	L	5-1

# SBC tournament vs. Hart at UCLA

- ^ Las Vegas Durango tournament
- \* West Valley League
- ~ Chatsworth tournament
- + City Section playoffs vs. El Camino Real at Dodger Stadium

#### **Other Significant Seasons**

40/0	40.0.00		FIDAT
1969	13-3, 8-2		FIRST
Date	Opponent	Win/Loss	Score
2/27	Grant	W	10-6
3/7	North Hollywood	W	6-1
3/13	Hollywood	W	6-3
3/20	Belmont	W	13-0
3/28	Taft *	W	5-4
4/10	Cleveland *	L	4-2
4/17	Canoga Park *	L	10-3
4/24	Reseda *	W	3-2
4/29	El Camino Real *	W	7-0
5/1	Taft *	W	10-4
5/8	Canoga Park *	W	6-4
5/13	Reseda *	W	5-4
5/15	El Camino Real *	W	11-4
5/19	Cleveland *	W	2-0
5/22	Roosevelt +	W	10-0
5/26	Lincoln +	L	5-4

- \* West Valley League
- + City Section playoffs all games at Sepulveda Sports Center

13-5, 11-4		FIRST
Opponent	W/L	Score
Reseda *	W	8-1
El Camino Real *	W	6-1
Taft *	W	5-1
Cleveland *	W	6-1
Canoga Park *	L	3-1
Reseda *	L	2-1 (9)
El Camino Real *	L	9-2
Taft *	W	6-3
Cleveland *	W	3-2
Canoga Park *	W	5-4
Reseda *	W	2-1
El Camino Real *	L	9-1
Taft *	W	4-3
Cleveland *	W	9-2
Canoga Park *	W	3-0
Carson +	W	10-3
Manual Arts +	W	7-3
Venice +	L	2-1
	Opponent Reseda * El Camino Real * Taft * Cleveland * Canoga Park * Reseda * El Camino Real * Taft * Cleveland * Canoga Park * Reseda * El Camino Real * Taft * Canoga Park * Reseda * El Camino Real * Taft * Cleveland * Caroga Park * Canoga Park * Manual Arts +	Opponent         W/L           Reseda *         W           El Camino Real *         W           Taft *         W           Cleveland *         W           Canoga Park *         L           Reseda *         L           El Camino Real *         L           Taft *         W           Cleveland *         W           Canoga Park *         W           El Camino Real *         L           Taft *         W           Cleveland *         W           Canoga Park *         W           Carson +         W           Manual Arts +         W

- \* West Valley League
   + City Section playoffs all games at Sepulveda Sports Center



# $Record\,Book\,{\rm by\,the\,Numbers}$



RECORD AGAINST OP	DΩN	IEN.	тς		1020_	2005
	W		T	Lagra		
Opponent Agoura	νν 1	<b>L</b> 0	0	Loara Locke	0 1	1 0
Alemany	3	2	0	Loyola	2	1 0
Arapahoe (Colorado)	1	0	0	Marshall	3	0 0
Banning	4	3	0	Monroe	3	0 0
Bell	i	Ö	0	Montclair Prep	1	1 0
Bell-Jeff	1	0	0	Moorpark	1	0 0
Beverly Hills	2	0	0	Mt. Carmel (San Diego)	2	0 0
Birmingham	35	5	0	Narbonne	2	0 0
Bishop Gorman (Las Vegas)	2	0	0	Newbury Park	2	0 0
Bishop Montgomery	2	0	0	North Hollywood	10	1 1
Bonanza (Las Vegas)	1	1	0	Notre Dame	6	2 0
Boulder City (Nevada)	1	0	0	Oakridge (Florida)	1	0 0
Brentwood	1	0	0	Olympus (Utah)	2	0 0
Brighton (Utah)	1 1	0 2	0	Orange	1 1	0 0
Buena Calabasas	1	2	0	Oxnard Palisades	1 5	0 0 2 0
Calabasas Camarillo	5	1	0	Palo Verde (Las Vegas)	1	0 0
Canoga Park	25	7	1	Pleasant Grove (Utah)	1	0 0
Canyon	2	3	0	Poly	9	7 0
Carson	8	1	0	Rancho (Las Vegas)	í	0 0
Centennial (Bakersfield)	2	0	0	Ramona	2	0 0
Chaminade	4	0	0	Reseda	36	6 0
Channel Islands	4	0	0	Rio Mesa	4	2 0
Chaparral (Las Vegas)	1	0	0	Roosevelt	3	0 0
Cheyenne (Las Vegas)	1	0	0	Royal	2	0 0
Christian Brothers (Sacramento)		0	0	Sabino (Arizona)	1	1 0
Cimarron (Las Vegas)	1	0	0	San Fernando	29	8 1
Cleveland	57	16	0	San Gorgonio	1	0 0
Coronado (Las Vegas)	2	0	0	San Pedro	8	0 0
Crenshaw Crespi	1	0	0	Santa Monica Saugus	3 6	0 0
Culver City	2	0	0	Serra	1	0 0
Durango (Las Vegas)	3	0	0	Simi Valley	3	1 0
Eagle Rock	1	0	0	South Gate	2	0 0
East (Las Vegas)	1	0	Ö	St. Bernard's	1	0 0
El Camino Real	54	28	0	St. Francis	1	0 0
Eldorado (Las Vegas)	1	0	0	St. Joseph's	1	0 0
El Dorado (Placentia)	1	0	0	St. Monica	1	0 0
Fairfax	1	0	0	Sylmar	13	1 0
Fountain Valley	0	1	0	Taft	76	6 0
Franklin	1	0	0	Tucson	1	0 0
Fremont	3	0	0	University (Irvine)	1	0 0
Gardena	3 43	0	0	University (Los Angeles)	5	3 0
Granada Hills	43 7	11 0	1	Van Nuys Venice	1 5	0 0
Grant Hart	2	3	0	Venice Ventura	5 5	0 0
Hawthorne	1	0	0	Verdugo Hills	2	0 0
Highland	2	0	0	Viewmont (Utah)	1	0 0
Hillcrest (Utah)	1	0	0	Westchester	1	0 0
Hollywood	i	0	0	Western (Las Vegas)	i	0 0
Hueneme	3	1	0	West Jordan (Utah)	1	0 0
Huntington Park	1	Ó	0	Westlake	2	0 0
Jordan (Utah)	1	0	0	West Springfield (Virginia)	1	0 0
Kaiser (Hawaii)	1	0	0	Winter Park (Florida)	1	0 0
Kearney (San Diego)	0	1	0	Wood River (Utah)	1	0 0
Kennedy	23	16	1			
Lancaster	1	0	0			
Lehi	1	0	0	I		
Little Rock	1	0	0			

TEAN	CEVC	ON DE	CORDS, \	/EAD	DV VEA	D			1000	-2005
_	SEAS	ON RE	JUKDS,	CAK-	DY-YEA	ıĸ			1900	-2005
BATTING	40			0.0	0.0	un	DDI	DD.	CD.	
Year	AB		ins Hits	2B	3B	HR	RBI	BB	SB	Ave.
1980	705		46 196	NA	NA	NA	124	97	57	.278
1981	765		52 222	31	12	7	122	98	79	.290
1982	772		07 260	29	11	7	176	68	102	.337
1983	732		54 224	46	15	8	133	118	93	.306
1984	740		70 249	34	15	13	134	86	95	.336
1985	787		25 269	44	23	11	195	126	115	.342
1986	772	20	06 257	34	15	11	183	116	116	.333
1987	716	18	39 253	49	15	16	163	110	76	.353
1988	776	24	46 276	55	14	12	192	123	83	.356
1989	795	25	59 261	48	15	21	206	161	83	.328
1990	854	24	43 277	41	18	8	201	207	55	.324
1991	743	20	09 241	36	15	17	189	132	40	.324
1992	710	14	47 217	26	7	6	131	145	27	.306
1993	842	22	20 268	47	11	11	180	168	34	.318
1994	957	24	43 322	54	9	6	215	161	53	.336
1995	722	16	54 210	49	10	9	140	110	33	.291
1996	819		40 286	67	6	21	223	119	43	.349
1997	842		53 317	66	11	25	227	105	70	.376
1998	935		24 355	92	19	36	302	160	88	.380
1999	838	2	73 328	78	12	39	251	142	55	.391
2000	746		38 279	62	11	23	219	111	44	.374
2001	875		44 312	63	15	23	229	157	41	.357
2002	840		52 313	76	13	25	230	124	58	.373
2003	932		70 336	69	14	41	248	118	59	.361
2004	945		72 395	96	15	49	345	165	55	.418
2005	871		01 316	85	10	43	276	131	48	.363
2000	071	01	010	00	10	10	210	101	10	.000
PITCHING										
Year	Wins	Losses	Win Pct.	SV	IP	ERA		SO	BB	Shutouts
<b>Year</b> 1980	15	9	.625	4	176	2.63	2	107	118	1
Year				4 3			2			
<b>Year</b> 1980 1981 1982	15 19 24	9 9 5	.625 .679 .828	4 3 2	176 186 200	2.63 2.67 1.93	2 1 1	107 87 79	118 91 74	1 4 5
<b>Year</b> 1980 1981 1982 1983	15 19 24 24	9 9 5 5	.625 .679 .828 .828	4 3 2 3	176 186 200 200	2.63 2.67 1.93 1.96	2 1 1 1	97 87 79 97	118 91 74 86	1 4 5 5
<b>Year</b> 1980 1981 1982	15 19 24	9 9 5	.625 .679 .828	4 3 2 3 2	176 186 200	2.63 2.67 1.93	2 1 1 1	107 87 79	118 91 74 86 94	1 4 5 5 3
<b>Year</b> 1980 1981 1982 1983 1984 1985	15 19 24 24 19 23	9 9 5 5 7 4	.625 .679 .828 .828 .731 .852	4 3 2 3 2 3	176 186 200 200	2.63 2.67 1.93 1.96 2.29 2.37	2 1 1 1 1	07 87 79 97 36 70	118 91 74 86 94 69	1 4 5 5 3 1
<b>Year</b> 1980 1981 1982 1983 1984	15 19 24 24 19	9 9 5 5 7	.625 .679 .828 .828 .731 .852 .630	4 3 2 3 2	176 186 200 200 180	2.63 2.67 1.93 1.96 2.29	2 1 1 1 1	07 87 79 97 36	118 91 74 86 94	1 4 5 5 3 1
<b>Year</b> 1980 1981 1982 1983 1984 1985	15 19 24 24 19 23	9 9 5 5 7 4 10 7	.625 .679 .828 .828 .731 .852	4 3 2 3 2 3 3 0	176 186 200 200 180 192	2.63 2.67 1.93 1.96 2.29 2.37	2 1 1 1 1	07 87 79 97 36 70	118 91 74 86 94 69	1 4 5 5 3 1 1 2
Year 1980 1981 1982 1983 1984 1985 1986 1987 1988	15 19 24 24 19 23 17 19 29	9 9 5 5 7 4 10 7 2	.625 .679 .828 .828 .731 .852 .630 .731	4 3 2 3 2 3 3 0 10	176 186 200 200 180 192 192.1 178.2 189	2.63 2.67 1.93 1.96 2.29 2.37 3.94	2 1 1 1 1 1 1 1	907 87 79 97 36 70 98 08 56	118 91 74 86 94 69	1 4 5 5 3 1 1 2 2
Year 1980 1981 1982 1983 1984 1985 1986 1987 1988 1989	15 19 24 24 19 23 17 19 29 21	9 9 5 5 7 4 10 7 2 7	.625 .679 .828 .828 .731 .852 .630	4 3 2 3 2 3 3 0 <b>10</b>	176 186 200 200 180 192 192.1 178.2	2.63 2.67 1.93 1.96 2.29 2.37 3.94 3.25	2 1 1 1 1 1 1 1	907 87 79 97 36 70 98	118 91 74 86 94 69 97 105	1 4 5 5 3 1 1 2 2
Year 1980 1981 1982 1983 1984 1985 1986 1987 1988 1989	15 19 24 24 19 23 17 19 29 21 24	9 5 5 7 4 10 7 2 7 5	.625 .679 .828 .828 .731 .852 .630 .731 .935 .750	4 3 2 3 2 3 3 0 <b>10</b> 1 NA	176 186 200 200 180 192 192.1 178.2 189 195 205	2.63 2.67 1.93 1.96 2.29 2.37 3.94 3.25 2.00 3.45 2.87	2 1 1 1 1 1 1 1 1	07 87 79 97 36 70 98 08 56 95	118 91 74 86 94 69 97 105 91 111 <b>123</b>	1 4 5 5 3 1 1 2 2 2
Year 1980 1981 1982 1983 1984 1985 1986 1987 1988 1989 1990 1991	15 19 24 24 19 23 17 19 29 21 24	9 9 5 7 4 10 7 2 7 5	.625 .679 .828 .828 .731 .852 .630 .731 .935 .750 .828	4 3 2 3 2 3 3 0 10 1 NA 3	176 186 200 200 180 192 192.1 178.2 189 195 205 176.2	2.63 2.67 1.93 1.96 2.29 2.37 3.94 3.25 2.00 3.45 2.87 3.05	2 1 1 1 1 1 1 1 1	07 87 79 97 36 70 98 08 56 95 70 36	118 91 74 86 94 69 97 105 91 111 <b>123</b> <b>123</b>	1 4 5 5 3 1 1 2 2 2 7 7
Year 1980 1981 1982 1983 1984 1985 1986 1987 1988 1989 1990 1991 1992	15 19 24 24 19 23 17 19 29 21 24 18	9 9 5 5 7 4 10 7 2 7 5 7	.625 .679 .828 .828 .731 .852 .630 .731 .935 .750 .828 .720	4 3 2 3 2 3 3 0 10 1 NA 3 6	176 186 200 200 180 192 192.1 178.2 189 195 205 176.2 186.2	2.63 2.67 1.93 1.96 2.29 2.37 3.94 3.25 2.00 3.45 2.87 3.05 2.70	2 1 1 1 1 1 1 1 1 1	07 87 79 97 36 70 98 08 56 95 70 36 34	118 91 74 86 94 69 97 105 91 111 <b>123</b> 123	1 4 5 5 3 1 1 2 2 2 7 7
Year 1980 1981 1982 1983 1984 1985 1986 1987 1988 1989 1990 1991 1992 1993	15 19 24 24 19 23 17 19 29 21 24 18 17	9 9 5 5 7 4 10 7 2 7 5 7 <b>11</b> 8	.625 .679 .828 .828 .731 .852 .630 .731 .935 .750 .828	4 3 2 3 2 3 3 0 <b>10</b> 1 NA 3 6 2	176 186 200 200 180 192 192.1 178.2 189 195 205 176.2	2.63 2.67 1.93 1.96 2.29 2.37 3.94 3.25 2.00 3.45 2.87 3.05	2 1 1 1 1 1 1 1 1 1	07 87 79 97 36 70 98 08 56 95 70 36	118 91 74 86 94 69 97 105 91 111 <b>123</b> <b>123</b> 94	1 4 5 5 3 1 1 2 2 2 7 7 7 2 4
Year 1980 1981 1982 1983 1984 1985 1986 1987 1988 1989 1990 1991 1992 1993 1994	15 19 24 24 19 23 17 19 29 21 24 18 17 22 28	9 9 5 5 7 4 10 7 2 7 5 7 <b>11</b> 8 5	.625 .679 .828 .828 .731 .852 .630 .731 .935 .750 .828 .720 .607 .733 .848	4 3 2 3 2 3 3 0 10 1 NA 3 6 2	176 186 200 200 180 192 192.1 178.2 189 195 205 176.2 186.2 205 237.1	2.63 2.67 1.93 1.96 2.29 2.37 3.94 3.25 2.00 3.45 2.30 2.70 2.63 2.36	2 1 1 1 1 1 1 1 1 1 1 1 2	907 87 79 97 36 70 98 08 56 95 70 36 34 17	118 91 74 86 94 69 97 105 91 111 <b>123</b> <b>123</b> 94 122 121	1 4 5 5 3 1 1 2 2 2 7 7 7 2 4 4
Year 1980 1981 1982 1983 1984 1985 1986 1987 1988 1989 1990 1991 1992 1993 1994 1995	15 19 24 24 19 23 17 19 29 21 24 18 17 22 28 17	9 9 5 5 7 4 10 7 2 7 5 7 11 8 5	.625 .679 .828 .828 .731 .852 .630 .731 .935 .750 .828 .720 .607 .733 .848 .630	4 3 2 3 2 3 3 0 10 1 NA 3 6 2 1	176 186 200 200 180 192 192.1 178.2 189 195 205 176.2 205 237.1 184.2	2.63 2.67 1.93 1.96 2.29 2.37 3.94 3.25 2.00 3.45 2.87 3.05 2.70 2.63 2.36	2 1 1 1 1 1 1 1 1 1 1 2 2	907 87 79 97 36 70 98 08 56 95 70 36 34 17	118 91 74 86 94 69 97 105 91 111 123 123 94 122 121 95	1 4 5 5 3 1 1 2 2 2 7 7 7 2 4 4
Year 1980 1981 1982 1983 1984 1985 1986 1987 1988 1989 1990 1991 1992 1993 1994 1995 1996	15 19 24 24 19 23 17 19 29 21 24 18 17 22 28 17	9 9 5 5 7 4 10 7 2 7 5 7 <b>11</b> 8 5 10 7	.625 .679 .828 .828 .731 .852 .630 .731 .935 .750 .828 .720 .607 .733 .848 .630 .759	4 3 2 3 2 3 3 0 10 1 NA 3 6 2 1 2	176 186 200 200 180 192 192.1 178.2 189 195 205 176.2 205 237.1 184.2 197	2.63 2.67 1.93 1.96 2.29 2.37 3.94 3.25 2.00 3.45 2.87 3.05 2.70 2.63 2.36 2.73 2.31	2 1 1 1 1 1 1 1 1 1 2 2	207 87 79 97 36 70 98 08 56 95 70 336 34 17	118 91 74 86 94 69 97 105 91 111 <b>123</b> <b>123</b> 94 122 121 95 65	1 4 5 5 3 1 1 2 2 2 7 7 7 2 4 4 1 6
Year 1980 1981 1982 1983 1984 1985 1986 1987 1988 1989 1990 1991 1992 1993 1994 1995 1996 1997	15 19 24 24 19 23 17 19 29 21 24 18 17 22 28 17 22 20	9 9 5 5 7 4 10 7 2 7 5 7 <b>11</b> 8 5 10 7	.625 .679 .828 .828 .731 .852 .630 .731 .935 .750 .828 .720 .607 .733 .848 .630 .759	4 3 2 3 2 3 3 0 10 1 NA 3 6 2 1 2 1	176 186 200 200 180 192 192.1 178.2 189 195 205 176.2 186.2 205 <b>237.1</b> 184.2 197	2.63 2.67 1.93 1.96 2.29 2.37 3.94 3.25 2.00 3.45 2.87 3.05 2.70 2.63 2.31 4.12	2 1 1 1 1 1 1 1 1 1 2 2 1 1	207 87 79 97 36 70 98 08 56 95 70 33 34 17 000 63 14	118 91 74 86 94 69 97 105 91 111 123 123 94 122 121 95 65 85	1 4 5 5 3 1 1 2 2 2 7 7 7 2 4 4 4 1 6 3
Year 1980 1981 1982 1983 1984 1985 1986 1987 1988 1989 1990 1991 1992 1993 1994 1995 1996 1997 1998	15 19 24 24 19 23 17 19 29 21 24 18 17 22 28 17 22 28 27	9 9 5 5 7 4 10 7 2 7 5 7 11 8 5 10 7 9 4	.625 .679 .828 .828 .828 .731 .852 .630 .731 .935 .750 .828 .720 .607 .733 .848 .630 .759 .690	4 3 2 3 2 3 3 0 10 1 NA 3 6 2 1 2 1 5 0	176 186 200 180 192 192.1 178.2 189 195 205 176.2 186.2 205 237.1 184.2 197 194 216	2.63 2.67 1.93 1.96 2.29 2.37 3.94 3.25 2.00 3.45 2.87 3.05 2.70 2.63 2.36 2.73 2.31	2 11 11 11 11 11 11 11 2 2 11 11	207 87 79 97 36 70 98 90 8 56 95 70 36 34 17 200 63 14 47 72	118 91 74 86 94 69 97 105 91 111 <b>123</b> <b>123</b> 94 122 121 95 65	1 4 5 5 3 1 1 2 2 2 7 7 7 2 4 4 1 6 3 7
Year 1980 1981 1982 1983 1984 1985 1986 1987 1988 1989 1990 1991 1992 1993 1994 1995 1996 1997 1998	15 19 24 24 19 23 17 19 29 21 24 18 17 22 28 17 22 20 29 27	9 9 5 5 7 4 10 7 2 7 5 7 <b>11</b> 8 5 10 7 9 4 3	.625 .679 .828 .828 .731 .852 .630 .731 .935 .750 .828 .720 .607 .733 .848 .630 .759 .690 .879	4 3 2 3 2 3 3 0 10 1 NA 3 6 2 1 2 1 5 0 0 3 3 3 6 0 1 1 2 1 3 1 3 1 3 1 3 1 3 1 3 1 3 1 3 1	176 186 200 200 180 192 192.1 178.2 189 195 205 176.2 186.2 205 237.1 184.2 197 194 216	2.63 2.67 1.93 1.96 2.29 2.37 3.94 3.25 2.00 3.45 2.87 3.05 2.73 2.36 2.73 2.31 4.12 2.33 3.07	2 1 1 1 1 1 1 1 1 2 2 1 1 1 1 1 1 1 1 1	207 87 79 97 36 70 98 008 556 95 70 336 34 17 200 63 14 47 72	118 91 74 86 94 69 97 105 91 111 123 123 94 122 121 95 65 85 65 86	1 4 5 5 3 1 1 2 2 2 7 7 2 4 4 1 6 3 7 2
Year 1980 1981 1982 1983 1984 1985 1986 1987 1988 1989 1990 1991 1992 1993 1994 1995 1996 1997 1998	15 19 24 24 19 23 17 19 29 21 24 18 17 22 28 17 22 28 27	9 9 5 5 7 4 10 7 5 7 <b>11</b> 8 5 10 7 9 4 3 3	.625 .679 .828 .828 .828 .731 .852 .630 .731 .935 .750 .828 .720 .607 .733 .848 .630 .759 .690	4 3 2 3 3 2 3 3 0 10 1 1 NA 3 6 2 1 1 5 0 0 3 3 3 3 3 6 0 3 3 3 3 3 6 0 3 3 3 3	176 186 200 180 192 192.1 178.2 189 195 205 176.2 186.2 205 237.1 184.2 197 194 216	2.63 2.67 1.93 1.96 2.29 2.37 3.94 3.25 2.00 3.45 2.70 2.63 2.36 2.73 2.31 4.12	2 1 1 1 1 1 1 1 1 2 2 1 1 1 1 1 1 1 1 1	207 87 79 97 36 70 98 90 8 56 95 70 36 34 17 200 63 14 47 72	118 91 74 86 94 69 97 105 91 111 123 123 94 122 121 95 65 85 65	1 4 5 5 3 1 1 2 2 2 7 7 7 2 4 4 1 6 3 7 2 3
Year 1980 1981 1982 1983 1984 1985 1986 1987 1988 1989 1990 1991 1992 1993 1994 1995 1996 1997 1998	15 19 24 24 19 23 17 19 29 21 24 18 17 22 28 17 22 20 29 27	9 9 5 5 7 4 10 7 2 7 5 7 7 11 8 5 10 7 7 9 4 3 2 2 2	.625 .679 .828 .828 .731 .852 .630 .731 .935 .750 .828 .720 .607 .733 .848 .630 .759 .690 .879	4 3 2 3 3 0 10 11 NA 3 6 2 1 1 5 0 0 3 3 3 3 3 6 3 3 3 3 6 3 3 3 3 3 3 3	176 186 200 200 180 192 192.1 178.2 189 195 205 176.2 186.2 205 237.1 184.2 197 194 216	2.63 2.67 1.93 1.96 2.29 2.37 3.94 3.25 2.00 3.45 2.87 3.05 2.73 2.36 2.73 2.31 4.12 2.33 3.07	2 2 2 1 1 1 1 1 1 1 1 1 1 1 1 1 1 1 1 1	207 87 79 97 36 70 98 008 556 95 70 336 34 17 200 63 14 47 72	118 91 74 86 94 69 97 105 91 111 123 123 94 122 121 95 65 85 65 86	1 4 5 5 3 1 1 2 2 2 7 7 2 4 4 1 6 3 7 7 2 2 3 7
Year 1980 1981 1982 1983 1984 1985 1986 1987 1988 1989 1990 1991 1992 1993 1994 1995 1996 1997 1998 1999 2000	15 19 24 24 19 23 17 19 29 21 24 18 17 22 28 17 22 20 29 27 25	9 9 5 5 7 4 10 7 5 7 <b>11</b> 8 5 10 7 9 4 3 3	.625 .679 .828 .828 .731 .852 .630 .731 .935 .750 .828 .720 .607 .733 .848 .630 .759 .690 .879 .900	4 3 2 3 3 2 3 3 0 10 1 1 NA 3 6 2 1 1 5 0 0 3 3 3 3 3 6 0 3 3 3 3 3 6 0 3 3 3 3	176 186 200 200 180 192 192.1 178.2 189 195 205 176.2 186.2 205 237.1 184.2 197 194 216 196 183	2.63 2.67 1.93 1.96 2.29 2.37 3.94 3.25 2.00 3.45 2.70 2.36 2.73 2.31 4.12 2.33 3.05,73	2 2 1 1 1 1 1 1 1 1 1 1 1 1 1 1 1 1 1 1	207 87 79 97 36 70 98 08 56 95 70 33 34 17 100 63 14 47 72 79 32	118 91 74 86 94 69 97 105 91 111 123 123 94 122 121 95 65 85 65 86 98	1 4 5 5 3 1 1 2 2 2 7 7 2 4 4 1 6 3 7 7 2 2 3 7 7 5 5 5
Year 1980 1981 1982 1983 1984 1985 1986 1987 1988 1989 1990 1991 1992 1993 1994 1995 1996 1997 1998 1999 2000 2001 2002 2003	15 19 24 24 19 23 17 19 29 21 24 18 17 22 28 17 22 20 29 27 25 31 25 33	9 9 5 5 7 4 10 7 2 7 5 7 11 8 5 10 7 9 4 3 2 2 6 1	.625 .679 .828 .828 .828 .731 .852 .630 .731 .935 .750 .828 .720 .607 .733 .848 .630 .759 .690 .879 .900 .926 .939 .807	4 3 2 3 3 0 10 1 NA 3 6 2 1 2 1 5 0 3 3 3 1 1 1 5 1 1 1 1 1 1 1 1 1 1 1 1 1	176 186 200 200 180 192 192.1 178.2 189 195 205 176.2 205 237.1 184.2 197 194 216 196 183 224 206.2 227	2.63 2.67 1.93 1.96 2.29 2.37 3.94 3.25 2.00 3.45 2.87 3.05 2.70 2.63 2.36 2.73 2.31 4.12 2.33 3.07 3.45	2 2 2 2 2 2 2 2 2 2 2 2 2 2 2 2 2 2 2	107 87 79 99 73 36 770 88 87 70 88 88 88 88 88 88 88 88 88 88 88 88 88	118 91 74 86 94 69 97 105 91 111 123 123 94 122 121 95 65 86 98 86 98 109 54 71	1 4 5 5 3 1 1 2 2 2 7 7 7 2 4 4 1 6 3 7 7 2 2 3 7 7 2 1 1 1 6 1 1 1 1 1 1 1 1 1 1 1 1 1 1 1
Year 1980 1981 1982 1983 1984 1985 1986 1987 1988 1989 1990 1991 1992 1993 1994 1995 1996 1997 1998 1999 2000 2001 2002	15 19 24 24 19 23 17 19 29 21 24 18 17 22 28 17 22 20 29 27 25 31 25	9 9 5 5 7 4 10 7 2 7 5 7 11 8 5 10 7 7 9 4 3 2 2 6	.625 .679 .828 .828 .731 .852 .630 .731 .935 .750 .828 .720 .607 .733 .848 .630 .759 .690 .879 .900 .926 .939 .807	4 3 2 3 3 3 0 10 1 NA 3 6 2 1 2 1 5 0 0 3 3 2 3 6 2 1 5 0 0 3 3 3 2 1 5 0 0 3 3 3 3 3 3 3 3 3 3 3 3 3 3 3 3 3	176 186 200 180 192 192.1 178.2 189 195 205 176.2 186.2 205 237.1 184.2 197 194 216 196 183 224 206.2	2.63 2.67 1.93 1.96 2.29 2.37 3.94 3.25 2.00 3.45 2.87 3.05 2.73 2.36 2.73 2.31 4.12 2.33 3.07 3.45 2.26 2.36 2.36 2.36 2.36 2.36 2.36 2.36	2 2 2 2 2 2 2 2 2 2 2 2 2 2 2 2 2 2 2	007 87 77 99 36 60 80 80 80 80 80 80 80 80 80 80 80 80 80	118 91 74 86 94 69 97 105 91 111 <b>123</b> 123 94 122 121 95 65 85 65 86 88 109 54	1 4 5 5 3 1 1 2 2 2 7 7 2 4 4 1 6 3 7 7 2 2 3 7 7 5 5 5

Note: 1 tie each in 1980, 1990, 1991 and 2000 Bold face denotes team record

\* State record

# Record Book by the Numbers

TEAM RECORDS	(1980-2005)

Consecutive victories (one season): 35 (2004) \* Consecutive victories (overall): (2003-2005) \* Consecutive losses (one season): (1992, 1993, 1995) Consecutive losses (overall): Most runs scored in a game: 28 (vs. Gardena 5/25/88; vs. Taft 4/1/02) Most runs allowed in a game: 22 (vs. Cleveland, 4/11/87)

**NO-HITTERS BY CHATSWORTH PITCHERS** 

5/4/82 Brian Wood (5-inning no hitter, rain) 7-0 at Reseda 5/2/89 Derek Wallace 6-0 vs. Kennedy Jim DeBiase (4 innings) and Kyle Reed (1 inning) 4/3/93 14-0 vs. St. Francis 4/7/98 Jason Renno (5-inning no-hitter) 23-0 at Grant 3/16/99 Scott Sellz 9-0 at San Fernando 3/27/03 Jason Dominguez (5-inning no hitter)

# 2005 West Valley League

#### **Standings**

	League					Overall		
Team	W	L	Pct.	GB	W	L	Pct.	
CHATSWORTH	13	2	.867		29	4	.879	
El Camino Real	12	3	.800	1	28	6	.824	
Cleveland	11	4	.733	2	23	9	.719	
Birmingham	4	11	.267	9	11	18	.379	
Granada Hills	4	11	.267	9	16	16	.500	
Taft	1	14	.000	12	5	21	.192	

#### **AWARDS**

#### TEAM

2003—National champions by USA Today, Baseball America and Collegiate

2004—National champions by USA Today, Baseball America StudentSports.

#### INDIVIDUAL

All-Americans 2003—Justin Cassel, P.

2004—Willie Cabrera, 2B; Jason Dominguez, P-OF

2005—Matt Dominguez, 3B; Mike Moustakas, SS

#### All-State

(1), (2) or (3) denotes first, second or third team

(By CalHi Sports) 2003—Justin Cassel, P (1); Jason Dominguez, OF (1); Jordan Sisson, C (2).

2004—Willie Cabrera, 2B (1); Jason Dominguez P-OF (1); Matt Dominguez 3B (2).

2005—Matt Dominguez, 3B (2): Mike Moustakas, SS (2)

State Freshman of the Year (By CalHi Sports) 2004—Matt Dominguez, 3B

State Sophomore of the Year (By CalHi Sports) 2005—Mike Moustakas, SS

National Rookie of the Year (By National High School Baseball Coaches' Assn.) 2004—Matt Dominguez, 3B

Glen Braybrooks



#### LOS ANGELES CITY SECTION

Player of the Year

1983—Keith Nicholson, P. 1988—Joel Wolfe, OF. 1990—Reed McMackin, P. 1998-Mike Kunes, P. 1999-Mike Kunes, P. 2001—Joe Guntz, P. 2003— Justin Cassel, P. 2004—Willie Cabrera, INF: Jason Dominguez, P

(1), (2) or (3) denotes first, second or third team

1966—Bruce Christensen, SS (2). 1967—Jody Perry, OF (3). 1968—Rod Mortensen, OF (2). 1969—Dwight Evans, 3B (1), Rick Rieger, 2B (3). 1970—Richard Lashmet, SS (3). 1972—Barry Wishard, UT (3), Steve Wold, P (3). 1973—Bobby Mitchell, OF (1). 1974—Glenn Heller, 1B (3). 1976—Tim Zeuch, OF (2). 1977— John Stevenson, SS (1). 1979—Bill Thom, OF (2). 1980—Craig Stevenson, INF (2). 1981—Glen Braybrooks, P (1), Reggie Lambert, OF (1), Larry Beinfest, INF (2). 1982— Larry Beinfest, INF (1), Brian Wood, P (1). 1983—Steve Reed, P (1). 1985— Chae-Ho Chong, C (1), Marc Pfeiffer, OF (1), Glenn Stevenson, 2B (1). 1986—Joel Wolfe, 3B (1). 1987—Rex McMackin, OF (1), Joel Wolfe, 3B (1). 1988—Pierre Amado, P (1), Rex McMackin, OF (1), Derek Wallace, P (1). 1989—Rich Aude, INF (1), Jason Evans, INF (1), Derek Wallace, P (1). 1990—Nestor Martinez, INF (1), Mitch Root, OF (1). 1991—Adam Pearlman, C (1), Mitch Root, OF (1). 1992-Mark Lopez, OF (1), David Stevenson, INF (1). 1993—Bryan LaCour, INF (1), Mark Lopez, OF (1). 1994—Ray Daryabigi, OF (1), Jim DeBiase, P (1), Bryan LaCour, INF (1). 1996—Danny Phillips, INF (1), Joe Tillmon, INF (1) 1997—Tom Morefield, OF (1), David Sark, C (1), Tim Weigand, OF (1), Greg Wold, UT (1). 1998—Matt Cassel, INF (1), Matt Fisher, INF (1), Bryan Gant, OF (1), Tom Morefield, OF (1). 1999-Matt Fisher, INF (1), Steve Kracow, OF (1), Chad Redfern, OF (1), Scott Sellz,

P (2). 2000—Matt Fisher, INF (1), Joe Guntz, P (1), Brian Lee, OF (2). 2001— Brian Lee, OF (1), Gregg Wallis, INF (1), Ryan Barba, INF (2), Danny Dominguez, C (2), 2002—Jason Dominguez, OF (1), Ryan Barba, INF (2), Joe Guntz, P (2), Jared Halpert, OF (2). 2003—Jason Dominguez, OF (1); Keith Renno, OF (1); Jordan Sisson, C (1). 2004—Matt Dominguez, INF (1), Mike Fernandez, C (1), Jake Norton, P (2). 2005—Matt Dominguez, INF (1); Mike Moustakas, INF (1); Darren Norris, P (1); Thomas Cassidy, 1B (2).


#### **WEST VALLEY LEAGUE**

Player of the Year

1969—Dwight Evans, OF. 1972— 1977—John Steve Wold, P. SS. Stevenson, 1981—Glen Braybrooks, P. 1982—Larry Beinfest, INF. 1983—Keith Nicholson, P. 1985— Bill Berry, P, Glenn Stevenson, INF. 1988—Joel Wolfe, OF. 1989—Derek Wallace, P. 1991—Mitch Root, SS. 1992—David Stevenson, 1B. 1994— Bryan LaCour, SS. 1997—Ismael Marin, P. 1998—Mike Kunes, P. 1999-Mike Kunes, P. 2000-Matt Fisher, SS. 2001—Joe Guntz, P. 2003—Justin Cassel, P. Jason Dominguez, OF. 2004—Willie Cabrera, 2B, Jason Dominguez, P-OF. 2005-Mike Moustakas, SS-P.

All-West Valley League (1), (2) or (3) denotes first, second or third team

1963—Jim Kraus, OF (2). 1964— Terry Meyer, C (1). 1965—Bruce Bailey, OF (2). 1966—Bruce Christensen, INF (1), Lee Smith, INF 1966—Bruce (2). 1967—Jody Perry, OF (1), Mike Adams, OF (2), Lee Smith, INF (2). 1968—Ken Charles, OF (1), Dwight Evans, INF (1), Rod Mortensen, OF (1), Gary Smith, P (2). 1969—Richard Cox, P (1), Richard Rieger, INF (1), Mark Cunningham, OF (2), Daniel 1970—Richard Davis, 1B (2). Lashmet, INF (1), Allen Christensen, OF (2), Daniel Davis, 1B (2). 1971— Steve Garrison, OF (1), Danny



McAlpin, INF (2). 1972—Rick Griffith, 1B (1), Dan McAlpin, OF (1), Barry Wishard, INF (1), Bobby Mitchell, OF (2). 1973—Bobby Mitchell, OF (1), Mark Villasenor, P (1), Greg Ris, UT (2), Craig Ross, OF (2). 1974—Joe Conron, INF (1), Glen Heller, IB (1), Jeff Kester, OF (1), Tom Tucker, P (1), Larry Kadin, OF (2), Don Mitchell, INF (2). 1975—Tom Crawford, OF (1), Darrell Pretty, INF (2), Tim Zeuch, P (2). 1976—Andre David, 1B (1), Brian David, INF (1), Tim Zeuch, OF (1), Doug Anderson, P (2), Jeff Ris, OF (2), John Stevenson, INF (2). 1977—Brian David, INF (2), Sam Filippo, 1B (2), John Miller, OF (2). 1978—Mike Duggan, INF (1), Doug Anderson, P (2), Greg Golubski, INF (2), Bob Manley, OF (2), Craig Stevens, UT (2), Mike Stevens, 1B (2). 1979—Mike Fryan, INF (1), Eric Snape, 1B (1), Craig Stevenson, INF (1), Bill Thom, OF (1), Rene Simen, OF (2). 1980—Glen Braybrooks, UT (1), Craig Stevenson, INF (1), Gene Lambert, P (2), Dave Ricketts, C (2), Ty VanBurkleo, 1B (2). 1981—Larry Beinfest, INF (1), Reggie Lambert, OF (1), Doug Hickok, C (2), Richard Simen, OF (2). 1982—Joe Gioia, INF (1), Chris Lambert, OF (1), Brian Wood, P (1), Bruce Ketring, 1B (2), Dan Tyler, P (2). 1983—Mike Bush, OF (1), Steve Reed, P (1), Leo Lambert, OF (2). 1984—Bill Berry, P (1), Pete Kuld, 1B (1), Tim Suydam, INF (1). 1985—Chae-Ho Chong, C (1), Mike Ernst, INF (1), Marc Pfeiffer, OF (1), Juan Hernandez, INF (2), Will L'Heureux, P (2), Eric Rothfield, OF (2). 1986—Robert Roseboro, INF (1), Mark Schauer, P (1), Joel Wolfe, 1B (1), John Dunn, C (2), Marcelino Mendoza, OF (2), Brent Ruedy, OF (2). 1987—John Dunn, C (1), Rex McMackin, OF (1), Joel Wolfe, INF (1), Pierre Amado, P (2), Ty Powell, OF (2). 1988—Pierre Amado, P (1), Art Lowe, INF (1), Rex McMackin, OF (1), Dave Waco, INF (1), Derek Wallace, P (1), John Haselbusch, OF (2). 1989—Rich Aude, INF (1), Jason Evans, INF (1), Vince Simili, INF (1), Kevin Chong, OF (2), Eric Johnson, C (2), Reed McMackin, P (2). 1990—Nestor Martinez, 2B (1), Mitch Root, UT (1). 1991—Nestor Martinez, INF (1), Brandon Nickens, P (1), Adam Pearlman, C (1), Thurman Williams, OF (1), Doug Dean, P (2), Tony Moreno, P (2), Mike Muir, INF (2). 1992—Mark Lopez, OF (1), Brandon Nickens, P (1), David Stevenson, 1B (1), Bryan LaCour, 3B (2), Jesse Yeomans, P (2). 1993—Bryan LaCour, INF (1), Mark Lopez, OF (1), Ray Daryabigi, OF (2), Jim DeBiase, P (2), Luis Enriquez, INF (2). 1995—Tony Ardito, C (1), Fred Farzaneh, P (1), Jon Tucker, 1B (1), Harry Kenoi, P (2), Joe Tillmon, INF (2). 1996—Frank DiPoma, P (1), Danny Phillips, OF (1), Andrew Silver,

P (1), Joe Tillmon, OF (1), Mike Wexler,

# Awards&Alumni

POS (1), Greg Wold, P (1), Micah Berger, C (2), David Sark, C (2), Stuart Sellz, P (2), Tim Weigand, POS (2). 1997— Bryan Gant, OF (1), David Sark, C (1), Tim Weigand, OF (1), Greg Wold, INF (1), Danny Eisenberg, INF (2), Matt Fisher, INF (2), Nathan Frost, UT (2), Tom Morefield, OF (2). 2000— Jacob Ball, 1B (1); Joe Guntz, P (1); Brian Lee, OF (1); Brett Munson, OF (1); Sean Richards, P (1); Gregg Wallis, INF (1); Ryan Barba, INF (2); Jared Halpert, OF (2); Brian Levinson, UT (2). 2001—Ryan Barba, INF (1); Danny Dominguez, C (1); Jared Halpert, OF (1); Brian Lee, OF (1); George Spadier, 1B (1); Gregg Wallis, INF (1); Justin Cassel, P (2); Jason Dominguez, OF (2); Sean Richards, P (2); Jon Selman, OF (2). 2002—Ryan Barba, SS (1), Jason Dominguez, OF (1), Justin Cassel, P (2), Joe Guntz, P (2), Jared Halpert, OF (2), Brian Lee, OF (2), Brett Munster, 3B (2). 2003— Mike Fernandez, 3B (1), Chris Fredericks, OF (1), Brett Munster, SS (1), Keith Renno, OF (1), Jordan Sisson, C (1), Bryan Petersen, OF (2). 2004—Willie Cabrera, 2B (1), Tom Cassidy, 1B (1), Jason Dominguez, P-OF (1), Matt Dominguez, 3B (1), Mike Fernandez, C (1), Jake Norton, P (1), Bryan Petersen, OF-P (1), J.C. Barker, OF (2), Mike Moustakas, SS (2), Oliver Padre, OF (2). 2005—J.C. Barker, OF (1), Thomas Cassidy, 1B (1), Matt Dominguez, 3B (1), Darren Norris, P (1), Mitul Patel, OF-INF (1), Andrew Baslow, OF (2), Bobby Coyle, OF (2), Carlos Najar, C (2).

#### NATIONAL COACH OF THE YEAR 2003—Tom Meusborn (USA Today)

#### LOS ANGELES CITY SECTION COACH OF THE YEAR

1983—Bob Lofrano 1990-Tom Meusborn

#### **ALUMNI**

#### CHANCELLORS IN PRO BASEBALL


Year of graduation precedes names. Some players signed in later years.

1966—Bruce Christensen, California. 1969—Dwight Evans, OF, Boston. 1972—Richard Lashmet, SS, Kansas City. 1973—Bobby Mitchell, OF, Los Angeles. 1976—Andre David, OF, Minnesota. 1977—Brian David, 2B, Seattle; John Stevenson, SS, San Diego. 1978—Jim Benedict, P, Kansas City. 1980—Gene Lambert, P, San Francisco; Craig Stevenson, SS, Houston; Ty Vanburkleo, 1B, Milwaukee. 1982—Brian Wood, P, San Francisco. 1983—Keith Nicholson, P, Detroit; Steve Reed, P, San Francisco; Detroit; Steve Reed, P, San Francisco; Sherman Webb, SS, San Francisco. 1984—Pete Kuld, P, San Diego. 1988—Joel Wolfe, OF, Oakland. 1989—Rich Aude, 1B, Pittsburgh; David Waco, 2B, California; Derek Wallace, P, Chicago Cubs. 1991—Mitch Root, 3B, Chicago Cubs; Thurman Williams, OF, San Francisco; 1991—Jon Tucker, 1B, Los Angeles. 1996—Danny Phillips OF Colorado. 1996—Danny Phillips, OF, Colorado. 1999—Mike Kunes, P, San Francisco Giants; Chad Redfern, P, Atlanta.

#### CHANCELLORS IN FOUR-YEAR **COLLEGE BASEBALL**

1972—Steve Wold, Cal State Northridge. 1973—Bobby Mitchell, USC; Greg Ris, USC. 1976—Andre David, Cal State Fullerton. 1977— Brian David, Cal State Fullerton: John Stevenson, USC. 1978—Jim Benedict, Arizona State; Mitch Graff, Cal State Northridge; Mike Mason, Loyola Marymount. 1979—Bob Bronstema, UC Santa Barbara; Mike Stevens, San Diego State; Bill Thom, USC. 1980— Craig Stevenson, USC. 1981—Glen Braybrooks, Cal State Fullerton; Reggie Lambert, Loyola Marymount. 1982— Larry Beinfest, Nevada Reno. 1984-Pete Kuld, Pepperdine. 1986—Brent Ruedy, UC Davis. 1988—Eric Johnson, Cal Lutheran; Rex McMackin, UC Riverside: David Waco, UC Santa Barbara; Joel Wolfe, UCLA. 1989-Pierre Amado, Cal Stae Northridge; Jason Evans, California, Vince Simili, UC Riverside; Derek Wallace, Pepperdine. 1990—Mike Mancuso. USC; Reed McMackin, USC. 1991-

Mike Muir, Michigan; Adam Pearlman, Pepperdine. 1992—Brandon Nickens, Cal State Northridge; David Stevenson, Cal State Northridge; Jesse Yeomans, Cal State Northridge. 1993—Mark Lopez, Pepperdine. 1994—Bryan LaCour, UC Santa Barbara; Jim DeBiase, Cal State Northridge. 1996— Danny Phillips, Cal State Northridge. 1997—David Sark, California. 1988— Bryan Gant, Cal Poly San Luis Obispo; Tom Morefield, Cal State Northridge; Kevin O'Hara, Chico State. 1999— Mike Kunes, UCLA; Chad Redfern, San Diego State. 2000—Jacob Ball, Fresno State; Matt Cassel, USC; Matt Fisher, UC Irvine; Oscar Marin, Arkansas-Littlerock; Brett Munson, Cal State Stanislaus. 2001—Brian Lee, UC Santa Barbara: Gregg Wallis, UC Irvine. 2002—Ryan Barba, New Mexico; Joe Guntz, Cal State Sacramento; Jared Halpert, Cal State Northridge. 2003— Justin Cassel, UC Irvine; Brett Munster, California; Keith Renno, Cal State Northridge. 2004—Jason Dominguez, Pepperdine: Bryan Petersen, UC Irvine.



**Brian Wood** 



# Administration Staff chatsworth



**Jeff Davis** Principal



Mike Immken Athletic Director



**Laura Voets Assistant Principal** 



**Beverly Bushner** Assistant Principal



**Terry Potter Assistant Principal** 



**Warren Jarvis Assistant Principal** 



**Frances Maylad** Finance Manager



Claudia Di La Torre Finance Assistant



**Debbie Levinson** Finance Assistant



**Mary Garcia** Baseball Assistant



**Debbie Rizzotti** Baseball Assistant



**Gary Rennpferd** Youth Service Coordinator/GM



Faith Ichida Nurse



Chris Gunn Plant Manager



Sherri Osborne **Booster Club President** 

# PROUDLY SUPPORTING CHATSWORTH BASEBALL



FAMILY OWNED & OPERATED SINCE 1934

EXTRA TRASH? GIVE US A CALL! 1-877-TRASHBIN

# BEST OF LUCK IN THE COMING SEASON



**Bob & Bonni Greenberg** 

3075 East Thousand Oaks Blvd. Westlake Village, CA 91362 (805) 230-1310



Wishing Trevor and Chatsworth Baseball another tremendous season!!

**Ted J. Weiner**President / CEO

Selected as the 2005 "Small Business of the Year" for the California 37th Assembly District

Total Rehab Care, Inc.

Specialists in providing Physical Therapy, Occupational Therapy, Speech Language Pathology, Respiratory Therapy, Durable Medical Equipment and Supplies.

# Go Chancellors! Go Nick! #2

The Devian's Vahe, Jackie, Taylor & Roxy



11041 SEPULVEDA BLVD. MISSION HILLS TOLL FREE - 877 TOYOTA99

WHERE THE 5, 405 & 118 MEET







California




















# Jon Shields Have a Great Season

Mom and Celeste



### Del Renno & Sons

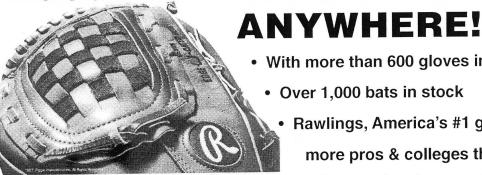
PLUMBING INC.

**REPAIRS • ROOTER SERVICE • NEW INSTALLATIONS** Since 1958

(818) 341-4832 (805) 581-2343 State Lic. No. 386438 Michael Renno CHS Class of '72 Laurie Renno CHS Class of '75 Jason Renno CHS Class of '98 Keith Renno CHS Class of '03

# Chicks

Largest Selection of Rawling **Baseball & Softball Gloves** 



With more than 600 gloves in stock

Over 1,000 bats in stock

Rawlings, America's #1 glove, chosen by more pros & colleges than any other brand

Visit any of our locations and see the largest display of baseball & softball equipment and clothing...ANYWHERE!

**WEST COVINA** 2753 E. Eastland Ctr. Dr. 626-331-8227

3359 E. Foothill Blvd. 626-351-1843

121 East Foothill Blvd. 909-982-1347

4044 Grand Avenue 909-590-7626

LAGUNA HILLS 24821 Alicia Parkway 949-472-8180

YORBA LINDA 3081 Savi Ranch Parkway 714-685-7802

**LADERA RANCH** 27502 Antonio Parkway 949-365-1278

TUSTIN 2771 El Camino Real 714-731-1300

**WOODLAND HILLS** 6100 Topanga Cyn. Blvd

OCEANSIDE 3514 College Blvd. 760-945-5444

#### RALPH CHARLES & ASSOCIATES

Landscape Development & Maintenance



Ralph C. Ninfo

818.701.7597 • fax 818.701.7598 License No. 328468



FINANCIAL PARTNERS

David M. Davis

Investment Advisor Representative

6320 Canoga Avenue, Suite 1500 Woodland Hills, CA 91367 Branch: 818.347.5300 Tel.: 760.891.0053 Toll Free: 888.975.2648 Email: ddavis@ingfp.com

CA Insurance Lic. #0C32013





VENTA Y REPARACION



7 DAYS

Tires

New

A WEEK

Used

Rines

Usadas

I lantas

Nuevas

7 DIAS A LA SEMANA

ABIERTO

 Rims •Alignment •Alinamiento

13068 Paxton

Pacoima, CA 91331

Tel.: (818) 686-1197



#### Law Offices of **HEWITT & PROUT**

#### Stephen L. Hewitt, Esq.

Specializing in personal injury and civil litigation

Tel: (818) 509-0311 Fax: (818) 509-0402 4640 Lankershim Blvd., Suite 600 North Hollywood, CA 91602



11011 Balboa Blvd. Granada Hills, CA 91344 (818) 674-1867 Business (818) 750-6605 Voice Mail (818) 360-5676 Fax www.JoannaSellsHomes.com

Selling **Buying** Refinancing

CALL ME! Hablo Espanol

Joanna Menjivar Realtor, e-PRÓ



# Papazian & Melkonian Attorneys at Law

4640 Lankershim Blvd., Suite 620 North Hollywood, CA 91602 Tel: (818) 509-0311

Litigation

Estate Planning

Real Estate


Personal Injury

Bankruptcy

Landlord / Tenant



**Business Law** Incorporation Construction Law Intellectual Property **Immigaration** Family Law



# GO CHATSWORTH BASEBALL GO JON! **AUNT IRENE & ELLEN**

## **VALLEY POST 582 - 20TH DISTRICT** Department of California - American Legion

Proud sponsor of a legion baseball team of young men from Chatsworth High School for the past, "The Home of Champions."

Charles Wise, Post Commander (818) 993-5876 David Menard, 1st Vice-Commander (818) 885-6614



#### Randy Jones

9601 Owensmouth Ave., Suite 19 · Chatsworth, California 91311 Ph. 818-700-8404 or 800-211-8384 • Fax 818-700-1409 E-mail sales@lgtinc.com • URL www.lgtinc.com



III4I TAMPA AVENUE NORTHRIDGE, CA 91326

#### Jeff LaCour

Real Estate Consultant

Direct: (818) 435-1161 Office: (818) 366-3300 (818) 435-1168 E-mail: jwlacour@aol.com www.jefflacour.com

Good Luck Chancellors!

**HOWARD D. GREENBERG** 

CERTIFIED RESIDENTIAL

Owner/Appraiser

TRI-VALLEY **APPRAISAL SERVICES** 

Tel: (818) 887-9636 Fax: (818) 887-4105

5050 Topanga Canyon Blvd. WOODLAND HILLS, CA 91364 howard@trivalleyappraisal.com



Jose Gomez

Insurance Specialist

**AUTO · HOME · LIFE · COMMERCIAL** 

13616 1/2 Van Nuys Blvd, Pacoima, CA 91331 Office (818)899-6404 Fax (818)899-3491 DOI Lic # 0785047 Se Habla Español

Law Offices of **IEFFREY S. WEISS** 



### **JEFFREY S. WEISS**

Attorney at Law Criminal & Personal Injury Law

(818) 509-0311 Tel. (818) 509-0402 Fax 4640 Lankershim Blvd., Suite 600 North Hollywood, CA 91602



Expert Barbering Children Welcome


Owner Michael Delgado

# Chatsworth Dance Centre

9713 Lurline Avenue

Chatsworth, CA 91311

(818) 709-4460




WAYNE REDMOND

Attorney at Law

(818) 346-2464

SUITE 235 6355 TOPANGA CANYON BOULEVARD WOODLAND HILLS, CALIFORNIA 91367



CLASS OF '78
IS PROUD TO SUPPORT YOUTH SPORTS

**GO CHATSWORTH!** 

WWW.LOSTOROS.COM





FOOTBALL HOCKEY RUGBY

SPORTS APPAREL - TEAM OUTFITTER - CUSTOM T-SHIRTS EMBROIDERY - SILKSCREENING

#### ROLLIN O. ENGELSEN

11807 SANTA MONICA BLVD. Los Angeles, CA 90025 (310) 477-7700 (310) 477-0199 FAX INFO@OFFSIDESPORTS.COM

19555 VENTURA BLVD. TARZANA, CA 91356 (818) 708-2330 (818) 708-0013 FAX ROLLIN@PLANETOFFSIDE.COM

www.offsidesports.com

#### Dennis DeYoung

CERTIFIED FINANCIAL PLANNER<sup>TM</sup>



9401 Reseda Blvd., Suite 100 Northridge, CA 91324-2980 Tel: (818) 280-0280 Toll: (888) 867-7755

Fax: (818) 280-0794

E-Mail: ddevoung@mail.bkst.com

CDI# 0739977 MEMBER BSE, NASD, NFA, AND SIPC CFP®



#### Orthodontics for Children & Adults

A pleasant experience to many great smiles

Dr. Alexander Yuen D.D.S., M.S.

20439 Sherman Way, Winnetka, CA 91306 (818)-883-3922

5400 Balboa Blvd, Suite 308, Encino, CA 91316 (818)788-8840

Consultation by Appointment

# The Dugout Club

- **Tamar Milstein**
- **Aaron Milstein**
- Jemima Lugibihc
- **Abby Teano**
- **David Whetstone Sr.**

# **Chatsworth High Baseball** sponsored in "Living Navy and Orange Color" by



#### TECHNICOLOR®

HOME ENTERTAINMENT SERVICES

Mary Meusborn, MBA **Director of Finance North America Distribution** 



Owner: SUSAN

(818) 366-0849

11100 Reseda Blvd. Northridge, CA 91326

ALL MAJOR TIRE BRANDS BELLTECH • IBACH SUSPENSION FABTECH • REVTECH LIFT KITS **CUSTOM WHEELS** 

**BRAKES • SUSPENSION 4 WHEEL ALIGNMENT** SHOCKS • STRUTS

#### **Tires for Less** CHATSWORTH TIRE

21803 Devonshire St. Chatsworth, CA 91311-2906 (818) 341-8631 • Fax (818) 341-8130

Hours Mon.-Fri. 7:30-6 Sat. 7:30-4

- Hank Heeber
- Bob Carrillo
   Ron Hanks Adam Davey
- Robert Santisteban Ronald Davila

- · Victor Ocampo · Gil Felix
- · Ned Sahinpasic · Whit Winik

OFFICE HOURS: M-F 9:30-12:00, 2:00-8:00 SAT. 9:00-12:00, 1:30-5:00 PHONE: (818) 341-3040 FAX: (818) 341-0789

CALL FOR DR.'S AVAILABILITY



COZYCROFT PET HOSPITAL DR. STEVE HAERTHER

20601 PLUMMER ST.

CHATSWORTH, CA 91311



Phone: (818) 886-2526 Fax: (818) 886-2880 19563 Parthenia Street Northridge, California 91324


# FAST

20865 Lassen St. (Corner of De Soto) Chatsworth, CA 91311

#### **Tacos Al Carbon**

AUTHENTIC MEXICAN GRILL Dine In Or Take Out

(818) 700-9492-91



# **Key Information Systems, Inc.**

22120 Clarendon St. Woodland Hills, CA 91367

(818) 216-8197

ALL MAJOR TIRE BRANDS **BELLTECH • IBACH SUSPENSION** FABTECH • REVTECH LIFT KITS **CUSTOM WHEELS** 

**BRAKES • SUSPENSION** 4 WHEEL ALIGNMENT SHOCKS • STRUTS

#### **Tires for Less CHATSWORTH TIRE**

21803 Devonshire St. Chatsworth, CA 91311-2906 (818) 341-8631 • Fax (818) 341-8130

Hours Mon.-Fri. 7:30-6 Sat. 7:30-4

- Hank Heeber
- Bob Carrillo
- Adam Davey Victor Ocampo
- Gil Felix Carlo Mata
- Randy Miller
- Ronald Davila
- Robert Gutierez





# #21 - JON - #21 HIT, RUN, SCORE **Aunt Winnifer** Angeline

Professional Nail Care And **Expert Facial Treatments** For Ladies/Gentlemen

21411 Devonshire St. Chatsworth, CA 91311

(818) 773-8930

Mon. - Fri. 9 AM - 7 PM Sat: 9 AM - 6 PM Or By Appointment

(818) 571-5058



#### **Paragon Printing**

Digital Copy and Printing Center

Glen Lee

6738 Balboa Blvd. Lake Balboa, CA 91406

(818) 785-5656 Fax: (818) 785-0551 glen@paragonprt.com **OPEN TO THE PUBLIC** 

# MICHAEL'S FURNITURE WAREHOUSE

michaelsfurniture.net

(818) 904-9414 Fax (818) 909-7637 7700 Woodman Ave. Van Nuys, CA 91402

### **Andrew**


# Have a Great Season Babalo!

Ivan, David, and John

### Easton Electric

Supports Chatsworth Baseball

8561 Desoto Ave., #140 Chatsworth, CA (818) 727-9923



#### THOMAS COTTRELL

## You are the Greatest!!!

Love, Your Cousins, Nikki & Ethan



Darlene

19358 RINALDI AT TAMPA NORTHRIDGE, CA 91326 BY APPOINTMENT (818) 363-4960


LAW OFFICES OF DENNIS J. HERSHEWE

A PROFESSIONAL

DENNIS J. HERSHEWE ATTORNEY AT LAW

21835 NORDHOFF STREET CHATSWORTH, CALIFORNIA 91311

S.F. VALLEY (818) 700-8430





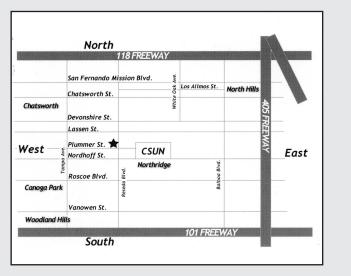
CHATSWORTH/ PORTER RANCH 20519 Devonshire St. (818)349-9222 (@ Mason)





#### Arleen Azar - Mehr, D.D.S., M.S. **Orthodontics & Dentofacial Orthopedics**





#### SUSAN SPIZER MTCM L.Ac.

Diplomate, National Board of Acupuncture Orthopedics

Acupuncture Nutrition Herbs CranioSacral Therapy **Frequency Specific Microcurrent** Women's Healthcare




suespizer1@mac.com

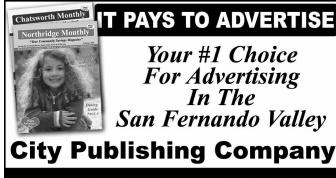
Tel: 818.884-2760 Fax: 818.884.7371

Healing Hands Chiropractic Center 22033 Clarendon St. Suite #103 Woodland Hills, Ca. 91367









Ph. (818) 701-1900 Fax (818) 772-9920

# Autorotic Detail (Mobile)

Matt J. Sharer

5236 Kester Ave., #6 Sherman Oaks, 91411 (818) 269-2559



(818) 993-6328 x224

## Supports Chatsworth Baseball **GO CHANCELLORS**

#### THE BASEBALL CARD CO.

17537 Chatsworth St. Granada Hills, CA 91344

(818) 366-1584 Fax (818) 366-1473

e-mail: bbcardco@aol.com

"The Valley's best bid board" PSA authorized dealer

Open 7 days Mon-Fri 11-6 Sat 10-6 Sun 11-5

#### SAN FERNANDO VALLEY **HEART INS.**

#### KEN VANDENBERG

(818) 885-5257 Ofc. (818) 970-1880 Cell

21021 Devonshire St., Chatsworth

# The Dugout Club

- **Manny Flores**
- Soft Touch Chiropractic
- White Rain Plumbing
- John Schwindler

# **EXECUTIVE AERO INTERIORS**



16644 Roscoe, Unit 42 Van Nuys, CA 91406

Tel/Fax: (818) 780-2353 Cell: (818) 439-8574





Dolores (Dee) E. Lopez

9048 Balboa Blvd., Northridge, CA 91325 (818) 892-7271



www.traderjoes.com

(818) 341-3010

TRADER JOE'S

DON MOLESWORTH CAPTAIN

10330 MASON AVE. CHATSWORTH, CA 91311



Rita's Diamond

**RICHARD BALJIAN** 

19729 Rinaldi Street Northridge, CA 91326 Tel: (818) 832-4696 Fax: (818) 832-4619

#### SUPPORT CHATSWORTH BASEBALL

Place your ad here

Please try and support those who support **Chatsworth Baseball** 

Complete Termite & Pest Control Family Owned Since 1921

www.west-ext.com

(800) WEST-EXT

(800) 937-8398

(818) 989-1100

(323) 873-6729

(818) 997-6976 Fax



**Troy** Have a GREAT YEAR Love, Dad, Mom, & Travis



9810 Owensmouth Ave. Chatsworth, CA 91311

Ph.: (818) 709-4790 FAX: (818) 709-2743

#### **KEVIN HARTT**

Yag and CO2 Laser Engraving Computer controlled Engraving Hot Stamping Pad Printing Sand Blast Etching

Specializing in the imprinting, engraving and etching of promotional and premium

Ken Vanderburg Stan Vanderburg



#### **VANDERBURG INSURANCE**

21021 Devonshire St. Chatsworth, CA 91311 CELL (818) 970-1880

1-800-BASS-BOAT

1-800-227-7262

# Good Luck

Jorge Chairez

From Your English Class




20% OFF! any one item expires 4/15/06

10360 Mason St. Chatsworth, CA Tel: (818) 718-9850 www.kahootsanimalsupplies.com



**Andy Padilla** 



Fluke Fluker





**Daniel Croymans** 



**Jade Molina** 



**Tom Wong** 

360 Sports / Performance

### Wishing

#### **CHATSWORTH BASEBALL**

much success in 2006

**CONGRATULATIONS KASEY!!** 

We're so proud of you.

Keep the winning tradition alive.

Tony, Danielle, Samantha, Kiyomi and Tiffany